

Power management guide



Contents

4 Introduction

6 Applications

- 6 Energy generation and distribution
- 12 Industrial power and tools
- 15 Electro-mobility
- 24 Power supplies
- 45 Medical power supply
- 46 LED lighting and controls
- 54 Wearable devices power management
- 55 Major home appliances

57 Software tools

57 eDesignSuite


58 Products

- 58 Gallium nitride (GaN) Power ICs
- 60 AC-DC conversion ICs
- 66 Battery management ICs
- 68 DC-DC switching conversion ICs
- 76 Diodes and rectifiers
- 78 eFuses and hot-swap ICs
- 80 Galvanic isolated Sigma-Delta ADC
- 82 IGBTs
- 84 Intelligent power module SLLIMM
- 86 Intelligent power switches
- 88 LED drivers
- 93 Linear voltage regulators
- 94 Metering ICs
- 95 Photovoltaic ICs
- 96 Power MOSFETs
- 101 Power over ethernet ICs
- 102 Protection devices
- 104 STDRIVE and STGAP gate drivers
- 106 Thyristors
- 108 USB Type-C[®] and power delivery controllers

72 Digital power controllers and microcontrollers

100 Power module – ACEPACK packages options

Introduction



More than 30 years of technology innovation in power management directly resulting in value creation for our customers, from products to system solutions

When designing a power management system or subsystem, regardless of whether it is an energy generation or distribution system, a power supply or an LED driving circuit, an industrial SMPS or an electric vehicle power application, it must provide high efficiency and low standby power, as well as high power density, reliability, and safety, while respecting specific cost constraints.

The key enablers for any such system are discrete and integrated power semiconductors, which play a crucial role in every step along the energy supply chain and, when applied in conjunction with advanced control technologies, can drive continuous improvement in energy savings for homeowners and communities, and ultimately for the entire planet.

The technological innovation, which persists at the core of ST strategy for more than 30 years, is the reason why ST today can offer an extensive range of cuttingedge products for power and energy management. ST portfolio includes higher-efficiency power technologies such as:

controllers

Analog ICs

drivers

DC-DC converters

- Silicon carbide power discretes
- PowerGaN transistors
- GaN power ICs
- HV and LV power MOSFET and IGBTs
- Customized power modules
- Diodes and thyristors
- · Protection devices and filters

ST provides a selection of new GaN power, devices which represent a major step forward in power electronics by providing high-frequency operation with increased efficiency and higher power density than traditional solutions.

Moreover, ST also offers a variety of wireless and wired connectivity ICs and high-performance sensors to complement the latest smart power electronics applications with additional sensor-driven features and monitoring functions.

Additionally, we provide a comprehensive range of reference designs and hardware and software evaluation and development tools, including the eDesignSuite tool that helps engineers design and optimize their high-efficiency power solutions.

AC-DC converters and

• Linear voltage regulators

 Battery management ICs STM32 microcontrollers • MOSFET and IGBT gate





Applications

ENERGY GENERATION AND DISTRIBUTION

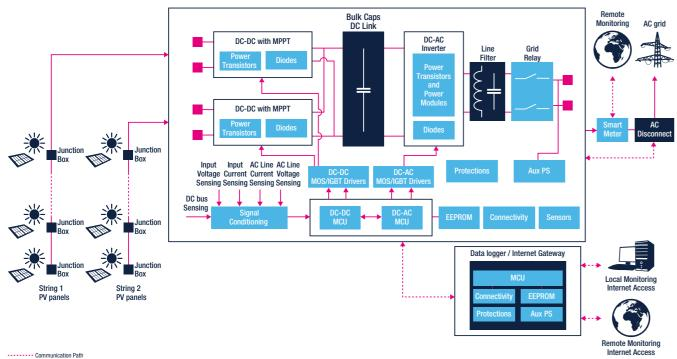
Solar centralized generation - solar inverters (string and central)

String and central inverters are the most common power conversion systems used for grid-connected solar applications. They comprise a DC-DC conversion stage to adapt voltage levels and implement the maximum power point tracking (MPPT) function to maximize energy transfer from the panel, and a DC-AC conversion stage to correctly shape current and voltage waveforms transferred to the AC grid. The inverter has an antiislanding function that guarantees safety in case of AC disconnection. With power ranging from a few kilowatts for string and multi-string inverters to tens or hundreds of kilowatts for central inverter solutions, the trend is to use topologies with very high input voltages (up to 1500 V).

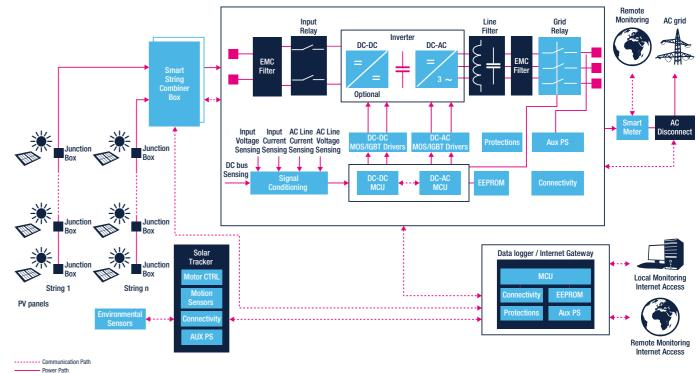


We offer a broad range of silicon-carbide (SiC) power MOSFETs - with the industry's highest operating junction temperature of 200 °C - and trench-gate field-stop IGBTs, which are also integrated in our high-efficiency ACEPACK power modules. Together with galvanically-isolated gate drivers and high-performance STM32 microcontrollers, our solutions enable engineers to design high-efficiency string and central inverters. In addition, we have a range of wireless and wired connectivity solutions.

Typical block diagram for string inverter



Typical block diagram for central inverter



ST product offering for string and central solar inverter

	Power MOSFFET	s	IGBTs		Power modules		Diodes and discretes
Inverter power stage DC-DC and DC-AC	600 V MDmesh DM9 ST*60N*DM9 500 V-650 V MDmesh DM6 ST*60DM6, ST*65DM6 500 V-650 V MDmesh DM2 ST*60DM2, ST*65DM2 600 V- 650 V MDmesh M9, ST*60N*M9, ST*65N*M9 650 V MDmesh M5 ST*65M5 1200 V MDmesh K5 ST*N120K5 650 V - 1200 V - 1700 V SiC MOSFETs SCT*65G3AG, SCT*N65G2, SCT*120G3AG, SCT*N120G2, SCT*N170		600 V V series STG*V60DF 650 V HB series STG*H65DFB 650 V HB2 series STG*H65DFB2 1200 V H series STG*H120DF2 1200 V M series STG*M120DF3		ACEPACK Power modules A1P50S65M2 A1P25S12M3 A1P35S12M3 A2P75S12M3 A2F12M12W2-F1 A1F25M12W2-F1 A2U12M12W2-F2 Thyristors SCRs Thyristors SCRs for grid re TN6050HP-12WY, TM8050H		600 V Ultrafast STTH*06 STTH*R06 1200 V Ultrafast STTH*12 100 V power Schottky STPS*100 SiC diodes STPSC*065 STPSC*065 STPSC*H12 TVS for power MOSFET and IGBT protection SMA4F, SMA6F, SMB15F series
	MCUs	MOSFET and IG	GBT gate drivers		Protections		Connectivity
Inverter driving and control stage	HV HB gate dSTM32F334Isolated gate dSTM32G4Multiple LS gateSTM32H7LDSTM32F3L78xx, LD1117, LISTM32F4STM32F7		rivers L649* rivers STGAP* drivers PM8834 0 039200, ST730/2 ESD		TVS for power rail surge protection AJ, SM6T, SM15T, SMC30J, SMC50J series and high speed port series Ethernet and USB protection	Blu	Zigbee, Thread STM32WB Bluetooth Low Energy eNRG, STM32WB, STM32WBA5 Power Line transceivers ST8500, ST7580 RS-422 and RS-485
	MCUs	EEP	ROM		Protections		ST3485*, STR485*
Data logger/internet Gateway	STM32F0 STM32G0 STM32F1 STM32F3	Standard se	rial EEPROM) and high Speed Port series Ethernet and USB protection		Isolated interfaces for wired connectivity STISO62x
	Motor CTRL	Motio	on sensors		Environmental sensor	s	Connectivity
Solar tracker	3-phase field oriented control (FOC)	IIS3DHHC, Magneto eCompas	elerometer IIS2DH, IIS2ICLX meter-IIS2MDC ss-ISM303DAC 330DLC, ISM330DH	СХ	Pressure - LPS22HH Temperature - STTS22H		Bluetooth Low Energy BlueNRG, STM32WB, STM32WBA5
Note: * is used as a wildcard o	character for related part number						

Power Path

Solar distributed generation - microinverter

In residential photovoltaic systems, microinverters are often used as an alternative to string inverters to perform DC to AC power conversion at the panel level, helping maximize energy yield and mitigate problems related to partial shading, dirt, or single panel failures. A microinverter consists of a DC-DC converter implementing maximum power point tracking MPPT, and a DC-AC inverter to shape current and voltage for injection into the AC grid. Data (including voltage, current, and power generated) from all the microinverters in the installation are collected by a concentrator and dispatched to a local or remote monitoring and control access point.

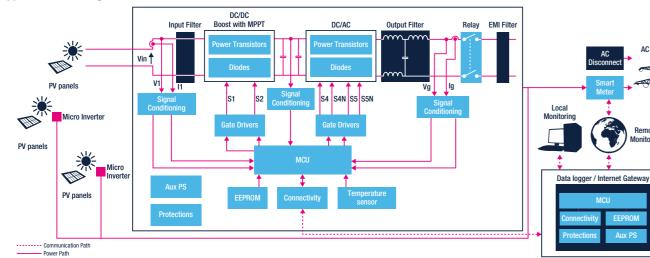
Our solution includes MDmesh and STripFET power MOSFETs, high-voltage, galvanically isolated gate drivers, high-voltage silicon carbide (SiC) diodes, together with high-performance STM32 microcontrollers featuring dedicated peripherals to help implement complex power conversion control algorithms. A range of wireless and wired connectivity solutions including multi-standard power line modems complete the solution.

ST product offering for microinverter

	Power MOSFFETs	Diodes	Protectio	ns	Signal conditioning
Microinverter power stage	60 V-100 V STripFET F7 ST*N6F7, ST*N8F7, ST*N101 600 V MDmesh DM9 ST*60N*1 600 V-650 V MDmesh DM6 ST*60DM6, ST*65DM6 600 V-650 V MDmesh DM2 ST*60DM2, ST*65DM2 600 V- 650 V MDmesh M9 ST*60N*M9, ST*65N*M9 600 V MDmesh M6 ST*60M6 650 V MDmesh M5 ST*66M5 800 V MDmesh K6 ST*80*K 800 V - 900 V MDmesh K5 ST*80K5, ST*90K5 650 V SiC M0SFETs SCT*65G3AG, SCT*N6562	0M9 6 600 V Ultrafast STTH*R06 2 1200 V Ultrafast STTH*S12 100 V power Schottky STPS*100 SiC diodes STPSC*065 STPSC*H12 100 V Trench Schottky 6	Thyristors SCRs and tria	protection 15T series and triacs acs for grid relay 00B, T1635H-8G,	Precision Op Amps (<50 MHz) TSZ*, TSV7*, TSB*, TSX*, TSU*, TSV* Current sensing TSC*
	MCUs	MOSFET and IGBT gate drivers	Sensors		EEPROM
Microinverter	STM32F334 STM32G4 STM32H7	HV HB gate drivers L638*, L639*, L649* Isolated gate drivers STGAP*	Pressure - LPS22HH temperature - STTS22H	Standa	ard serial EEPROM
Driving and control stage	STM32F3	Multiple LS gate drivers	Protections		Connectivity
control staye	STM32F4 STM32F7	PM8834 Single LS gate drivers PM88*1	TVS for power rail surge protection SMAJ, SM6T, SM15T, SMC30J, SMC50J series	Bluet	igbee, Thread STM32WB ¹ tooth Low Energy
	MCUs	EEPROM	Protections	· · ·	TM32WB, STM32WBA5
Data Logger/ Internet Gateway	STM32F0 STM32G0	Standard serial EEPROM	ESD and high Speed Port (HSP) series for Dataline ESD and EOS protection	es for Dataline ESD and EOS RS-422, ST3485*	

Note: * is used as a wildcard character for related part number 1: for data Logger/Internet Gateway only

Typical block diagram



Solar distributed generation - power optimizer

In architectures based on the use of power optimizers, the maximum power point tracking (MPPT) function is performed at the level of photovoltaic panels, individually operating each one at its optimal I-V point which ensures maximum power generation. This results in an improved energy yield of the overall solar system compared to traditional string or central inverter based architectures.

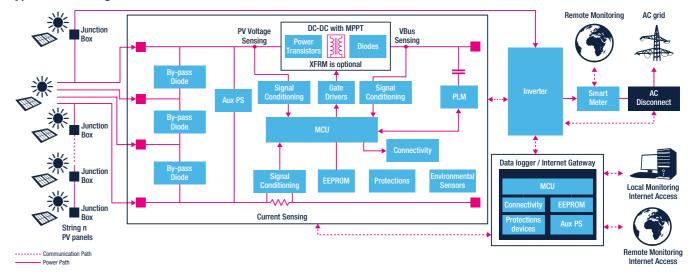
Power optimizers can help minimize system design constraints as well as improve reliability and safety by helping ensure compliance with the latest NEC 2017 regulations that require rapid shut-down in the event of grid disconnection, while reducing maintenance costs.

We provide high-performance STM32 microcontrollers and high-efficiency STripFET F7 LV power MOSFETs, diodes, SiC MOSFETs and trench gate field-stop IGBTs, galvanically-isolated gate drivers, and power line communication solutions to help achieve superior efficiency and reliability for power optimizer based architectures.

ST product offering for power optimizer

	MCUs	Power MOSFETs	Gate drivers	By pass diodes	Diodes	Protections	Signal conditioning
Power optimizer	STM32F334 STM32F0 STM32G0 STM32F3 STM32G4	60 V to 100 V STripFET F7 ST*N6F7 ST*N8F7 ST*N10F7	HV HB gate drivers L649* Isolated gate drivers	30 V to 45 V Power Schottky STPS*30 STPS*45 45 V FERD FERD*45	100 V to 200 V Power Schottky STPS*100 STPS*200 100 V FERD FERD*100 100 V Trench Schottky STPST*100	TVS for power MOSFET and IGBT protection SMAJ, SM6T, SM15T, SMC30J, SMC50J series	Precision Op Amps (<50 MHz) TSZ*, TSV7*, TSB*, TSX*, TSU*, TSV* Current sensing TSC* Connectivity
Inverter	MCUs STM32F334 STM32G4 STM32H7 STM32F3 STM32F4 STM32F7	Power MOSFETs 650 V - 1200 V SiC MOSFETs SCT*65G3AG SCT*N65G2 SCT*120G3AG SCT*N120G2 SCT*N120	STGAP* Multiple LS gate drivers PM8834 Single LS gate drivers PM88*1	IGBTs 600 V V series STG*V60DF 650 V HB series STG*H65DFB 650 V HB2 series STG*H65DFB2 1200 V H series STG*H120DF2 1200 V M series STG*M120DF3	Diodes 600 V Ultrafast STTH*06 STTH*R06 SiC diodes STPSC*065 STPSC*H12	TVS for power rail surge protection SMAJ, SM6T, SM15T, SMC30J, SMC50J series ESD protection for I/O interfaces	Zigbee, Thread STM32WB1 Bluetooth Low Energy, BlueNRG STM32WB, STM32WBA5 Power Line transceivers ST8500, ST7580 Isolated interfaces for wired connectivity STISO62x
	MCUs	EEPROM				Protections	
Data Logger/ Internet Gateway	STM32F0 STM32G0	Standard serial EEPROM				ESD and high Speed Port series for Dataline ESD and EOS protection	

Typical block diagram



8

Energy distribution - home and commercial battery storage systems

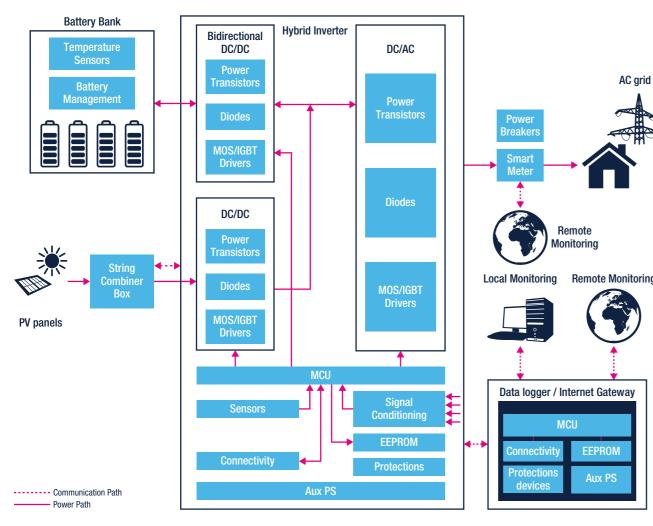
The adoption of energy storage devices, whose reserve capacity can be used for balancing purposes, peak-load shaving, or to shift loads, is increasingly widespread in energy distribution networks.

Two use cases are particularly important: in residential or commercial buildings to help reduce consumer electricity bills by reducing energy consumption from the grid during peak hours, and to help avoid problems with stability and voltage drop associated with the fastcharging requirements of an increasing number of electric vehicles (EV).

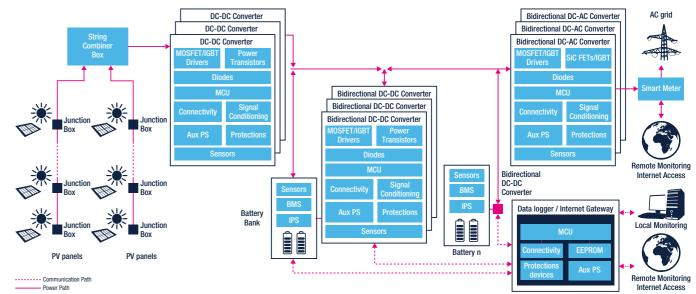
By interacting with the grid, batteries, and potentially solar panels, power converters at the heart of these systems must operate with high-efficiency and superior reliability over time.

We provide a range of power discretes, including silicon carbide (SiC) and silicon power transistors, ACEPACK power modules, silicon carbide and silicon diodes, isolated gate drivers and high-performance STM32 microcontrollers, as well as energy metering ICs for highefficiency commercial battery storage systems.

Typical block diagram - home battery storage system



Typical block diagram - commercial battery storage system



ST product offering for home and commercial battery storage systems

	Power MOSFETs	IGBTs	Power modules	MOSFET and IGBT gate drivers	Diodes and discretes	
DC-DC converter and bidirectional DC-DC converter	40 V-100 V STripFET F7 ¹ ST*N4F7, ST*N6F7, ST*N8F7, ST*N10F7 600 V MDmesh DM9 ST*60N*DM9		ACEPACK Power modules A1P50S65M2 A1P25S12M3 A1P35S12M3	HV HB gate drivers	600 V Ultrafast	
S1 600 DM9 600 V-650 V MDmesh DM6 ST*60DM6, ST*65DM6 600 V-650 V MDmesh DM2 ST*60DM2, ST*65DM2 600 V-650 V MDmesh M9 ST*60N*M9, ST*65N*M9 600 V-650 V MDmesh M6 ST*60M6, ST*65M6 ST*60M6, ST*65M6 600 V-650 V MDmesh M6		600 V V series STG*V60DF 650 V HB series STG*H65DFB 650 V HB2 series	A1F35312M3 A2P75S12M3 A2F12M12W2-F1 A1F25M12W2-F1 A2U12M12W2F1 Thyristors SCRs	L649* Isolated gate drivers STGAP* Multiple LS gate drivers PM8834 Single LS gate drivers PM88*1	STTH*06 STTH*R06 800 V to 1200 V Ultrafast STTH*08 STTH*10 STTH*12 SiC diodes STPSC*065	
Power stage	ST*60M2, ST*65M2 800 V MDmesh K6	STG*H65DFB2 650 V M series STG*M65DF2	Thyristors SCRs for		STPSC*065 STPSC*H12 TVS for power MOSFET and IGBT protection and for	
Ū	ST*80*K6		power breakers	LDO	power rail surge protection	
	800 V to 1200 V MDmesh K5 ST*80K5, ST*9*K5 ST*105K5, ST*120K5	1200 V H series STG*H120DF2 1200 V M series	TS110-8 X0115	LD1117xx, ST730/2, L78xx	SMA4F, SMA6F, SMB15F series	
	650 V to 1700 V SiC MOSFETs	STG*M120DF3		DC-DC converters		
	SCT*65G3AG, SCT*N65G2, SCT*120G3AG, SCT*N120G2, SCT*N120, SCT*N170	010		L6983, L6982, L6981		
	MCUs	Signal conditioning	EEPROM	Sensors	Connectivity	
	STM32F334	Precision Op Amps	Standard serial EEPROM Protections	Pressure - LPS22HH temperature - STTS22H	Power Line transceivers	
	STM32G4	(<50 MHz)		BMS	ST8500, ST7580	
System Control stage	STM32H7 STM32F3	TSZ*, TSV7*, TSB*, TSX*, TSU*, TSV*	TVS for power rail surge	L9961, L9963E, L9963T	RS-485 and RS-232 STR485*, ST3232*	
	STM32F4	Current sensing TSC*	protection SMAJ, SM6T,	IPS	Isolated interfaces for wir	
	STM32F7	150*	SM15T, and ESD series	IPS2050H, IPS2050H-32, IPS1025H, IPS1025H-32, IPS4260L	connectivity STIS062x	
	MCUs	Protections	EEPROM	Connecti	vity	
Data Logger/ Internet Gateway	s ST8500, ST7580 , STM32WB, STM32WBA5 TR485*, ST3232* ers ² S2-LP, SPIRIT1 <i>A</i> CU ² STM32WL STM32WB connectivity STIS062x					

INDUSTRIAL POWER AND TOOLS

Uninterruptable power supplies (UPS)

Uninterruptable power supplies (UPS) ensure continuity of supply by converting the DC voltage from a battery or battery bank to an AC voltage with the requested amplitude and frequency in case of power outages.

Depending on application requirements, an UPS can be built with a simple off-line configuration or with a double conversion online method for high-end, medium, or high-power UPSs. This also improves the quality of the

ST product offering for uninterruptable power supplies (UPS)

power supplied to sensitive loads, including computers, servers, smart industry machines, instrumentation, and telecommunication equipment. We offer high-performance discrete devices, including high- and low-voltage power MOSFETs, IGBTs, thyristors, and silicon carbide (SiC) diodes and power MOSFET as well as galvanically-isolated and high-voltage gate drivers, PFC controllers, and high-performance STM32 microcontrollers to enable

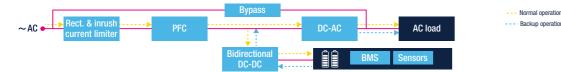
Normal operation

high-efficiency, high-reliability UPS designs.

SCRs and TRIACs Diod SCRs and TRIAC Standard SCR High Temp. SCR TYN6*. TYN8*. TYN10*. TYN12* TN*015H-6. TN*050H-8. TN*050H-12W. Rect. and inrush Bridge rectifier diodes High Temp. SCR TN1605H-8x **Bypass** STBR*08. STBR*12 TN5050H-12WY current limiter High Temp. triacs Standard and Snubberless Triacs T1635T T2550-12, TPDV* MCUs and digital **Power MOSFETs** Diodes Op-amp V/I sensing Protections controlle 600 V- 650 V MDmesh M9 Precision Op Amps (<50 MHz) 600 V Ultrafast ST*60N*M9, ST*65N*M9 TSZ*, TSV7*, TSB*, TSX*, TSU*, TSV* 600 V V series for CCM MCUs 600 V MDmesh M6 ST*60M6 STG*V60F FET and IGBT gate drivers STTH*R06 STM32F0, STM32G0, 600 V-650 V MDmesh M2 LS gate drivers 650 V HB series STTH*T06 STM32F301. PM8834, PM88*1 ST*60M2, ST*65M2 STG*HP65FB STM32F334 200 V Ultrafast PFC HV HB gate drivers for GaNs 650 V MDmesh M5 ST*65M5 650 V HB2 series STM32G4 STTH*12 STDRIVEG600* 650 V - 1200 V SiC MOSFETs STG*HP65FB2 Digital controllers HV HB gate drivers SCT*65G3AG, SCT*N65G2, SiC diodes 1200 V H series 1649* STNRG388A SCT*120G3AG. SCT*N120G2 STPSC*065 STG*H120F2 SCT*N120 STPSC*H12 Isolated gate drivers TVS for power MOSFET 650 V Power GaN SGT*65AL STGAP* protection MCUs Power MOSFETs Power modules Diodes OSEET and IGBT gate drive SMAJ. SM6T. SM15T 600 V Ultrafast series STTH*06 HV HB gate drivers A2F12M12W2-F1 STTH*R06 1649* A1F25M12W2-F1 60 V-100 V STripFET F7 800 V to 1200 V Isolated gate drivers A2U12M12W2F1 ST*N6F7, ST*N8F7, ST*N10F7 Ultrafast STGAP^{*} Bidirectiona A1P50S65M2 STTH*08 600 V-650 V MDmesh DM9 DC-DC HV HB gate drivers STTH*10 ST*60N*DM9, ST*65N*DM9 A1P25S12M3 1649* STTH*12 600 V-650 V MDmesh DM6 A1P35S12M3 Isolated gate drivers ST*60DM6, ST*65DM6 SiC diodes A2P75S12M3 STGAP^{*} STPSC*065 600 V-650 V MDmesh DM2 STM32F334 STPSC*H12 ST*60DM2, ST*65DM2 STM32G4 BMS ost requlati 600 V- 650 VMDmesh M9 STM32F4 ST*60N*M9, ST*65N*M9 600 V V series DC-DC STM32F7 STG*V60DF converters 600 V MDmesh M6 ST*60M6 STM32H7 650 V HB series L698*, L7983, 600 V-650 V MDmesh M2 STG*H65DFB L7985, L7986, ST*60M2, ST*65M2 L9961, L9963E, L9963T 650 V HB2 series L7987* 650 V-1200 V SiC MOSFETs DC-AC STG*H65DFB2 Low dropout SCT*65G3AG, SCT*N65G2, **Battery management** 650 V M series stage (LDO) linear SCT*120G3AG, SCT*N120G2 STG*M65DF2 regulators 650 V Power GaN SGT*65AL 1200 V H series LDF. LDFM. STG*H120DF2 LDK220, Temperature - STTS22H LDK320. 1200 V M series Humidity - HTS221 STG*M120DF LDK715. LDL212

Note: * is used as a wildcard character for related part number

Typical block diagram for online UPS with double conversion stage



Industrial battery chargers

Industrial battery charger solutions target at highly efficient charging operation, enhanced battery lifetime and protection of Li-ion batteries used in different applications such as cordless power tools, garden tools, AGV and service robots, light electric vehicle (LEV) including e-bike, e-scooter, e-rickshaw, e-microcars, e-golf-cart, and e-forklift.

Specifically for cordless power tools, bidirectional power converters are more and more required to replace with one single power supply the two converters, one typically used to generate the AC voltage and one to recharge the battery pack. The use of a single converter will reduce the space required for the power electronics and will make this space available to increase the number of cells in the battery pack. In this way the UPS operating time will be extended.

ST takes into account the different needs of this wide range of use cases, which can features sophisticated or cost-optimized BOM, for hobby or professional use, by offering scalable solutions thanks to its wide portfolio of power discrete and modules, digital and analog controllers, combined with gate drivers and analog.

Typical configuration for Single-Phase architecture for Low/Medium power welding

~ AC	Charger	solutions
	AC/DC Charger L498*	Wireless Charging* STWBC2-HP
	L6699, L6599 STM32G4, SRK200*, SGT*65AL, SCT**65G3AG ST*60N*M9/DM9 ST*60N*M6/DM6 ST*65N*M2/DM2 L649* STGAP* STDRIVEG600	USB-C/PD * STM32G0, STM32G4, TCPP02-M18 L3751 ESDA25P35-1U1M ESDA24P140-1U3M ESDL20-1BF4 ESDA25W

* For more detailed information, please refer to the application section

Main application boards and reference designs



STDES-2KW5CH48V 2.5 kW - 48 V battery charger reference design for industrial light electric vehicles (LEVs)



STEVAL-DPSTPFC1 3.6 kW PFC Totem-Pole with digital inrush current limiter



STEVAL-WBC2TX70 Qi-compatible wireless power transmitter for 70 W applications

* 1 available in 01 2024

Battery Management BMS L9961, L9963E, 1 9963T ecure Identification STSAFE Wireless Charging' STWLC98 STLWLC99







STEVAL-DPSLLCK1 3 kW Full Bridge LLC resonant digital power supply



STEVAL-WLC99RX¹ Qi-compatible wireless power receiver for 70 W applications

Industrial welding

Arc welding is an assembling process that joins metal parts by causing their fusion through high-current flowing through the electrode and the base material. The current, either DC or AC, is generated by a specifically designed high-frequency inverter switched mode power supply (SMPS), usually based on half-bridge, full-bridge, and two-transistor forward topologies.

ST product offering for industrial welding

MCUs and digital **IGBTs and power MOSFET/IGBT** gate drivers Power MOSFETs **Diodes and protections** controllers 600 V- 650 V MDmesh M9 Single LS gate drivers ST*60N*M9, ST*65N*M9 PM88*1. TD35* 600 V V series 600 V Ultrafast MCUs 600 V MDmesh M6 ST*60M6 STG*V60F STTH*W06, STTH*R06, STTH*T06 Multiple LS gate drivers STM32F0 600 V-650 V MDmesh M2 PM8834 650 V HB series STM32G0 1200 V Ultrafast ST*60M2, ST*65M2, ST*60M2-EP STM32F301 STG*HP65FB STTH*S12 Isolated gate drivers PFC 650 V MDmesh M5 STM32F334 STGAP* 650 V HB2 series SiC diodes ST*65M5 STM32G4 STG*HP65FB2 STPSC*065, STPSC*H12 HV HB gate drivers 650 V-1200 V SiC MOSFETs Digital controllers L649* 1200 V H series TVS for power rail surge protection SCT*65G3AG, SCT*N65G2, STNRG388A HV HB gate drivers for GaNs STG*H120F2 SM*T, SMC30J, SMC50J series SCT*120G3AG, SCT*N120G2 **ŠTDRIVEG600*** 650 V Power GaN SGT*65AL 650 V MDmesh M9 ST*65N*M9 600 V Ultrafast DC-DC STTH*R06, STTH*06 TTF 600 V MDmesh M6 ST*60M6 (low/medium 1000-1200 V Ultrafast 600 V-650 V MDmesh M2 power) STTH*10, STTH*12 ST*60M2, ST*65M2, ST*60M2-EP 600 V V series 800 V to 1200 V MDmesh K5 STG*V60DF ST*80K5, ST*9*K5, ST*105K5. 650 V HB series ST*120K5 STG*H65DFB 600 V-650 V MDmesh DM9 650 V HB2 series ST*60N*DM9, ST*65N*DM9 STG*H65DFB2 600 V-650 V MDmesh DM6 1200 V H series DC-DC Isolated gate drivers ST*60DM6, ST*65DM6 PS-FB STG*H120DF2 TVS for power rail surge protection STM32F334 STGAP* 600 V-650 V MDmesh DM2 SM*T, SMC30J, SMC50J series (medium/high STM32G4 ACEPACK HV HB gate drivers ST*60DM2. ST*65DM2 power) L649* Power modules STM32F301 950 V to 1050 V MDmesh DK5 customized HV HB gate drivers for GaNs ST*95DK5, ST*105DK5 STM32F1 modules STDRIVEG600* STM32F3 650 V-1200 V SiC MOSFETs SCT*65G3AG, SCT*N65G2, SCT*120G3AG, SCT*N120G2 650 V Power GaN SGT*65AL 600 V-650 V MDmesh M6 ST*60M6, ST*65M6 600 V V series 200 V to 400 V Ultrafast STG*V60DF STTH*W02, STTH*W03, STTH*W04 600 V-650 V MDmesh M2 650 V HB series ST*60M2, ST*65M2, ST*60M2-EP Power Schottky high temperature Secondary inverter STG*H65DFB STTH*10, STTH*12 600 V MDmesh DM6 ST*60DM6 650 V HB2 series TVS for power rail surge protection SM*T, SMC30J, SMC50J series STG*H65DFB2 600 V-650 V MDmesh DM2 ST*60DM2, ST*65DM2

The main requirements in an SMPS for welding are high

lighter and more compact designs.

higher efficiency.

efficiency and reliability, as well as power density to enable

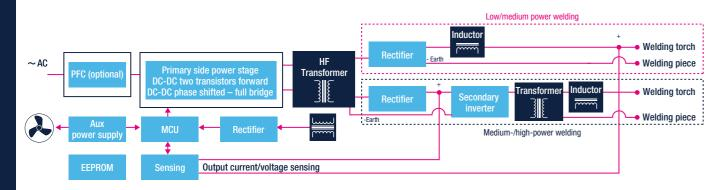
We have a range of power MOSFETs and diodes - both Si

and SiC based for higher efficiency - and IGBTs as well as

galvanically isolated gate drivers and high-performance 32-

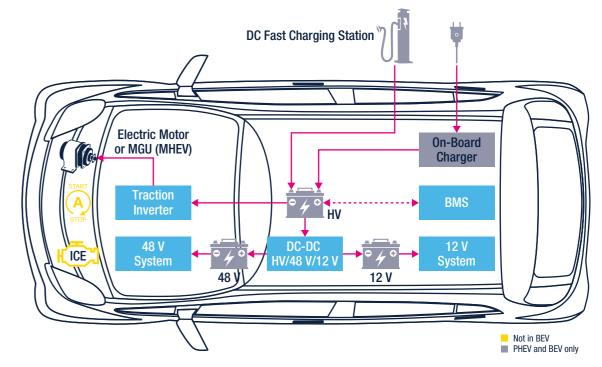
bit STM32 microcontrollers to enable compact designs with

Note: * is used as a wildcard character for related part number



ELECTRO-MOBILITY

Key applications



Solutions

ST key products and solutions for electro-mobility applications include:





FIND OUT MORE

www.st.com/electro-mobility

Battery management system (BMS) Charging station DC-DC converter Small electric vehicles Electric traction (Main inverter) Mild hybrid 48 V systems



On board charger (OBC) Acoustic vehicle alerting system (AVAS) HV battery disconnect and fire-off system Vehicle control unit (VCU)

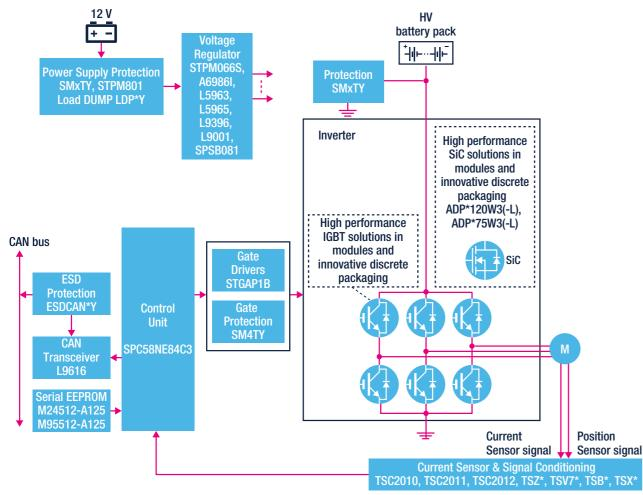
Main traction inverter

The traction inverter converts energy from the vehicle battery to drive the electrical engine. This key component has a direct impact on vehicle road performance, driving range, and reliability, which also depends on inverter weight and size.

Subject to all the possible stress found in a road vehicle from heat and vibrations, these converters must be able to handle high power and current along with the associated electro magnetic compatibility (EMC) challenges, as well as provide fail-safe operation to ensure reliability and safety for the driver and passengers.

To help developers increase inverter power efficiency and reduce size and weight, ST has a wide portfolio of discrete semiconductors, including AEC-Q101 gualified silicon and silicon carbide (SiC) MOSFETs and diodes, as well as IGBTs. These are complemented by AEC-Q100 gualified galvanically isolated IGBT and MOSFET gate drivers and SPC5 32-bit automotive microcontrollers for implementing scalable, costeffective, and energy-efficient solutions. Furthermore, ST offers a compact and highpower-density solutions with the 750 V and 1200 V ACEPACK DRIVE power modules based on SiC Gen3 technology.

Typical block diagram - main inverter



Note: * is used as a wildcard character for related part number



FIND OUT MORE

www.st.com/main-inverter-electric-traction

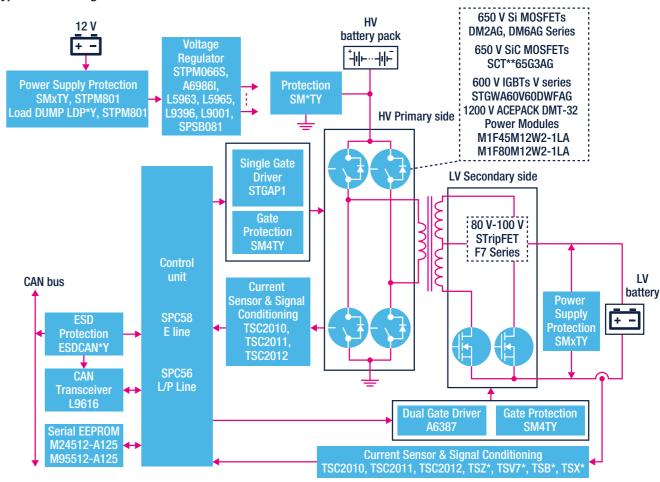


Bidirectional DC-DC converter

Electric vehicles (EV) use two different power systems, a high-voltage battery (200 to 800 Vpc) for traction and a low-voltage (12/48 V) one for supplying all the electric appliances in the vehicle. Traditionally, the low-voltage battery was charged from the alternator, but in today's vehicles, it gets its power from the high-voltage battery pack. However, in specific electric car architectures, this low-voltage battery should be ready to help recharge the high-voltage battery pack in order to provide energy for cranking the car. This means that the DC-DC converter must be bidirectional, and very efficient and highly reliable.

ST has a wide offer of discrete semiconductors including AEC-Q101 gualified silicon and silicon carbide (SiC) MOSFETs and diodes, as well as IGBTs. These are complemented by AEC-Q100 gualified galvanically isolated IGBT and MOSFET gate drivers and SPC5 32-bit automotive microcontrollers to enable scalable, cost-effective, and energy-efficient solutions. ST product portfolio has been enlarged with power module family AQG-324 compliant, by including ACEPACK DMT-32, ACEPACK 1 and ACEPACK 2 with SiC power switches

Typical block diagram - bidirectional DC-DC converter



Note: * is used as a wildcard character for related part number



FIND OUT MORE

www.st.com/bidirectional-dc/dc-converter



48 V start-stop system

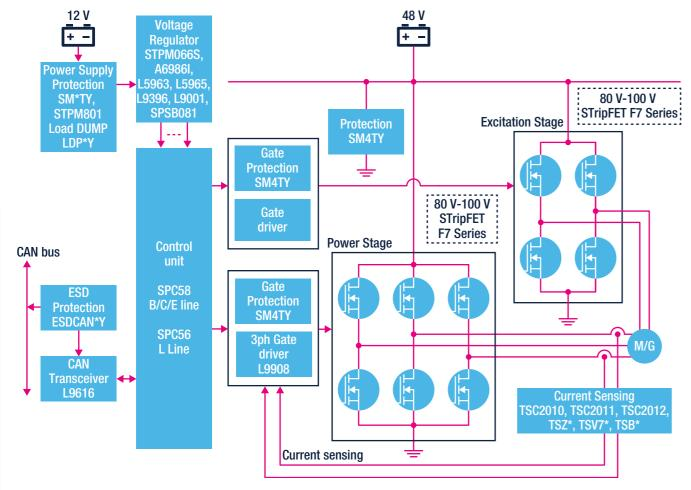
A start-stop system aims at reducing the amount of engine idle time by shutting down and restarting the internal combustion engine automatically when the vehicle stops. It therefore contributes to improving fuel economy and reducing CO2 emissions. This is especially useful in urban environments where vehicles can spend significant amounts of time in traffic.

Start-stop operations require power electronics that can handle high current during cranking and ensure reliability during start-stop cycles, operating on/off at high temperatures.

ST solutions include silicon power MOSFETs, protections, gate drivers, and microcontrollers in accordance with AEC-Q100 and AEC-Q101 standards.



Typical block diagram - start-stop system



Note: * is used as a wildcard character for related part number



FIND OUT MORE

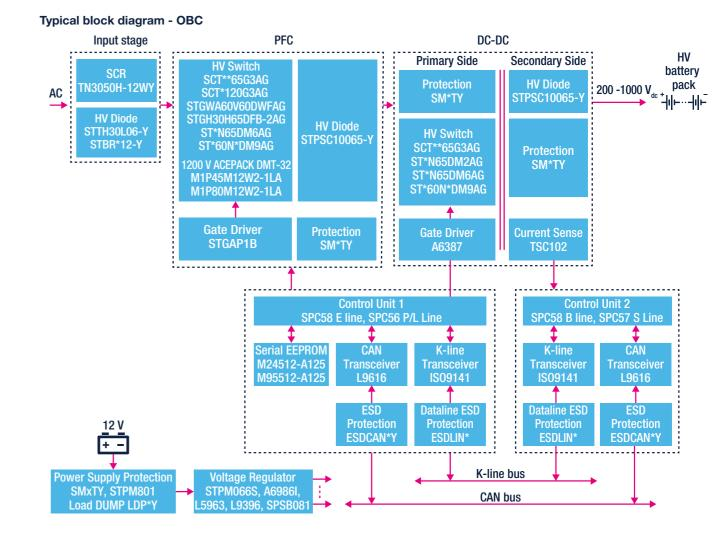
www.st.com/48v-start-stop-system

On-Board charger (OBC)

At the heart of any electric (EV) or plug-in hybrid (HEV) vehicle lies the high-voltage (200 to 800 Vdc) battery and its associated charging system. The on-board charger (OBC) provides the means to recharge the battery from the AC mains either at home or from outlets of private or public charging stations.

From a 3.6 kW single-phase to a 22 kW three-phase high-power converter, today's OBCs must have the highest possible efficiency and reliability to ensure rapid charging times, as well as meet the limited space and weight requirements.

ST has a wide offer of discrete semiconductors, including AEC-Q101 qualified silicon and silicon-carbide (SiC) MOSFETs and diodes, as well as IGBTs. These are complemented by AEC-Q100 qualified galvanically isolated IGBT and MOSFET gate drivers and SPC5 32-bit automotive microcontrollers for implementing these challenging converters. ST product portfolio has been enlarged with power module family AQG-324 compliant, by including ACEPACK DMT-32 with SiC power switches



Note: * is used as a wildcard character for related part number



FIND OUT MORE

www.st.com/on-board-charger



Battery management

Automotive battery management system (BMS) must be able to meet critical features such as voltage, temperature and current monitoring, battery state of charge (SoC), and cell balancing of lithium-ion (Li-ion) batteries.

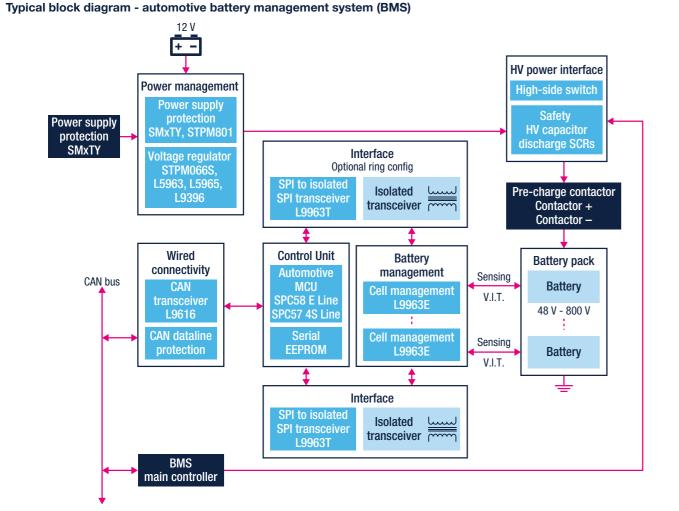
Indeed, the main functions of a battery management system for electric vehicles are:

- Battery protection in order to prevent operations outside its safe operating area
- Battery monitoring by estimating the

battery pack state of charge (SoC) and state of health (SoH) during charging and discharging

- **Battery optimization** thanks to cell balancing that improves the battery life and capacity, thus optimizing the driving range for hybrid (HEV), plug-in (PHEV) and full electric vehicles (BEV)
- Battery thermal management to drive resistive loads to maintain optimal temperature of battery pack in any environmental condition and so optimize efficiency and lifetime

A discharge circuit is present using an HV power MOSFET (MDmesh K5 AG) working in linear mode to discharge the battery in case of malfunctioning or accident. Battery thermal management is improved by using IGBT 1200 V MS series (GWA40MS120DF4AG) ST25R NFC Reader and ST25D NFC dynamic tags will help fulfill government requirements in certain countries to track batteries for light electric vehicles (like EV motorbikes) and exchange data between the battery and the vehicle.



Main application boards



AEK-POW-BMS63EN Battery management system module



n AEK-COM-ISOSPI1 SPI to isolated SPI dongle for BMS



FIND OUT MORE

https://www.st.com/en/ applications/electro-mobility/ automotive-batterymanagement-system-bms.html



DC Fast charging Station

The number of full electric vehicles (EVs) is rapidly growing and, as a result, the charging infrastructure is also expanding, including DC fast charging stations, which have the attractive capability of providing the vehicle with a 100 km driving range in just 10-12 minutes.

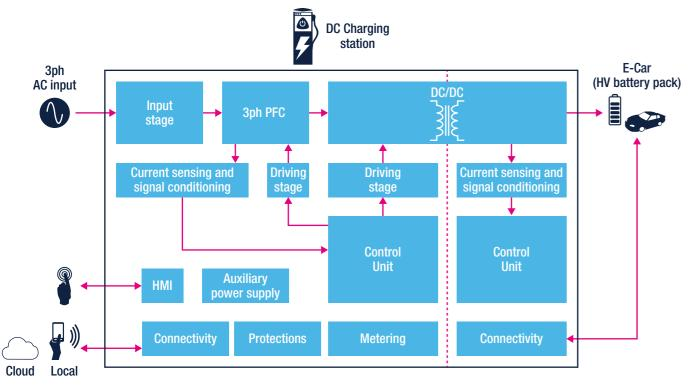
While architectures based on renewable sources and battery storage technologies to take charging stations off-grid are emerging, mainstream solutions are fed from the grid, and a converter, in the range of 150 kW or more, has a 3-phase input power factor correction (PFC) stage and an isolated DC-DC converter, DC charging stations also provide secure connectivity and authentication with the vehicle.

We can provide a range of power discretes including silicon carbide (SiC) and silicon power MOSFETs and diodes, isolated gate drivers, as well as high-performance STM32 microcontrollers to help develop high-efficiency, high-power density DC charging stations.

ST25R NFC readers will help compliance with rules in certain countries to accept credit cards following the EMVCo standard or accept closed-loop payment and even track charging in private environments.

We also provide eDesignSuite - Digital power workbench SW design tool.

Typical block diagram - DC fast charging station



Main application boards and reference designs



STDES-PFCBIDIR 15 kW, three-phase, threelevel active front-end (AFE) bidirectional converter



STDES-DABBIDIR 25 kW dual active Bridge (DAB) bidirectional power converter for EV charging and BESS



STDES-VRECTFD 15 kW, three-level, three-phase Vienna rectifier with digital control for power factor correction



STDES-30KWVRECT 30 kW Vienna PFC rectifier reference design with digital control

ST product offering for DC Fast charging Station

			Input	3ph	DC	-DC		itrol its	Driving	Current sensing and signal	Aux			Conne	ctivit
			stage	PFC	1^ side	2^ side	1^ side		stage	conditioning	SMPS	HIVII	Metering	1^ side	2^ sid
	SiC series - 650 V			•		•									
	SiC series - 1200 V			•		•									
	Ultrafast RQ series - 600 V			•	•	•									
Rectifiers	Ultrafast R series - 600 V			•	•						•				
	STBR series - 800 V/12	200 V	•	•											
	Schottky series - 40/45	5/60/100 V									•				
	TN series - 1200 V		•												
	TYN series - 1200 V		•												
Thyristors	TM8050H series - 800	V	•												
	TN3050H, TN*050HP s		•												
TVS protections	SM4TY, SM6TY, SM15T			•	•	•					•				
-	ESDAxxY series, EMIF0			-	-	-					-	•			
	SiC series - 650 V/120			•	•							•			
	M5 series - 650 V	~ •	<u> </u>	•	-	<u> </u>									<u> </u>
	M6 series - 600 V			•	•										
	DM6 series - 600 V/65	nv		-	•										
Power MOSFETs	DM2 series - 600 V/65				•										
	K5 series - 1200 V	U V		•	•						•				
	M9 series - 600 V/650	V		•	•						-				<u> </u>
	DM9 series - 600 V/650			•	•										
	H series - 1200 V	0 V		•	•										
				•	•										
IGBTs ACEPACK power	HB series - 650 V			•	•										
	HB2 series - 650 V														
	V series - 600 V	10141014/0 50		•	•										
modules	A2F12M12W2-F1, A2U A1F25M12W2-F1	1210112002-F2,		•	•										
moudico	STM32F334, STM32G4	STM32F3		•	•		•								
MCUs (32bit)	STM32F0, STM32F1, S					•		•							
	L6491	1110200						-	•						
Gate drivers	STGAP2*								•						
Iso Sigma-Delta ADC										•					
Current sense	TSC102, TSC2010, TSC	2011 7502012								-					
amplifiers	TSZ*, TSV7*, TSB*, TSX			•						•					
HV converters	VIPer*7, VIPer*6, VIPer2										•				
Offline controllers	L6566BH, STCH03										•				
Voltage regulators	STPM066S, L5965, L93 A798*, A698*, SPSB08										•				
	L798*, L698*										•				
CAN transceivers	L9616														•
CAN ESD protections									•				•		•
Power line	ST2100													•	•
transceivers	ST7540, ST7580, ST85	00												•	
	SoC and wireless	BlueNRG-* STM32WB5*												•	
Bluetooth	2	STM32WBA5													
Low energy Transceiver	module S	STM32WB5MMG STM32WB1MM												•	
	E	BlueNRG-M0, BlueNRG-M2												•	
NFC/RFID	Dynamic tags	//24SR, ST25DV- 2C												•	•
		ST25R												•	•
Metering ICs	STPM32, STPM33, STP STIS0621												•		
LED array drivers	LED1642, STP08, STP1 LED8102S, LED1202, S											•			

Note: * is used as a wildcard character for related part number

POWER SUPPLIES

Auxiliary SMPS

Appliances and equipment often require a switch-mode power supply (SMPS) that works separately from the main power supply to support auxiliary functions like standby operation. Power ratings can vary from a few watts to tens of watts for these auxiliary supplies, which can be either isolated or non-isolated. To ensure good performance, engineers must choose the power topology including fixed frequency or quasi-resonant flyback, that best meets the efficiency, size, safety, and cost requirements. ST offers a wide portfolio of highly-integrated high-voltage converters for applications up to 100 W, with an extremely low total standby consumption (down to less than 4 mW) and breakdown voltages as high as 1050 V. In addition to PWM switching controllers, power MOSFETs, and diodes, we offer an extensive set of evaluation tools, as well as eDesignSuite SW design tool to help engineers develop high-efficiency and compact auxiliary power supply solutions.

Isolated auxiliary SMPS

ST helps the designers of high-power-density and cost-effective isolated auxiliary power supplies with higher switching frequency solutions to minimize transformer and output capacitor size.

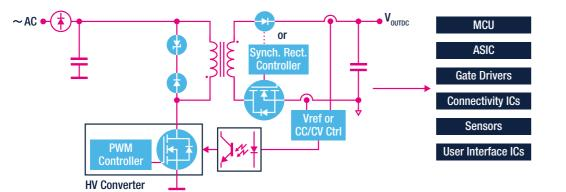
In the 20 to 100 W power range, the need to meet increasingly tight efficiency and standby requirements for auxiliary power supplies has pushed the use of quasi-resonant topologies in place of more mainstream fixed-frequency-based designs. The power stage is managed by a high-voltage converter.

ST recommended products for isolated auxiliary SMPS

		HV conve	erters	Offline controllers	HV Power MOSFETs	MOSFET protection	Voltage Ref CC/CV Ctrl	Output diodes	Synch Rect	LDO		
	PSR-CV			HVLED101, HVLED001*				Power MOSFET protection		Schottky,	SR controllers	Low
lsolated flyback	Regulation with optocoupler	VIPer*5 VIPer*7 VIPer*8 VIPerGaN50 VIPerGaN65 VIPerGaN100	VIPer0P VIPer*1 VIPer*6 VIPer122 VIPer222 ALTAIR*	STCH03 L6566B L6566BH L6565	800 V MDmesh K6 ST*80*K6 800 V to 1700 V MDmesh K5 ST*80K5, ST*9*K5, ST*105K5, ST*120K5, ST*150K5, ST*12N170K5 650 V SiC MOSFETs SCT*65G3AG, SCT*N65G2 650 V Power GaN SGT*65AL	SMAJ, SM6T, SM15T series Reverse blocking diodes 600 V Ultrafast STTH*06 800 V to 1200 V Ultrafast STTH*08 STTH*10 STTH*12	Voltage reference T*431 T*432 Voltage and current Ctrl TSM*, SEA05*	FERD STPS* FERD*45 FERD*50 FERD*60 FER*100 100 V Trench Schottky STPST*100	SRK1000*, SRK1001, SRK1004 LV Power MOSFETs 40 V-100 V STripFET F7 ST*N4F7, ST*N6F7, ST*N8F7, ST*N10F7	dropout (LDO) linear regulators LDF LDFM LDK220 LDK320 LDL212 ST730 ST732		

Note: * is used as a wildcard character for related part number

Typical configuration for isolated auxiliary power supply up to 100 W



Main application boards and reference designs



STEVAL-VP26K01F Three outputs, isolated SSR flyback converter with extended input voltage range for Smart meter and power Line communication



STEVAL-VP318L1F 15 V/1.2 A isolated SSR flyback converter



EVAL-STCH03-45W 45 W/12 V QR flyback with adaptive synchronous rectification



EVLVIPGAN50FL 15 V - 50 W QR SSR flyback with HV GaN converter and synchronous rectification

Non-Isolated auxiliary SMPS

In a number of applications, the reference of the secondary circuit is connected to the same reference as the primary; that is, the AC mains. In such cases, an off-line non-isolated auxiliary power supply can be used to provide a regulated DC voltage using an inductor or low-cost transformer, with simplified isolation, as an energy transfer element by modulating the power supply's duty-cycle.

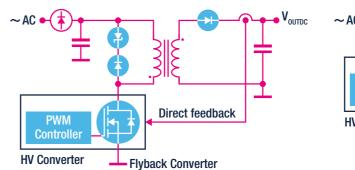
A buck (step-down) topology can be used to generate a positive output with respect to the common terminal and a buck-boost when the output voltage needs to be negative. A non-isolated flyback converter is the alternative when a higher output power is required.

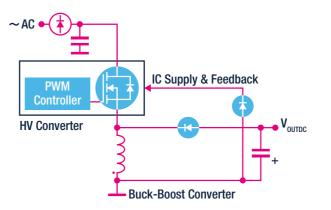
ST recommended products for Non-Isolated auxiliary SMPS



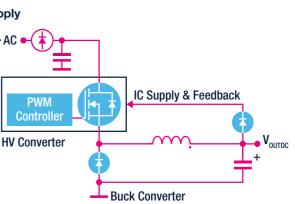
Note: * is used as a wildcard character for related part number

Typical configurations for Non-Isolated auxiliary power supply





blocking diodes	Output diodes	LDO
	600 V Ultrafast STTH*06 800 V to 1200 V Ultrafast STTH*08 STTH*10	Low dropout (LDO) linear regulators
Itrafast STTH*06 1200 V Ultrafast STTH*08 STTH*10 STTH*12	Schottky, FERD STPS* FERD*45, FERD*50, FERD*60, FER*100 100 V Trench Schottky STPST*100	LDF, LDFM, LDK220, LDK320, LDL212, ST730, ST732



Main application boards









STEVAL-VP12201B 15 V/200 mA buck converter

STEVAL-VP319X1B 5 V/600 mA buck converter

STEVAL-VP22201B 5 V/0.36 A buck converter

STEVAL-ISA196V1 5 V/1.2 A non-isolated flyback converte

Smart chargers and adapters

USB Type-C[®] PD adapters and quick chargers

The new slim and reversible USB Type-C connector with USB power delivery (PD) feature provides up to 240 W (48 V, 5 A) enabling a faster and more efficient charging solution.

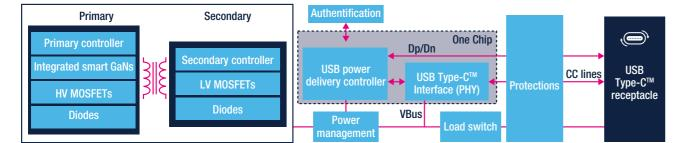
Designers of USB Type-C and power delivery compliant adapters and wall chargers can benefit from the ST-ONE digital controller, the MasterGaN series, from STM32 MCUs as well as a dedicated range of protection devices. Customers can also choose from the VIPerGaN series, which can provide up to 100 W power.

ST recommended products for USB Type-C power delivery smart chargers and adapters

	F	Power	stage primary s	ide		Fully			Power stage secon	dary side	
Primary Controller	Integra Smart G		HV MOSI	ET	Diodes	integrate controll		Secondary Controller	LV MOSFET	Dioc	les
PFC L656* Isolation stage VIPerGaN50 VIPerGaN65 VIPerGaN100 STCH03 L6599*,L6699	MASTER MASTER MASTER MasterGa MasterGa	GAN2 GAN3 GAN4 GAN5 AN1L	650 V Powe SGT*65, 600 V-650 V ML ST*60N*M9, ST 600 V MDme ST*60M 600- 650 V MD ST*N60M2, ST 650 V MDme ST*65N	AL Dmesh M9 *65N*M9 6 esh M6 I6 mesh M2 *N65M2 esh M5	00 V Ultrafast for TM STTH*L06, STTH*06	ST-ONE ST-ONEF ST-ONEN	E IP	SR analog controllers SRK1000, SRK1001, SRK1004 for flyback SRK2000A, SRK2001, SRK2001A for LLC	100 V STripFET F7 ST*N10F7	Output diode: Schottky FERD FERD*4 FERD*60, F Output diod Schottky FERD FERD*4 FERD*60, F	STPS [*] , 5, FERD*50, ERD*100 es for LLC STPS*, 5, FERD*50,
			-PD controllers					Protections			
Fully Fully integrated controller	grammable MCUs		tions e-C Controller/ interface	Standalone solutions	Type C Port protection Over voltage protection for USB-C and PD 3.0 controllers		Vrm	compact protection		multi lines for MCUs n channel (CC) nd use (SBU)	LDO/ DC-DC
	STM32F0			STUSB1600 STUSB1700 STUSB4500L			5 V	ESDA7P120-1U1N	1 ESDA ESD05		STPD01 L6983/2/1
ST-ONE	STM32F3	CIICR		STUSB4500 STUSB4700 STUSB4710 STUSB4761				ESDA13P70-1U1N	1 ESDL20 ESDA		LDK320 ST730/2
ST-ONEHP ST-ONEMP		STM32 with UCPD STM32G0, STM32G4, STM32L5		No need	TCPP01 TCPP02 TCPP03	-M18	15 V	ESDA15P50-101N	A ESDA	25W	Load switch
	All S		and STM	No need	TCPP01-M1		20 V	ESDA25P35-1U1N ESDA24P140-1U3	M ESDA	25W	
		(5 V d	only)	NO NECU	TCPP02-M18		20 V	ESDA25P35-1U1N ESDA24P140-1U3			STELPD01

Note: * is used as a wildcard character for related part number

Typical configuration



EVLONEMP

integrated GaN

Main application boards and reference designs



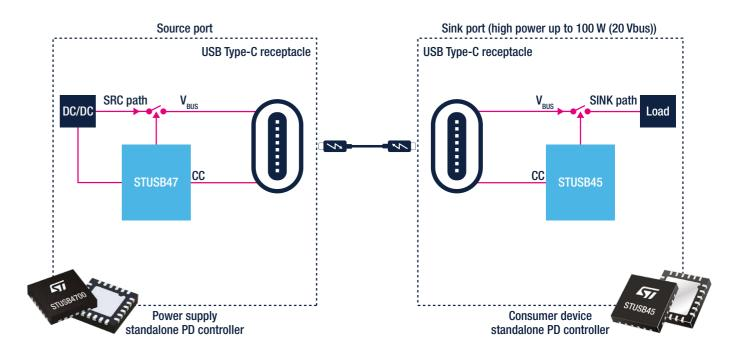
EVLONE65W 65 W USB Type-C power delivery reference design with integrated GaN



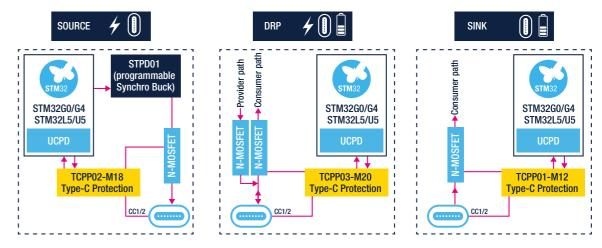
EVLONE140W 140 W USB-PD 3.1 EPR certified Very high density board- 65 W multi-port (USB Type-C and USB reference design with integrated Type-A) power delivery with controller and GaN



EVLVIPGAN50PD/65PD/100PD 45 W/ 65 W/100 W USB PD 3.0 adapter with GaN HV converter



Block diagrams with certified source, Sink, and DRP with STM32 having UCPD controller



Main application boards and reference designs







STEVAL-ISC004V1 STUSB4710A USB power delivery evaluation board (with on-board DC-DC)



X-NUCLEO-SRC1M1 USB Type-C power delivery source expansion board based on . TCPP02-M18



USB Type-C power delivery dual port adapter



X-NUCLEO-SNK1M1 USB Type-C[™] power delivery SINK expansion board based on TCPP01-M12



STEVAL-2STPD01





EVAL-SCS001/2V1 SINK USB-PD reference design (EVAL-SCS001V1: migration from DC barrel) (EVAL-SCS002V1: migration from USB micro-B)



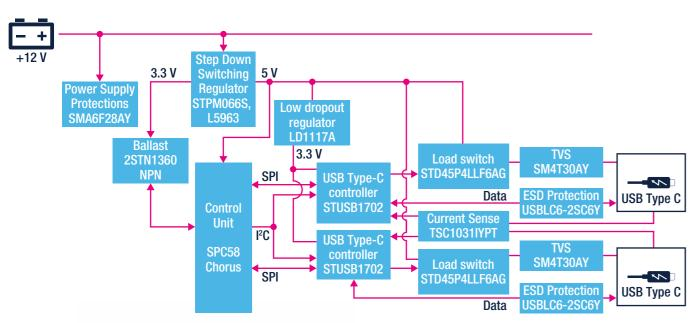
X-NUCLEO-DRP1M1 USB Type-C power delivery dual role power expansion board based on TCPP03-M20

Automotive-grade USB Type-C and power delivery solution


The USB Type-C and USB power delivery specifications allow smarter connectivity with fewer cables, less connectors and universal chargers.

The Type-C connector supports all the features of previous standards, and ports can be configured to only supply power in a provider role, only sink power in a consumer role, or be able to switch between both in a dual role. Both data and power roles can be independently and dynamically swapped using the USB power delivery protocol. Most of the automotive applications require support for the provider role only. When a USB device is connected, the provider and the device (consumer) negotiate a contract for the power objects through configuration channels.

Typical block diagram for automotive grade USB power delivery



Complete USB power delivery version 3.0 including software stack available in AutoDevKit



Digitally controlled dual-channel DC-DC suitable for USB power delivery 3.0

KEY FEATURES

- Dual independent channel up to 3 A each
- Compatible with both 12 V and 24 V input
- Combined channels for up to 100 W
- Digitally selectable fixed output voltages: 3.3 - 5 - 9 - 15 - 20 V
- PPS-V: PWM programmable output voltages with 20 mV steps
- PPS-I: PWM programmable output current with 50 mA steps

Adapters for tablets, notebook, and all-in-one (AIO) computers

Power AC-DC adapters for notebooks, tablets, and AIO need to be small, thin, lightweight, and provide excellent EMI performance, as well as ultra-low, highly efficient standby power, regardless of the load conditions. A typical high-efficiency design includes a flyback or an active clamp flyback stage with synchronous rectification, and for higher power, a power factor corrector (PFC) working in transition mode (TM) followed by a flyback, forward, or half-bridge LLC resonant stage with synchronous rectification.

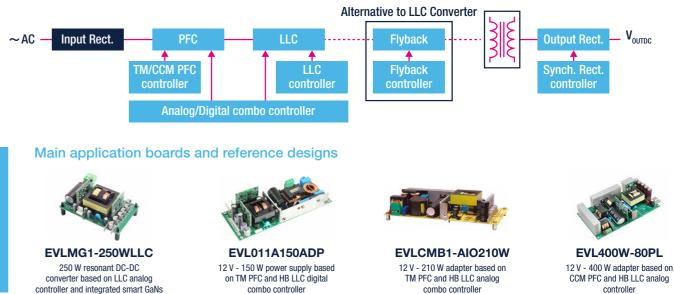
ST has recently introduced GaN power ICs and offers a broad range of high-voltage MDmesh and low-voltage STripFET power MOSFETs, as well as standard and field-effect rectifiers (FERD). Our offering also includes a range of PFC, PWM primary controllers, synchronous rectification controllers, and single-chip analog and digital combo controllers.

ST recommended products for tablets, notebo

	Controllers	Power MOSFETs	Diodes	
PFC Block	TM analog controllers L6562A*, L6563*, L6564* CCM analog controllers L4985, L4986, L4981*, L4984D	650 V Power GaN SGT*65AL 600 V-650 V MDmesh M9 ST*60N*M9, ST*65N*M9 600 V MDmesh M6 ST*60M6 600 V-650 V MDmesh M2 ST*60M2, ST*65M2, ST*60M2-EP 650 V MDmesh M5 ST*65M5	600 V Ultrafast for TM STTH*L06, STTH*06, STTH15AC06* 600 V Ultrafast for CCM STTH*R06, STTH*T06	
	Converters and controllers	GaN power ICs	Diodes and protections	Voltage reference, CC/CV Ctrl
Isolation stage	Fully integrated Controller for active clamp flyback (ACF) ST-ONE, ST-ONEHP HV converters for flyback SSR: VIPer5, WPer*7, VIPer122, VIPer222, VIPer*6, ALTAIR* Flyback controllers STCH03, L6566A, L6566B, L6565 PFC and LLC combo controllers STCMB1, STNRG011, STNRG011A LLC analog controllers L6599*, L6699 SR analog controllers SRK1000, SRK1001, SRK1004 for flyback SRK2000A, SRK2001A, SRK2001A for LLC	High voltage GaN converters VIPerGaN50, VIPerGaN65, VIPerGaN100 Integrated Smart GaNs 600 V MASTERGAN* Power MOSFETS 650 V Power GaN SGT*65AL 600 V MDmesh DM9 ST*60N*DM9 600 V MDmesh DM6 ST*60DM6 600 V-650 V MDmesh DM6 ST*60M0, ST*65DM2 600 V MDmesh M6 ST*60M0, 600 V-650 V MDmesh M6 ST*60M0, ST*60M2, ST*65M2, ST*60M2-EP 800 V MDmesh K6 ST*80*K6 800 V to 950 V MDmesh K6 ST*80K5, ST*9*K5 40 V-100 V STripFET F7 ST*N4F7, ST*N6F7, ST*N8F7, ST*N10F7	100 V Trench Schottky STPST*100 Output diodes for flyback Schottky, FERD, STPS*, FERD*45, FERD*50, FERD*60, FERD*100 Clamping diodes for flyback 600 V to 1000 V Ultrafast STTH*06, STTH*08, STTH*10 Output diodes for LLC Schottky, FERD STPS* FERD*45, FERD*50, FERD*60, FERD*100 MOSFET protection for flyback SM6T, SM15T series	Voltage reference T*431, T*432 Voltage and current Ctrl TSM*, SEA05* Dost regulation DC-DC converters L6983/2/1, ST1PS03/2/1, ST1S40 Low dropout (LD0) linear regulators ST715 LDK320 ST715 ST730 ST732

Note: * is used as a wildcard character for related part number

Typical block diagram with PFC front-end





Note: EU CoC ver. 5 Tier 2 and EuP lot 6 Tier 2 compliance ensured

ok and		adapters
--------	--	----------

Wireless charging

In a wireless battery charging system, power is transferred by electromagnetic induction (inductive power transfer) between a transmitting pad (TX) and a battery-powered device (RX) such as a smartphone, smartwatch, or sports gear.

The power transmitter unit controls the current in the transmitting coil to transfer the correct amount of power as required by the receiver unit, which continuously provides this information to the transmitter by modulating the transmitter carrier frequency through controlled resistive or capacitive load insertion. Generating the correct amount of power guarantees the highest level of end-to-end energy efficiency and helps limit the device's operating temperature.

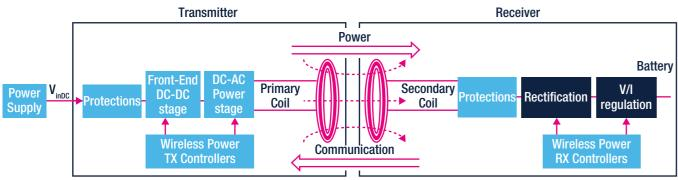
ST has a wide range of wireless charger IC solutions, including transmitters and receivers providing low standby

ST recommended products for wireless charging

		Wireless charging ICs	Battery charger ICs	MCUs	Power MOSFETs	Protections	Diodes	NFC reader
٦	Transmitter	STWBC86 STWBC2-HP		STM32G0 STM32F334 STM32G4	60 V STripFET F7 STL20N6F7	TVS SMAJ, SM6T, SM15T series USB Port Protection TCPP01-M12	STPS*L30 STPS*45/60/100 FERD*45/60/100	ST25R3911B ST25R3912
F	Receiver	STWLC38 STWLC98 STWLC99	STBC02			ESDALC14V2-1U2	BAT30F4, BAR46	ST25R3916B ST25R3917B

Note: * is used as a wildcard character for related part number

Typical block diagram



Main application boards and reference designs

2.5W Solutions



STDES-WBC86WTX Qi-compatible wireless power transmitter for 2.5 W applications



STDES-WLC38TWS Qi-compatible wireless power receiver for 2.5 W applications

1 available in 04 2023

2. available in 01 2024

STDES-WLC38WA

Qi-compatible wireless power

receiver for 2.5 W applications

5 W -15 W solutions

STEVAL-WBC86TX

Qi-compatible wireless power

transmitter for BPP 5 W applications

STEVAL-WLC38RX

Qi-compatible wireless power

receiver for BPP 5W, EPP 15 W

applications

50 W solutions

Qi-compatible wireless power

STEVAL-WLC98RX

Qi-compatible wireless power

receiver for 50 W applications

power, accurate foreign object detection (FOD) and reverse

charging features. In order to prevent unwanted damage to

any NFC cards that might be close to the wireless charging

source during operation, it is recommended to add an NFC

NFC card or tag (ST Reader ICs can detect Type A, B, F, or

ST also offers evaluation and development tools and

reference designs to help develop high-efficiency and

both baseline power profile (BPP) and extended power

profile (EPP). Moreover, easy to evaluation tools enables

customization with ST Super Charge protocol for personal

compact wireless chargers that are Qi compliant for

electronics, industrial and medical applications.

stop transmitting power.

V NFC cards), and therefore instruct the operating system to

Reader. The NFC Reader is able to detect the presence of the



-

STEVAL-WBC2TX50 STEVAL-WBC2TX70 Qi-compatible wireless power transmitter for 50 W applications transmitter for 70 W applications



70 W Solutions

STEVAL-WLC99RX Qi-compatible wireless power receiver for 70 W applications

Desktop PC power supply

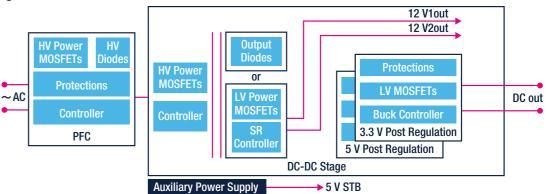
The requirements for the standard ATX PC power market are small form factor with better performance. An intelligent control scheme that enables adaption to load variation to minimize power consumption, together with optimized power semiconductors, are key to meeting market demands. Smart analog and digital controllers such as the STCMB1 and the STNRG011, GaN power ICs such as the MASTERGAN series and the GaN drivers, high-voltage MDmesh power MOSFETs, low-voltage STripFET power MOSFETs, and SiC diodes (STPSC*) help designers develop the best PC power supply solutions to improve efficiency. ST DC-DC converters guarantee high power density for the post-regulation.

ST recommended products for desktop PC's power supply

	Controllers	Power MOSFETs	Diodes and discretes	Op-amp V/I sensing
PFC Block	TM analog controllers L6562A*, L6563*, L6564* CCM analog controllers L4985, L4986, L4981*, L4984D MCUs and digital controllers STM32F0, STM32C0, STM32F301, STM32F334, STM32G4, STNRG388A	600 V- 650 V MDmesh M9 ST*60N*M9, ST*65N*M9 600 V MDmesh M6 ST*60M6, 600 V-650 V MDmesh M2 ST*60M2, ST*65M2, ST*60M2-EP 650 V MDmesh M5 ST*65M5	600 V Ultrafast for TM STTH*L06, STTH*06, STTH15AC06* 600 V Ultrafast for CCM STTH*R06, STTH*T06 SiC diodes STPSC*065 TVS for power rail surge protection SMAJ40CA-TR	Precision Op Amps (<50 MHz) TSZ*, TSV7*, TSB*, TSX*, TSU*, TSV* MOSFET and IGBT gate drivers Multiple LS gate drivers PM8834 Single LS gate drivers PM88*1
	Controllers	Power MOSFETs	Diodes	eFuses
	PFC and LLC Combo controllers STCMB1, STNRG011, STNRG011A	650 V Power GaN SGT*65AL 600 V-650 V MDmesh DM9 ST*60N*DM9, ST*65N*DM9 600 V-650 V MDmesh DM6	Output diodes Schottky, FERD STPS*, FERD*45, FERD*50, FERD*60, FERD*100	STEF01 STEF05-STEF05S STEF12-STEF12S STEF12H60M
	LLC analog controllers	ST*60DM6, ST*65DM6	Protections	MOSFET and IGBT gate drivers
	L6599*, L6699 Asymmetrical HB controllers	600 V-650 V MDmesh DM2 ST*60DM2, ST*65DM2	TVS for power MOSFET and power rail surge protection SMAJ, SM6T, SM15T series	
Isolation DC-DC stage	L6591	600 V- 650 V MDmesh M9 ST*60N*M9, ST*65N*M9	LDO	Integrated smart GaNs 600 V MASTERGAN*
DO-DO Staye	MCUs and digital controllers STM32F0, STM32G0, STM32F301, STM32F334, STM32G4,	600 V MDmesh M6 ST*60M6 600 V-650 V MDmesh M2		HV HB gate drivers for GaNs STDRIVEG600
	STNRG388A	ST*60M2, ST*65M2, ST*60M2-EP	Low dropout (LDO) linear regulators	HV HB gate drivers
	SR analog controllers	650 V Power GaN SGT*65AL	LDF, LDFM, LDK320, LDL212,	L649*
	SRK2000A, SRK2001, SRK2001A for LLC 40 V-100 V StripFET F7 ST*N4F7, ST*N6F7,		LD39200, LD1117, LD56100	Isolated gate drivers STGAP*
		ST*N8F7, ST*N10F7		SR multiple LS gate drivers
	Controllers	Power MOSFETs	Voltage reference	PM8834
Post regulation	L6726A, PM6680	STL90N3LLH6	T*431, T*432, TS33*	

Note: * is used as a wildcard character for related part number

Typical configuration



Main application boards and reference designs





EVL4986-350W Low-THD 350 W CCM-PFC

12 V - 150 W nower supply based on TM PFC and HB LLC digital combo controller



30



Low-THD 350 W CCM-PFC pre-regulator



EVL400W-80PL 12 V - 400 W adapter based on CCM PFC and HB LLC analog controller


Server and telecom power

AC-DC PSU and DC-DC power distribution

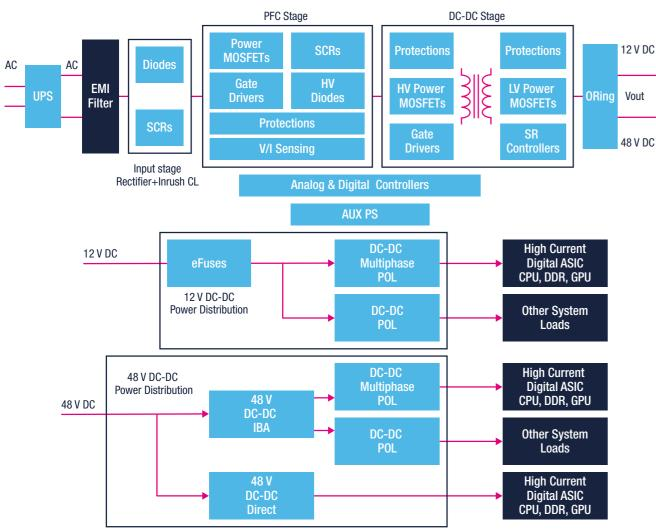
Data centers house thousands of servers usually built in very dense network farms. Data center power requirements are constantly increasing and traditional power systems are no longer sufficient to meet this growing demand. The power distribution chain, from the front-end AC-DC stage to the back-end DC-DC power distribution, needs to deliver the best performance in terms of efficiency, power density, and the ability to interface with the digital world.

In telecom system power, the use of complex digital ASICs for managing growing data traffic is pushing the power envelope higher. Telecom power management systems have to be highly energyefficient and very dense to deliver the required high levels of power, while maintaining reasonable power consumption.

ST offers extensive product and solution coverage, and eDesignSuite SW design tool to ensure the most optimized power design across the entire distribution chain. Our digital and analog controllers combined with MOSFETs and drivers are key ingredients for implementing the most efficient and most dense AC-DC power delivery. On the back-end DC-DC power distribution, ST offers advanced solutions for Point-of-Load conversion and an innovative DC-DC conversion from a 48 V DC supply.



Typical block diagram for server PSU




ST product offering for server and telecom AC-DC PSU

		SCRs	Diodes	
Input stage (Rect. and inrush current limiter)			Bridge rectifier diodes STBR*08, STBR*12	
	Controllers	High Temp. SCR TN*015H-6, TM8050H-8,	Diodes and protections 600 V Ultrafast for CCM	MOSFET and IGBT gate driver
	CCM analog controllers	TN*050H-12	STTH*R06 STTH*T06 SiC diodes STPSC*065	HV HB gate drivers for GaNs STDRIVEG600
	L4985, L4986, L4981*,	Power MOSFETs	TVS for power MOSFET and power rail surge protection	HV HB gate drivers L649*
PFC Block	L4984D	650 V Power GaN SGT*65AL 600 V- 650 V MDmesh M9, ST*60N*M9,	SMAJ, SM6T, SM15T, series	Isolated gate drivers
FTG DIUCK	MCUs and digital controllers STM32F0, STM32G0,	ST*65N*M9	V/I sensing	STGAP*
	STM32F301, STM32F334,	600 V MDmesh M6 ST*60M6	Isolated Sigma-Delta ADC	Multiple LS gate drivers PM8834
	STM32G4, STNRG388A	600 V-650 V MDmesh M2 ST*60M2, ST*65M2	ISOSD61, ISOSD61L	Single LS gate drivers
		650 V MDmesh M5 ST*65M5	Precision Op Amps (<50 MHz)	PM88*1
		650 V SiC MOSFETs SCT**65G3AG, SCT*N65G2	TSZ*, TSV7*, TSB*, TSX*, TSU*, TSV*	
	Controllers	Power MOSFETs	Diodes and protections	MOSFET and IGBT gate drive
Isolation DC-DC stage	LLC analog controllers L6599A, L6699 Asym. HB analog controllers L6591 MCUs and digital controllers	650 V Power GaN SGT*65AL 600 V-650 V MDmesh DM9 ST*60N*DM9, ST*65N*DM9 600 V-650 V MDmesh DM6 ST*60DM6, ST*65DM6 600 V-650 V MDmesh DM2 ST*60DM2, ST*65DM2	Output diodes for LLC Schottky, FERD STPS* FERD*45, FERD*50, FERD*60 TVS for power MOSFET and power rail surge protection SMAJ, SM6T, SM15T, series	HV HB gate drivers for GaNs STDRIVEG600 HV HB gate drivers L649* Isolated gate drivers STGAP* SR multiple LS gate drivers PM8834 SR HV HB gate drivers I 649*
	STM32F334, STM32G4, STNRG388A	650 V SiC MOSFETs SCT**65G3AG, SCT*N65G2	LDO	eFuses
	SR analog controllers SRK2000A, SRK2001, SRK2001A	SR 60 V-100 V STripFET F7 ST*N6F7, ST*N8F7, ST*N10F7	Low dropout (LDO) linear regulators LDF, LDFM, LD39050, LD39100, LD39200, LDL112, LDL212,	STEF01 STEF05-STEF05S STEF12-STEF12S
	DC-DC L3751		LD39200, LDL112, LDL212, LD49100, LD59100, LD57100	STEF12H60M
		1.3/51		

Note: * is used as a wildcard character for related part number

Main application boards and reference designs





STEVAL-TTPPFC01 2 kW ZVS Interleaved totem pole PFC with digital control







STEVAL-DPSG474 Digital power control board

STDES-3KWTLCP 3 kW telecom rectifier reference design with Totem-Pole PFC and LLC converter



3.6 kW PFC Totem-Pole with digital inrush current limiter STEVAL-DPSLLCK1 3 kW Full Bridge LLC



EVL4986A-1KWBL Low THD-High efficiency, 1 KW bridgeless CCM-PFC

Power distribution for modern data center

To support the evolution and expansion of cloud services, the internet of things, mobile apps, and new generation of telecommunication infrastructure, the demand for data centers performance is growing exponentially with more powerful CPUs, and this segment is expanding in artificial intelligence and machine learning.

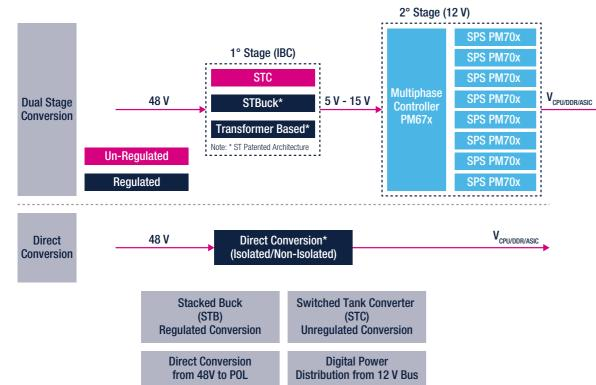
In the newest architecture, a 48 V DC rail is generated from the AC-DC power supply unit, which is then converted to provide the number of DC rails needed to supply the various loads and circuits in the server. This conversion must meet stringent efficiency targets requiring innovative architectures like those developed by ST.

We offer a wide range of high-efficiency regulated and unregulated DC-DC conversion solutions, including STB, STC, HSTC for 48 to 12 V intermediate bus conversion.

Moreover, we offer 12 V to point of load conversion, including multiphase digital controller and smart power stages (SPS) to support the most recent INTEL and AMD CPU specifications.

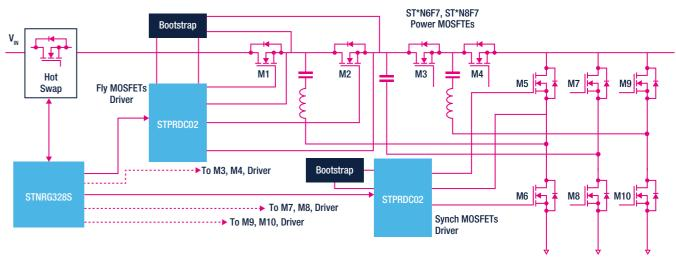
Finally, ST offers direct conversion solutions, from 48 V to point-ofload, based on the power stamp alliance (PSA) products.

Power delivery for modern data center

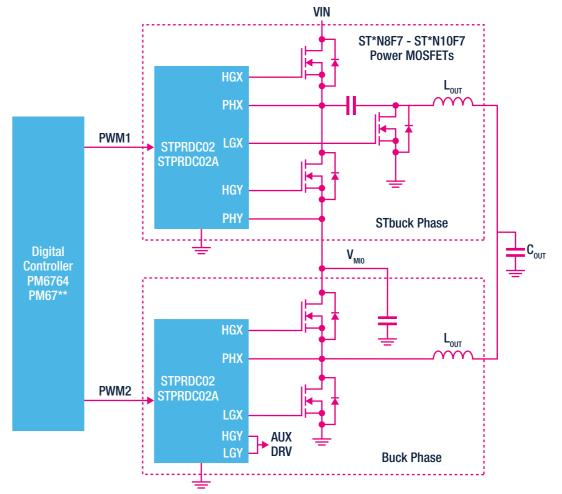




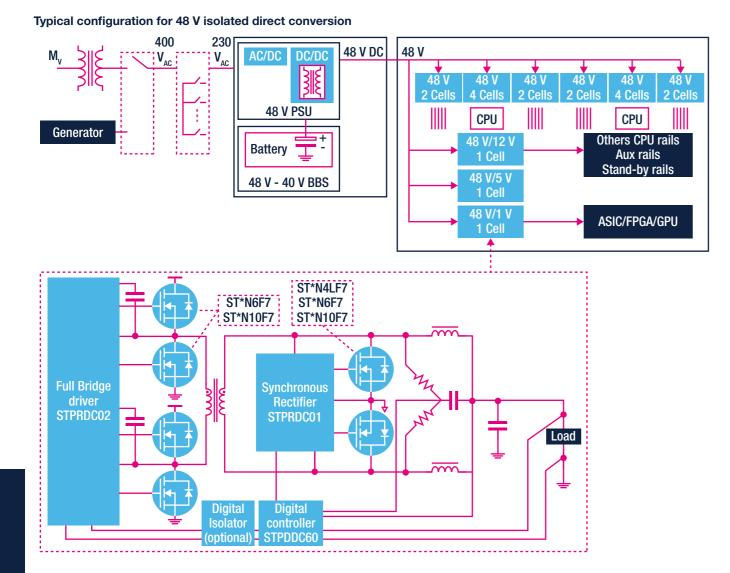
Typical configuration for switched-tank converter (STC) system - 48 V to 12 V non isolated unregulated IBC



Typical configuration for STBUCK - 48 V to 12 V non isolated regulated IBC









Note: * is used as a wildcard character for related part number

SSD power management

Solid state drives (SSD) serve the same function as hard disk drives, but they have a different set of internal components; they have no moving parts and data is stored in flash memory. SSDs can access data faster than HDDs and have several other advantages such as better performance and robustness and lower power consumption. SSDs are widely used in desktop and notebook computers, as well as for storage in data centers.

ST offers state-of-the-art products for SSD system architecture, including power management ICs featuring protections and communication bus. Our portfolio of high-quality components allows the design of solutions that meet the most demanding requirements of both consumer SSD and enterprise-grade SSDs.

The ST device family is ideal for designing advanced power management solutions for microcontroller, DDR, flash memory, on SSD server and consumer applications.

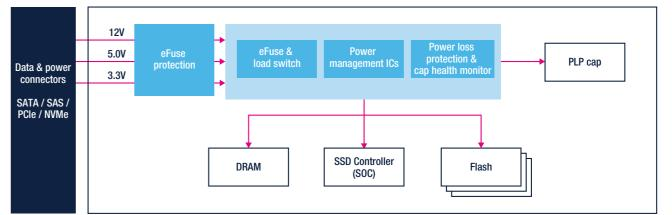
The IC series features multiple Buck and LDOs with programmable outputs and supports conversions from a wide range of input voltage buses like 12 V, 5 V, and 3.3 V.

Electronic fuses (eFuses) for 3.3, 5 and 12 V located at the power connector minimize system down-time by protecting the SSD and the host from failures.

High switching frequency eases the design of compact applications, while specific control techniques ensure best-in-class efficiency at heavy and light load operation.

Full programmability via high speed serial interfaces like I²C and PMBus® allows configurability for different application requirements.

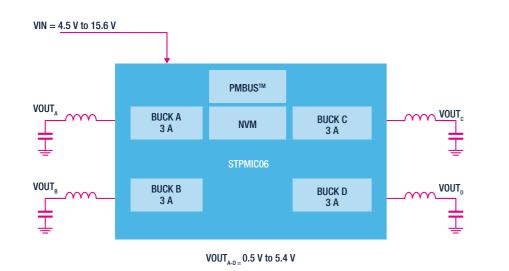
Typical block diagram for SSD power management



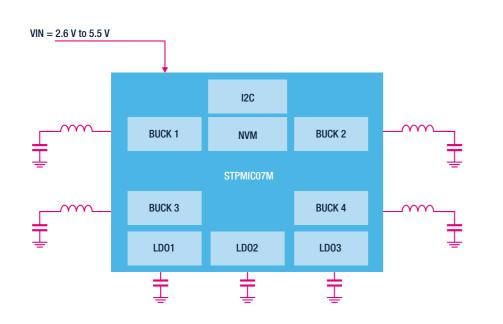




STPMIC06







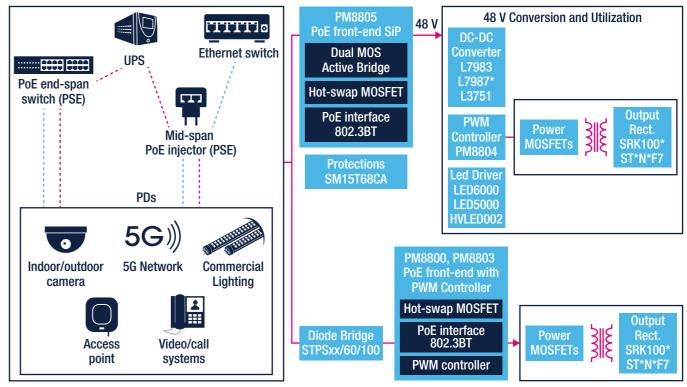


Power over Ethernet (PoE)


Power over Ethernet (PoE) is a widely adopted technology used to transfer power and supply the powered device (PD), including wireless access points, VoIP phones over an RJ-45 cable also carrying data as described in the IEEE 802.3 standard, and its evolutions including IEEE 802.3bt, IEEE 802.3at, and IEEE 802.3af.

We offer a range of products for complete interface with all the functions required by the communication standard, including detection and classification, as well as protection features such as under-voltage lockout (UVLO) and in-rush current limitation. In addition, these products can control hot-swap power MOSFETs that can greatly simplify the development of IEEE 802.3 compliant solutions for powered devices (PD).

Typical block diagram for PoE power management



---- Power ---- Data



Note: * is used as a wildcard character for related part number









STEVAL-POE006V1 3.3 V/20 A, active clamp forward converter, power over Ethernet (PoE) IEEE 802.3bt compliant reference design

LED TV power supply

Beyond their outstanding image quality, new-generation televisions have a very thin design, are highly power-efficient and feature a stand-by power mode. power supply units (PSUs) play a key role in ensuring TVs meet market requirements and have an elegant form factor.

To achieve these stringent requirements, PSUs typically have a power factor corrector (PFC) stage and use advanced topologies like half-bridge LLC (HB-LLC) resonant.

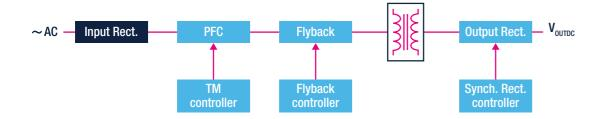
ST offers a broad portfolio of high-voltage MDmesh and low-voltage STripFET power MOSFETs, field-effect rectifier diodes (FERD), Schottky and Ultrafast diodes, a full range of protection ICs, as well as dedicated analog and digital switching controllers, which negate the necessity of auxiliary power by consuming very low power at no load. In addition, STM32 microcontrollers enable developers to exploit the full potential of digital PSU implementations.

ST recommended products for LED TV power supply

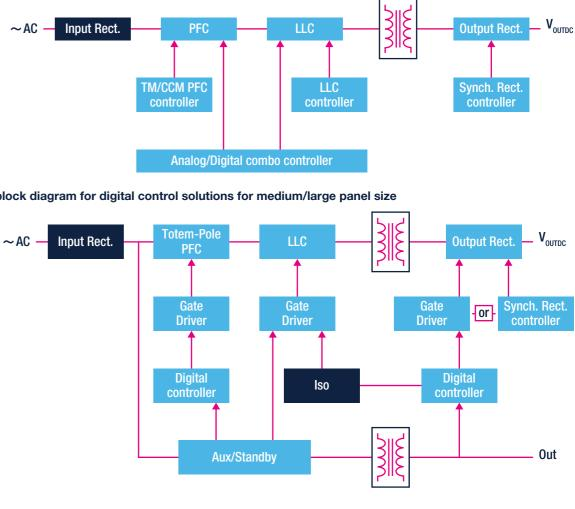
	SCR						
Input rectifier			mp. SCR 50H-8, TN*050H-12				
	Controllers	Power MOSFETs	Diodes	Op-amp V/I sensing			
PFC Block	TM analog controllers L6562A*, L6563*, L6564* CCM analog controllers L4985, L4986, L4981*, L4984D MCUs and digital controllers STM32F0, STM32G0, STM32F334, STM32G4, STNRG388A	650 V Power GaN SGT*65AL 600 V-650 V MDmesh M9 ST*60N*M9, ST*65N*M9 600 V MDmesh M6 ST*60M6 600 V-650 V MDmesh M2 ST*60M2, ST*65M2, ST*60M2-EP 650 V MDmesh M5 ST*65M5	600 V Ultrafast for TM STTH*L06 STTH*06 STTH15AC06* 600 V Ultrafast for CCM STTH*R06 STTH*T06 SiC diodes STPSC*065	Precision Op Amps (<50 MHz) TSZ*, TSV7*, TSB*, TSX*, TSU*, TSV* MOSFET and IGBT gate drivers Multiple LS gate drivers PM8834 Single LS gate drivers PM88*1			
	Controllers	GaN power ICs	Diodes and protections	MOSFET and IGBT gate drivers			
Isolation stage	Flyback controllers L6566A, L6566B, L6565, L6668, STCH03 PFC and LLC Combo controllers STCMB1, STNRG011, STNRG011A LLC analog controllers L6599*, L6699 Asymmetrical HB controllers L6591 MCUs and digital controllers STM32F0, STM32E0, STM32F301,	Integrated Smart GaNs 600 V MASTERGAN HV HB gate drivers for GaNs STDRIVEG600 Power MOSFETs 650 V Power GaN SGT*65AL 600 V-650 V MDmesh DM9 ST*60N*DM9, ST*65N*DM9 600 V-650 V MDmesh DM6 ST*60DM6, ST*65DM6 600 V-650 V MDmesh DM2 ST*60DM2, ST*65DM2 650 V MDmesh M9 ST*65N*M9	Output diodes for flyback Schottky, FERD, Ultrafast STPS*, FERD*, STTH* Clamping diodes for flyback 600 V to 1000 V Ultrafast STTH*06, STTH*08, STTH*10 Output diodes for LLC Schottky, FERD STPS* FERD*45, FERD*50, FERD*45, FERD*50, FERD*60, FERD*100 100 V Trench Schottky STPST*100 MOSFET protection for flyback SMAJ, SM6T, SM15T series Voltage reference	HV HB gate drivers L649* Isolated gate drivers STGAP* SR multiple LS gate drivers PM8834 SR HV HB gate drivers L649* Isolated interfaces for wired connectivity STISO62x Post regulation			
	STM32F334, STM32G4, STNRG388A SR analog controllers SRK1000, SRK1001, SRK1004 for flyback SRK2000A, SRK2001, SRK2001A for LLC	600 V MDmesh M6 ST*60M6 600 V-650 V MDmesh M2 ST*60M2, ST*65M2, ST*60M2-EP 800 V MDmesh K5 ST*N80K5 800 V MDmesh K6 ST*80N*K6 60 V-100 V STripFET F7 ST*N6F7, ST*N8F7, ST*N10F7	T*431, T*432	DC-DC converters L698*, L7983, ST1S40 Low dropout (LD0) linear regulators LD1117xx, ST730/2, LD39100, LD49100, LDQ40			

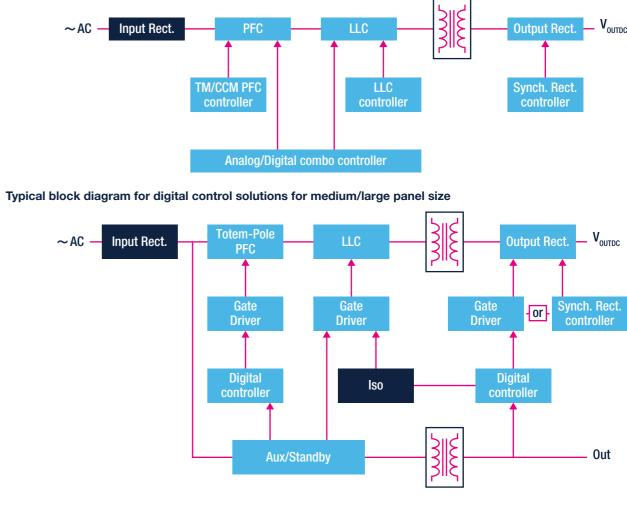
Note: * is used as a wildcard character for related part number

Typical block diagram for analog control solutions for small panel size



Typical block diagram: Analog control solutions with no Aux supply, for small/medium panel size





Main application boards and reference designs



EVLMG1-250WLLC

converter based on LLC analog controller and GaN

EVLCMB1-90WADP

19 V - 90 W adapter based on TM PFC

and HB LLC analog combo controller







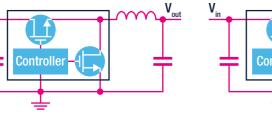


DC-DC conversion

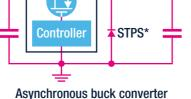
A DC-DC switching converter is used to locally supply any component or part of a system with the desired DC voltage and current. Depending on the application's relationship between the input and output voltage, engineers have to choose the best power topology: buck, boost, buck-boost or inverting, with or without synchronous rectification. In addition, they can decide to use an implementation based on monolithic ICs, or with discrete power switches and controllers, or even an advanced digital implementation. Whatever the choice, the right semiconductor products are key to meeting the specific efficiency and size design targets.

ST broad product portfolio includes highly-integrated DC-DC converters and PWM controllers, power MOSFETs and rectifiers, protection ICs, and linear voltage regulators to address a wide range of topologies and power requirements. We also provide a comprehensive range of hardware and software evaluation and development tools, including eDesignSuite, which that helps engineers design high-efficiency DC-DC converters.

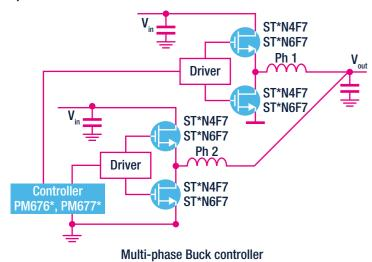
Typical buck configuration: up to 61 Vin/3 A lout



Synchronous buck converter

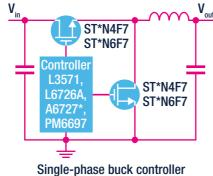


Typical multi-phase configuration: up to 12 Vin, very high output current



Main application boards and reference designs

Typical single phase discrete configuration: up to 18 Vin, high output current



Post-Regulation (<24 V)



A7986A / L79

A7985A / 1798

28 V

A5975AD

Synchronous

Note: * under development

Boost Buck-Boost OUT Ішт 1.24 24 800 m 0.9 1.8 V 2.4 V 5.5 V 5.5 V 6 V 40 V V... 0.6 V 0.8 V 4 V V.

Note: 1 available in Q4 2023

STEVAL-L7983ADJ Synch. buck up to 60 Vin, 12 Vout - 0.3 A lout

Note: * is used as a wildcard character for related part number



STEVAL-L6983IV1 38 V, 10 W synchronous iso-buck converter



Synch. Buck with load switch, 5.5 Vin, dynamic voltage selection up to 3.3 V - 400 mA



STEVAL-L3751V12 75 V 15 A DC-DC converter buck regulator



ST product offering for switching converters (DC-DC)

3 A

2.5 A

2 A

1.5 A

1 A 500 m

400 m/

300 m

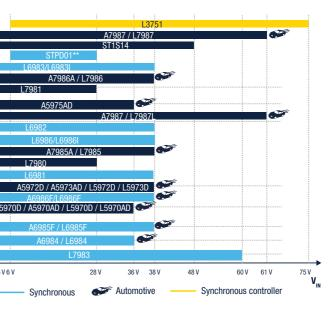
Note: * under development, ** for USB PD, up to 60 W output power (20 V, 3 A)

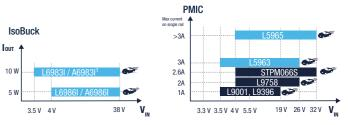
3.5V 4V

Legend: — Asynchronous

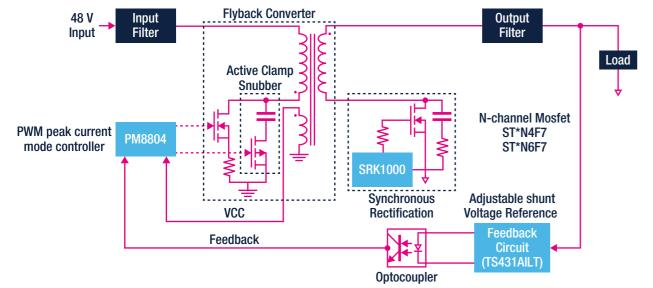
4.5V 5.5V6V



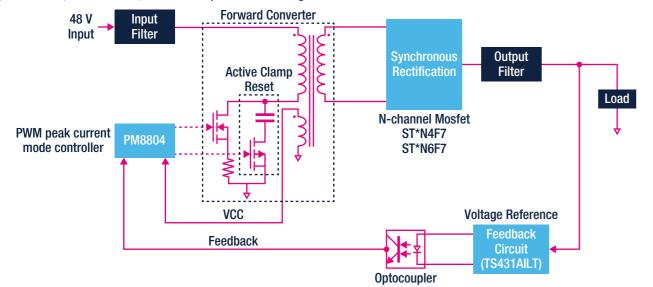




Typical 48 Vin, up to 65 W Pout, synchronous flyback configuration



Typical 48 Vin, > 65 W Pout, active clamp forward configuration



Main evaluation boards



STEVAL-ISA203V1 • Input voltage range: 42 - 56 V DC Switching frequency - 250 kHz • Output: • Power - 60 W Voltage - 12 V DC Current - 5 A • Peak efficiency > 94%



STEVAL-ISA204V1

• Input voltage range: 42 - 56 V DC Switching frequency - 250 kHz • Output:

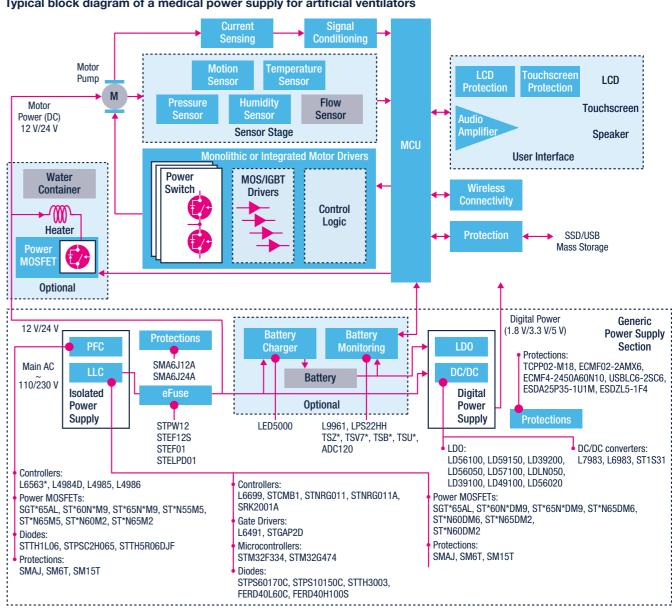
- Power 100 W
- Voltage 5 V DC
- Current up to 20 A
- Peak efficiency > 94%

Note: * is used as a wildcard character for related part number

Medical power supply

The mission critical nature of medical devices demands high quality, reliable, and safe products. Our goal is to consistently deliver products that meet this criteria and help our customers meet this goal. Medical power supplies are a crucial part of the equipment, usually you with open frame, enclosed, fanless, and configurable models, as well as wall-mount adapters and DC-DC modules. Often, the backup battery is part of the power supply to guarantee continuity of operation when the main supply is interrupted.

Typical block diagram of a medical power supply for artificial ventilators



Main application boards and reference designs



100 W transition-mode PFC pre-regulator

EVL6564-100W







STEVAL-L7983ADJ 12 V/0.3 A step down DC-DC converter (VIN = 12 to 60 V)

EVLSTNRG011-150 EVL011A150ADP 12 V - 150 W power supply based on TM PFC and HB LLC digital combo controller

LED LIGHTING AND CONTROLS

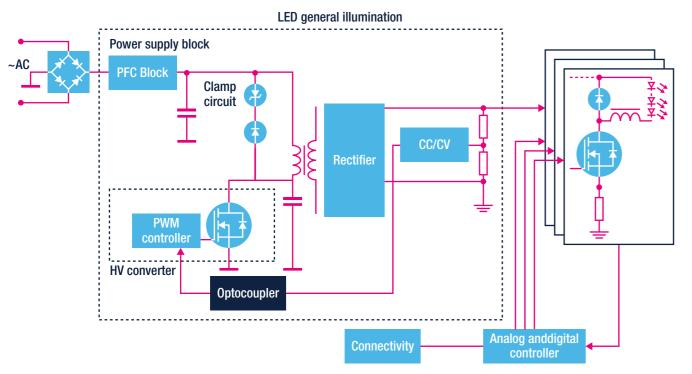
LED general illumination

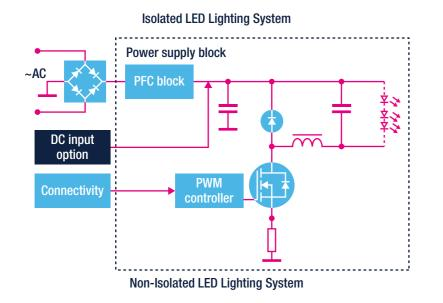
LED lamps and bulbs can have a number of different form-factors, depending on the specific use, size, and dimensions of the application, including retrofit bulbs, high-bay lights, low-bay lights and emergency lights. Driving a string of LEDs involves AC-DC and DC-DC conversion designed using non-isolated, isolated, single stage or multi-stage topologies, which must ensure high efficiency and reliability at a competitive cost point.

Modern applications include a range of connectivity features to implement remote monitoring and control, making LED lighting a pillar of smart home, smart building and smart city environments. ST portfolio includes a variety of RF transceivers, wireless MCUs, network processor ICs and fully certified modules for key wireless connectivity technologies. Our embedded software for BLE Mesh enables mesh networking of connected smart lighting end products.

For the LED driving stage, we have a range of pulse-width modulation (PWM) and power factor correction (PFC) controllers, power MOSFETs and diodes, as well as a comprehensive set of hardware evaluation and development tools, including eDesignSuite SW design tool to help developers design high-efficiency LED lighting solutions.

Typical block diagram







ST product offering for LED general illumination

	Controllers	Power MOS			Diodes	MOSFET and IGBT gate drivers
PFC Block	TM analog controllers L6562*, L6563*, L6564* CCM analog controllers L4985, L4986, L4981*, L4984D MCUs and digital controllers STM32F0, STM32G0, STM32F301, STM32F334, STM32G4, STLUX, STNRG388A	600 V-650 V MD ST*60M2, ST*65M2 800 V MDmesh K 800 V to 1200 V M ST*80K5, ST*9*K5, ST* 650 V SiC MO SCT**65G3AG, S	600 V MDmesh M6 ST*60M6 600 V-650 V MDmesh M2 ST*60M2, ST*65M2, ST*60M2-EP 800 V MDmesh K6 ST*80*K6 800 V to 1200 V MDmesh K5 '80K5, ST*9*K5, ST*105K5, ST*120K5 650 V SiC MOSFETs SCT**65G3AG, SCT*N65G2 650 V Power GaN SGT*65AL		V Ultrafast for TM H*L06, STTH*06, STTH15AC06* V Ultrafast for CCM H*R06, STTH*T06 SiC diodes STPSC*065	Single LS gate drivers PM88*1 Multiple LS gate drivers PM8834
	Controllers and converters	Power M		Diode	s and discretes	Voltage reference, CC/CV Ctrl
lsolation stage	Offline LED drivers HVLED101, HVLED001A/B, HVLED007, HVL HV converters VIPer0P, VIPer*1, VIPer*6, VIPer122, VIPer2 VIPer*5, VIPer*7, VIPer*8 LLC analog controllers L6599*, L6699 PFC and LLC/LCC Combo controllers STCMB1, STNRG011, STNRG011A, STNRG MCUs and digital controllers STM32F0, STM32G0, STM32F301, STM32F STM32G4, STM8S, STLUX, STNRG388/ SR analog controllers SRK1000, SRK1001, SRK1004 for flybac SRK2000A, SRK2001, SRK2001A for LL	22, 950 V MDmesh I 650 V MDmesh I 600 V-650 V M ST*60M2, ST*65M 650 V Power Ga 800 V MDmesh 650 V Power Ga 800 V MDmesh 800 V to 950 V ST*80K5, 60 V-100 V S ST*N6F7, ST*N8	Dmesh DM2 ST*65DM2 DK5 ST*95DK5 A9 ST*65N*M9 M6 ST*60M6, ADmesh M2 I2, ST*60M2-EP aN SGT*65AL K6 ST*80*K6 MDmesh K5 ST*9*K5 TripFET F7 F7, ST*N10F7 mart GaNs	600 V to STTH*06, 100 V Schottk STPS* Output d Sci FERD MOSFET p SMAJ, SI SCR p T	diodes for flyback 0 1000 V Ultrafast STTH*08, STTH*10 Trench Schottky STPST*100 diodes for flyback y, FERD, Ultrafast *, FERD*, STTH* liodes for LLC/LCC hottky, FERD STPS* 1*45, FERD*50, *60, FERD*100 rotection for flyback M6T, SM15T series rotection switch Nx015H-6"	TSM*, SEA05* Signal conditioning TSZ*, TSV7*, TSB*, TSX*, TSU*, TSV* MOSFET and IGBT gate drivers HV HB gate drivers L649* Isolated gate drivers
Multiple strings management	Offline LED drivers HVLED002 MCUs and digital controllers STM32F0, STM32G0, STM32F334, STM32 STM8S, STLUX, STNRG388A	650 V Power Ga STripFE G4, ST*N4F7, ST*N6	ET F7 F7, ST*N10F7	Schottk FERD ≥ 200 V F7 DC-D		HV HB gate drivers L649*, L6395 Single LS gate drivers PM88*1 Multiple LS gate drivers PM8834
	Bluetooth Low Energy (Bl	.E MESH)	2.4 GHz Multi	2.4 GHz Multi Standard (ZigBee, T 802.15.4)		Sub-1GHz
Wireless connectivity	Bluetooth LE 5.3 BlueNRG-1, BlueNRG-2 BlueNRG-LP, BlueNRG- BLE network processor BlueNRG-2N Baluns BALF-NRG-0*D3 Dual core MCUs BLE 5.4 STM32WB IPD (Integrated passive device) MLPF-WB55-01E3, MLPF-WB55-02E3 MLPF-WB-01E3, MLPF-WB-01D3, MLPF-WB-02D3	BlueNRG modules BlueNRG-M0 BlueNRG-M2 STM32 wireless module STM32WB5MMG, STM32WB1MM	2.4 GHz appl processo Dual core: ST Single core: STI	lication ors: module M32WB M32WBA5 STM32WB1MM		Sub-1GHz wireless MCU STM32WL Sub-1GHz transceivers S2-LP, SPIRIT1 MCUs STM32F0, STM32G0, STM32L0 Baluns BALF-SPI-0*D3, BALF-SPI2-0*D3, BALFHB-WL-0xD3, BALFLB-WL-0xD3

Main application boards



50 W converter based on quasi resonant HPF flyback controller with primary side/secondary side regulation



EVAL-IBD002-35W 35 W inverse buck with LED current control and with Analog/PWM dimming



EVLHVLED007W35F 35 W LED driver with very low THD, based on transition mode flyback converter (CVout)



STEVAL-LLL012V1 Smart LED driver with high power factor using BLE Mesh network for indoor lighting



EVAL-PSR01B-35W EVAL-SSR01B-35W

35~W LED driver with very high efficiency based on QR flyback converter with PSR (CVout) /SSR (CC/CV)



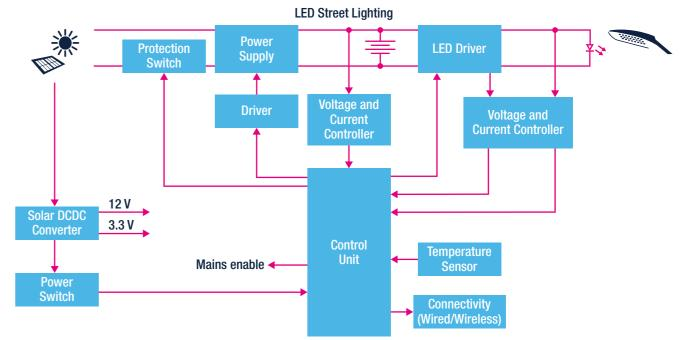
STEVAL-ILL078V1 1A, up to 60 V Vin, buck LED driver with digital dimming

LED street lighting

Street lighting installations have evolved from basic energy-hungry illumination spots to central devices enabling a set of services, such as presence and traffic-level monitoring and incident-detection surveillance, while optimizing illumination levels to specific road and weather conditions to support administrations in transforming cities in smart cities.

We have a broad range of wired and wireless connectivity, power management, and LED driving solutions. A range of high-performance and low-power STM32 microcontrollers, together with presence, proximity, camera, and environmental sensors, as well as MEMS microphones, enable design of advanced street lighting systems.

Typical block diagram



Main application boards





EVLMG4-500WIBUCK High power inverse buck for dimmable LED application with GaN EVL012V 200 W LED driver (CC/CV) with digital combo controller



EVL150W-HVSL 150 V - 1 A LED driver featuring TM PFC and LCC resonant converter with analog combo controller



EVL6699-HVSL 150 V - 1 A LED driver featuring TM PFC and LCC resonant converter with L6699



ST product offering for LED street lighting

	Controllers	Power MOSFETs	Diodes and protections	MOSFET and IGBT gate drivers
Power supply	TM PFC analog controllers L6562*, L6563*, L6564* CCM PFC analog controllers L4985, L4986, L4981*, L4984D Offline LED drivers HVLED101, HVLED001B, HVLED001A, HVLED007 PFC and LLC/LCC Combo controllers STCMB1, STNRG011, STNRG011A, STNRG012 LLC/LCC controllers L6599A*, L6699 MCUs and digital controllers STM32F0, STM32G0, STM32F301, STM32F334, STM32G4, STLUX, STNRG388A SR analog controllers SRK1000, SRK1001, SRK1004 for flyback SRK2001A, SRK2001, SRK2001A for LLC	600 V MDmesh DM6 ST*60DM6 600 V-650 V MDmesh DM2 ST*60DM2, ST*65DM2 600 V MDmesh M6 ST*60M6 600 V-650 V MDmesh M2 ST*60M2, ST*65M2, ST*60M2-EP 800 V MDmesh K6 ST*80*K6 950 V MDmesh K6 ST*80*K6 950 V MDmesh DK5 ST*95DK5 800 V to 1050 V MDmesh K5 ST*80K5, ST*9*K5, ST*105K5 650 V SiC MOSFETs SCT**65G3AG, SCT*N65G2 650 V Power GaN SGT*65AL 60 V-100 V STripFET F7 ST*N6F7, ST*N8F7, ST*N10F7 GaN power ICs Integrated Smart GaNs 600 V MASTERGAN*	600 V Ultrafast for TM PFC STTH*L06, STTH*06, STTH15AC06* 600 V Ultrafast for CCM PFC STTH*R06, STTH*T06 SiC diodes STPSC*065 Output diodes for flyback Schottky, FERD, Ultrafast STPS*, FERD*, STTH* Clamping diodes for flyback 600 V to 1000 V Ultrafast STTH*06, STTH*08, STTH*10 Output diodes for LLC/LCC Schottky, FERD STPS*, FERD*45, FERD*50, FERD*60, FERD*100 MOSFET protection for flyback SMAJ, SM6T, SM15T series SCR protection switch TNx015H-6	HV HB gate drivers for GaNs STDRIVEG600 Single LS gate drivers PM88*1 Multiple LS gate drivers PM8834 HV HB gate drivers L649* Isolated gate drivers STGAP* Voltage reference, CC/CV Ctrl Voltage reference T*431, T*432 Voltage and current Ctrl TSM*, SEA05* Signal conditioning TSZ*, TSV7*, TSB*, TSX*, TSU*, TSV*
	Controllers	DC-DC Buck LED drivers	DC-DC boost LED drivers	LED array drivers
LED driver	Offline LED drivers HVLED002	LED5000, LED6000, ST1CC40, LED2000, LED2001	LED6001, LED7707, LED7708	STP04/08/16/24, STCS*, LED8102S
	Temperature sensors	Control unit	Protection switch	Diodes and discretes
Sensing, processing, control, LED bypass	STLM20 STTS751 LM135Z	MCUs STM32F0, STM32G0	60 V-100 V STripFET F7 ST*N6F7, ST*N8F7, ST*N10F7	LBP01
	Wired - power Line communication	Wireless - Sub-1GHz	Wireless - Sigfox	Wireless - LoRa
Connectivity	Power Line transceivers ST7570, ST7580	Sub-1GHz wireless MCU STM32WL Sub-1GHz transceivers S2-LP, SPIRIT1 MCUs STM32F0, STM32G0, STM32L0 Balun BALF-SPI-0*D3, BALF-SPI2-0*D3, BALFHB-WL-0xD3, BALFLB-WL-0xD3	Sub-1GHz wireless MCU STM32WL Sub-1GHz transceivers S2-LP MCUs STM32L0, STM32L4 Baluns BALF-SPI2-01D3 BALFHB-WL-0xD3 BALFLB-WL-0xD3 Secure MCUs STSAFE-A100	LoRa wireless MCU STM32WL Embedded software I-CUBE-LRWAN Secure MCUs STSAFE-A100

Note: * is used as a wildcard character for related part number

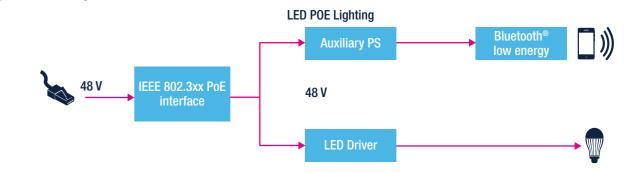


LED POE lighting

Power over Ethernet (PoE) is a widely adopted technology used to supply a powered device (PD) over an RJ-45 cable while carrying data. Described in the IEEE 802.3 standard and its enhancements including IEEE 802.3bt, IEEE 802.3at and IEEE 802.3af, this technology is becoming attractive for LED lighting.

We have a range of products providing a complete interface with all the functions required by the communication standard, including detection and classification, protection features such as under-voltage lockout (UVLO) and in-rush current limitation, as well as the control of hot-swap power MOSFETs that can greatly simplify the development of IEEE 802.3 compliant solutions for powered devices (PD). We also have high-efficiency and optimized DC-DC conversion solutions for supplying LEDs.

Typical block diagram



ST product offering for LED PoE lighting

•	•	•••			
PoE interface	Protections	Auxiliary power supply	LED driver		Bluetooth LE
IEEE 802.3bt PM8805	7/0/		Buck	60 V-100 V STripFET F7 ST*N6F7. ST*N8F7.	Bluetooth Low Energy
IEEE 802.3at PM8803	TVS for power rail surge protection SMAJ. SM15T	Buck Converter L7983 L7987L	LED6000, LED5000 Inverse Buck	ST*N10F7	SoC, wireless MCUs, modules
IEEE 802.3af PM8800A		LIJUIL	HVLED002	Schottky diodes STPS*	BlueNRG-*, STM32WB*

Note: * is used as a wildcard character for related part number

Main application boards



STEVAL-POEL45W1 45 W PoE powered LED lighting with BLE control



board based on the LED6000





STEVAL-ILL078V1 1 A, up to 60 V Vin, buck LED driver



STEVAL-ILL056V1 3 A Buck LED driver board based on the LED5000

Lighting controls

Lighting controls have evolved from simple triac dimmers to more sophisticated architectures, including light sensors, digital and PWM dimmers, DALI network-based systems, and wireless programming solutions.

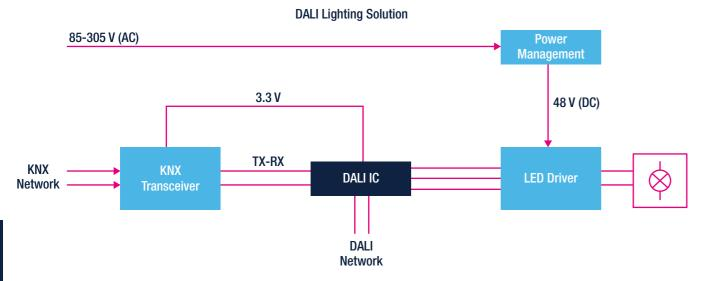
ST long-term partnerships with major lighting suppliers combined with our leadership in discrete and integrated power devices enable us to offer high efficiency and cost-optimized solutions for all types of lighting applications and their control, both wired (e.g. powerline) or wireless (RF), for industrial, residential, commercial, and architectural lighting applications.

DALI lighting solution

Digital addressable lighting interface (DALI) is a trademark for a network-based technology used to effectively control lighting in building automation. Originally defined in IEC 60929 standards, it has been updated for IEC 62386, which includes LED device types.

We provide a range of analog and digital controllers, including the STLUX family and the STM32 microcontrollers to implement the AC-DC and DC-DC power converter and run the DALI protocol.

Typical block diagram for DALI lighting system



ST product offering for lighting controls

LED d	river	Power management	KNX transceiver		
Digital controllers STLUX	MCUs STM32F1, STM32L1, STM8	2F1, STM32L1, STM8 mbedded software ALI002, STSW-DALI001, Refer to LED General illumination section	TVS protection on KNX bus SMAJ40CA-TR		
Development tools STSW-STLUXLIB02, STSW-STLUXSMED02	Embedded software STSW-DALI002, STSW-DALI001, STSW-STM8025		STKNX		

Main application boards



STEVAL-ILL066V2 100 W LED street lighting evaluation board with DALI2.0 communication interface using the STLUX385A digital controller



STEVAL-ILM001V1 Plug-in hardware module for the STM8S-DISCOVERY interface for DALI communication



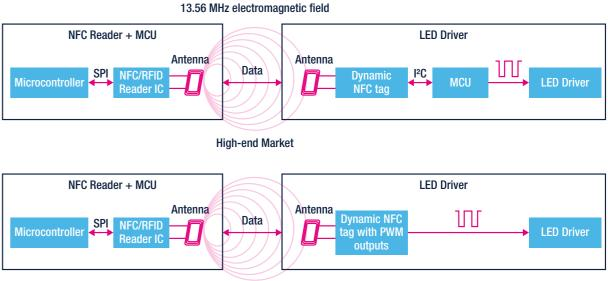
EVALKITSTKNX Miniature transceiver STKNX evaluation and development kit

LED wireless programming

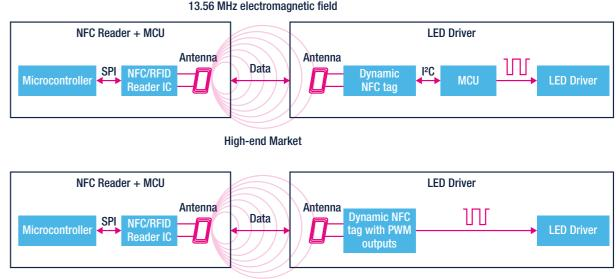
Today's smart LED bulbs let users control features including brightness and color. These properties are controlled through the driver and can be programmed and modified at any time during manufacturing, distribution, installation, or maintenance. The use of NFC technology enables wireless programming using a smartphone, tablet, or portable RFID/NFC reader, without having to power up the LED driver and brings enhanced flexibility and energy savings in addition to reducing development time and cost.

STMicroelectronics offers optimized and complete LED driver programming solutions with its comprehensive NFC portfolio, fully addressing the lighting market and featuring all the functions needed for wireless LED programming.

Typical block diagram of LED wireless programming

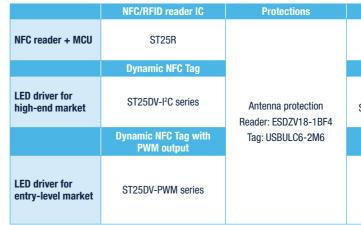






Entry-level Market

ST product offering for LED wireless programming



Note: * is used as a wildcard character for related part number

Main application boards





ST25R3911B-DISCO Discovery kit for ST25R3911B high performance HF reader/NFC

ST25DV-PWM-eSET

Microcontrollers	
STM8S	
STM32F0. STM32G0	
MCUs and digital controllers	LED driver
STM8S STM32F0, STM32G0 STM32F3, STM32F334, STM32G4 STLUX	HVLED101, HVLED001*, HVLED002 LED600*, LED5000, LED2000 STP04/08/16/24
	LED driver
	HVLED101, HVLED001*, HVLED002 LED600*, LED5000, LED2000 STP04/08/16/24, LED12/16/24*, LED8102S



Discovery kit for the ST25DV-PWM NFC/RFID tag IC

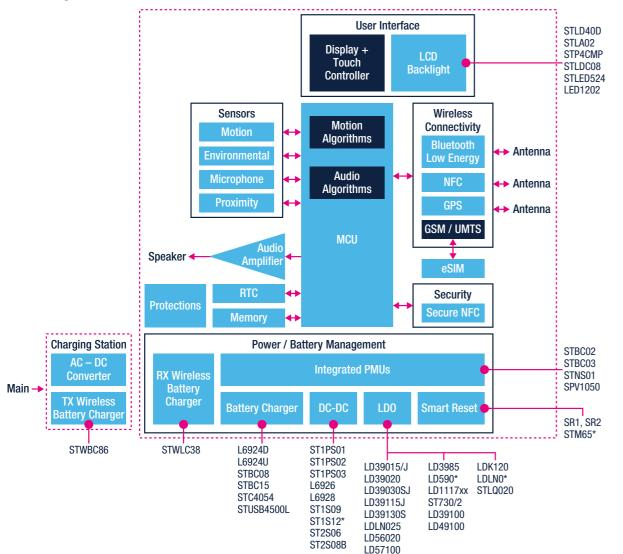


WEARABLE DEVICES - POWER MANAGEMENT

Wearable devices, by their very nature, must be compact and comfortable for the user. They need to deliver precise information about user states and conditions, have low power consumption, and the right level of performance to make them convenient and easy to use. ST products for wearable devices are designed to meet the needs of the most demanding systems with a portfolio covering smart watches, fitness trackers, heart-rate monitors, sports equipment, and a variety of other wearable devices. Our portfolio includes digital processing, sensors, connectivity, security, and power management solutions that can make the difference in a challenging and competitive market.

Specifically for power management, ST provides a range of solutions to allow very small form factor with outstanding efficiency performance and longer battery life.

Typical block diagram of a smart watch



Main application boards and reference designs



STEVAL-1PS01AJR/DJR/EJR Evaluation board based on the ST1PS01 400 mA nano-quiescent synchronous stepdown converter with digital voltage selection



STEVAL-1PS02B Evaluation board based on the ST1PS2 400 mA nano-quiescent synchronous step-down converter with digital

voltage selection and AUX switch



STEVAL-1PS03A Evaluation board based on ST1PS03AQTR 400 mA nano-quiescent synchronous step-down converter with load switch



STEVAL-QUADV01 Evaluation board based on the stepdown regulators L6981, L7983, ST1PS03, and the ST730 LD0

MAJOR HOME APPLIANCES

Refrigeration, washing, drying, and miscellaneous equipment

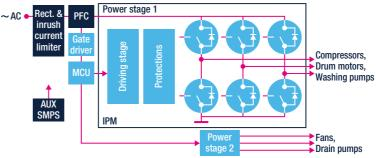
The white goods market requires low-cost and high-energy-efficiency solutions. The refrigeration, washing, drying, and miscellaneous (air conditioner, water heater) equipment are some of the major home appliance applications that ST is able to satisfy with various power products and high-performance STM32 microcontrollers, along with complementary gate drivers (L638* and L649*). High-efficiency PFC is guaranteed using our SiC diodes (STPSC*), new high-voltage MDmesh MOSFETs, or field stop trench-gate IGBTs. To reduce the 3-phase inverter design effort, ST offers the SLLIMM family (small low-loss intelligent molded module) of highly-integrated, high-efficiency intelligent power modules (IPM) integrating the power stage (both on IGBT and MOSFET discretes), driving network, and protections. Another approach for designing a 3-phase inverter is based on the use of six discrete IGBTs/MOSFETs with the new STDRIVE601 3-phase gate drivers. High robustness against inrush current is ensured by new SCRs in the front-end stage. The STPW programmable electronic power breaker family provides a convenient and integrated solution for quickly and safely disconnecting a faulty load from a 12 V bus.

ST product offering for refrigeration, washing, drying, and miscellaneous equipment

		SCRs and	TRIACs	Diodes			LED di	ivers		HV converters
Rect. and inru current limite		High Tem TN*015H-6, TN1610H TN1605 High temperature T-S Txx35T-8 and	I-6, TN*050H-12W, iH-8x eries and 8H-Triacs	Bridge rectifier diod STBR*08, STBR*1		User Interface	LED array STP04/03 LED12/ STLED3 STLEI STCS*, LE	8/16/24 16/24* 3165S 0524	AUX SMPS	VIPerPlus
	N	ICUs and digital controllers	IGBTs	Diodes		Op-amp V/I se	nsing	Pow	er MOSFETs	Power breakers
	ST	MCUs M32F0, STM32G0,	600 V V series STG*V60F			recision Op Amps (<50 MHz) SZ*, TSV7*, TSB*, TSX*, TSU*, TSV* 650 V MDmesh M9 ST*65N*M9 600 V-650 V MDmesh M6		ST*65N*M9		STPW12
PFC		32F103, STM32F301, 132F334_STM32G4	650 V HB series	STTH*AC06 STTH*R06	MOS	FET and IGBT g	ate drivers		50 V MDmesh M2	Protections
rru	FC STM32F334, STM32G4, STM32F4 Digital controllers STNRG388A		STG*HP65FB 650 V HB2 series STG*HP65FB2		Multiple LS gate drivers PM8834 Single LS gate drivers		ST*60M2, ST*65M2 650 V MDmesh M5 ST*65M5		TVS for power rail SMAJ, SM6T, SM15T, SMC30J,	
						PM88*1		650 V SiC MOSFETs SCT**65G3AG, SCT*N65G2		SMC50J series
		MCUs	IGBTs	IPM	MOS	FET and IGBT g	ate drivers	Pow	er MOSFETs	Post regulation
3Ph Inverter		M32F0, STM32G0,	600 V H series STG*H60DF 650 V M series	IPM for compressor and drum motor STGIPQ*60T-H STIPQ*M60T-H STGIF*CH60(T)S-L(E) STGIB*CH60(T)S-L(E)		3-Phase HV gate STDRIVE60 HV HB gate dr L638*, L64 Isolated gate d STGAP*	1 ivers 9*	ST 600 V-650	MDmesh DM9 *60N*DM9 0 V MDmesh DM6 M6, ST*65DM6	DC-DC converters L698*, L7985, L7986, ST1S4*, ST1S50
Compressor, Drum motor,		32F103, STM32F301, 132F334, STM32G4,	STG*M65DF2	STGIB*M60(T)S-L(E) STIB*60DM2T-L		Protection	IS		0 V MDmesh DM2	Low dropout (LDO)
Fan, STM32F4 Pumps AC s		AC switches and triacs ACST*	IPM for fan and pumps STIPNS*M50T-H STGIPNS*H60T-H STIPQ*M60 STGIPQ*60T-H	prote	TVS for power rail surge protection SMAJ, SM6T, SM15T, SMC30J, SMC50J series		650 V	M2, ST*65DM2 SiC MOSFETs G3AG, SCT*N65G2	linear regulators LDF, LDFM, LDK220, LDK320, LDK715, LDL212	

Note: * is used as a wildcard character for related part number

Typical configuration



Note: * is used as a wildcard character for related part number

Main application boards





STEVAL-IHT008V1

1 kW, digital inrush current limiter based on Triac

STEVAL-IPM*

300 W to 3 kW power board based on SLLIMM™

Induction cooking

Induction cooking ranges must be efficient, safe, and provide friendly user interfaces. Resonant-switching topologies are typically used for the power converter in these appliances as they also help achieve lower levels of electro-magnetic interferences (EMI).

We have specifically developed trench gate field-stop IGBTs and diodes that, together with a selection of high-voltage gate drivers and high-performance STM32 microcontrollers, are ideal for highefficiency converters. ST also offers environmental sensors and LED and LCD display drivers, touchscreen controllers, and proximity and sensors required for touch or touch-less user interfaces. The ST25R NFC reader portfolio will allow induction hubs to communicate with cookware to negotiate power transfer, making kitchen appliance, cordless.

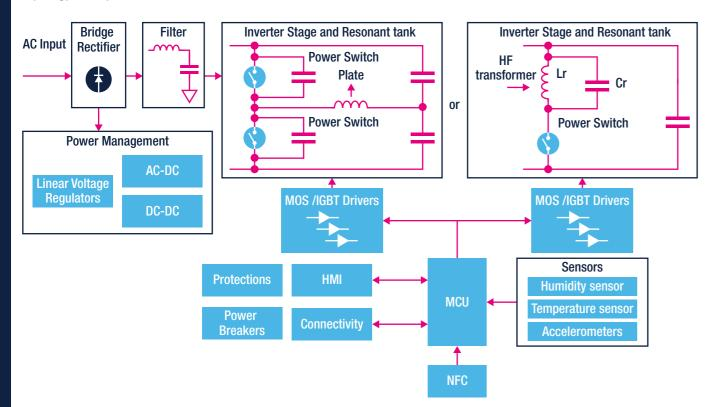


ST product offering for induction cooking

	MCUs	IGBTs	Gate drivers		Sensors			NFC	
Single-switch quasi-resonant (voltage resonance)	STM8 STM32G0 STM32F0 STM32F301	1250 V IH series STG*IH125DF 1350 V IH2 series	Multiple LS gate drivers PM8834 Single LS gate drivers PM88*1		Environmental sensors temperature - STLM20		temperature - STLM20		6, ST25R3918
resonancey	MCUs	STG*IH135DF2		<i>(</i> 0	temperature - ST		Con	nectivitv	
HB series resonant (current resonance)	STM32F0, STM32G0, STM32F303, STM32G4	600 V HB series STG*H60DLFB 650 V IH series STG*IH65DF	Gate drivers HV HB gate drivers L649* Isolated gate drivers STGAP*		Motion sensors accelerometer - IIS3DHHC Proximity sensors ToF - VL53L*, VL6180*		Bluetoott SoC, wii m BlueNRG-	h Low Energy reless MCUs, odules *, STM32WB*, I32WBA5	
	MCUs	LED drivers	AC-DC		DC-DC	LDO		Power breakers	
User interface (front panel)	STM8, STM32F0, STM32G0, STM32F4, STM32F7	LED array drivers STLED316S, STLED524, STP04/08/16/24, LED1642GW LED8102S, LED12/16/24*	Power /, management	VIPerPlus	L698*, L7983, L7985, L7986, L7987*	LDK320 LDL21	M, LDK220,), LDK715, 2, ST730, [732	STPW12	

Note: * is used as a wildcard character for related part number

Topology example



Software tools

eDesignSuite is a comprehensive easy-to-use design aid tool supporting a wide range of ST products



eDesignSuite - power management design center

eDesignSuite is a comprehensive and flexible suite of design aid utilities and engineering tools that streamlines development of winning solutions with a wide range of ST products meeting user application requirements. Explore the advanced features of our power management design center, an on-line design tool that smartly helps designers of power management systems and subsystems accelerating the engineering development process (select, evaluate, refine, and prototype) for a large and growing number of ICs and discrete devices in our broad portfolio. The software tool supports a variety of switching power converters in power supply, digital power, LED lighting, and battery charger applications, simplifying the design path from user specification to circuit analysis and customization. The main features of the tool are automatic proposal for complete solution or fully customizable design, fully annotated and interactive schematics, complete and interactive bill of materials, main current and voltage simulations, efficiency curves, Bode stability and power-loss data, and fully interactive transformer design.

POWER SUPPLY DESIGN TOOL

type, and by product

Supports various PCB

configurations

LED LIGHTING DESIGN TOOL

- SMPS design, by topology, by Handles AC-DC and DC-DC design in common topologies • PFC design with analog
 - Displays interactive and annotated schematic
 - Provides current/voltage graphs, Bode plots, efficiency curves and



eDSim is a fast and powerful electrical simulation tool for SMPS and analog ICs integrated in the eDesignSuite tool. It features enhanced accuracy and higher convergence speed for SMPS, enabling a simulation time 10-50x faster than the classic analog SPICE simulat Design your analog circuit using the eDesignSuite engine, display a preview with full annotated schematic and BOM, and then run the electrical simulation through eDSim to get fast and accurate simulations and reliable design validation, thus reducing the effort a risks related to hardware prototyping. With the eDSim tool, you can also create your schematic from scratch using ST models or simulat vour SMPS and analog ICs from a list of predefined ST application schematics-test benches, that you can partially modify according to your needs.



DIGITAL POWER WORKBENCH

- Provides a step-by-step optimized design of power section and control loop
- Generates the STM32Cube embedded software package for custom applications and allows firmware project generation. compatible with multiple STM32 IDEs

POWER TREE DESIGNER

- Characterize each node in the tree
- Check for consistency
- Design each individual node

	_	
d I		
tors.		
Ind		
te	1 - representation	and a second
2		

Products

lasterGa

GALLIUM NITRIDE (GaN) POWER ICs and discrete

Integrated smart GaNs - MASTERGAN

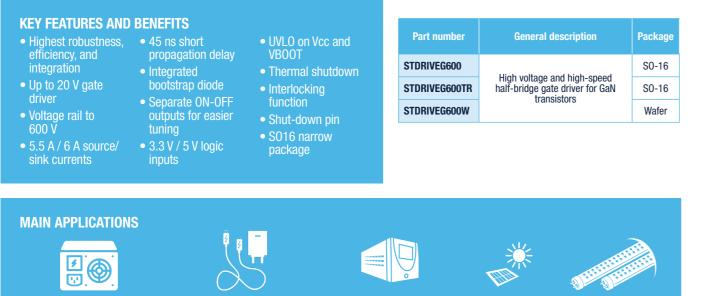
Gallium nitride (GaN) is revolutionizing the power engineering world by enabling higher speed, efficiency, and power density than ever before possible with silicon MOSFETs. Integrating GaN transistors and gate drivers, our advanced MASTERGAN system-in-package offer high efficiency due to their optimized gate drive layout, high power density, and increased switching frequency due to minimal parasitic effects, translating in a number of benefits for fast chargers, USB PD adapters, LED lighting drivers, TV power supplies, and server/telecom power designs.

KEY FEATURES AND E • QFN 9 x 9 x 1 mm package	BENEFITS • Accurate internal timing match	Part number	General description	Output current max (A) @25 °C	High side R _{ps(on)} (mΩ)	Low side R _{DS(on)} (mΩ)	Supported topologies	
Embedded gate	Interlocking function	MASTERGAN1		10	150	150	Resonant, ACF	
driver easily supplied by the integrated	 -40 to 125 °C operating 	MASTERGAN2		6.5	225	150	ACF	
bootstrap diode	temperature range	MASTERGAN3	High power density 600 V	4	450	225	ACF	
 Overtemperature protection Extended 3.3 to 15 V input range with hysteresis and pull-down High switching frequency >1 MHz No investment to learn GaN required Fast time-to-market 	frequency >1 MHz • No investment to	frequency >1 MHz	MASTERGAN4	half-bridge high voltage driver with two 650 V	6.5	225	225	Resonant, ACF, inverse buck
		MASTERGAN5	enhancement mode GaN HEMT	4	450	450	Resonant, ACF	
	MASTERGAN1L		10	150	150	Resonant, ACF		
		MASTERGAN4L		10	225	225	Resonant, ACF	

STDRIVE GaN drivers - STDRIVEG600

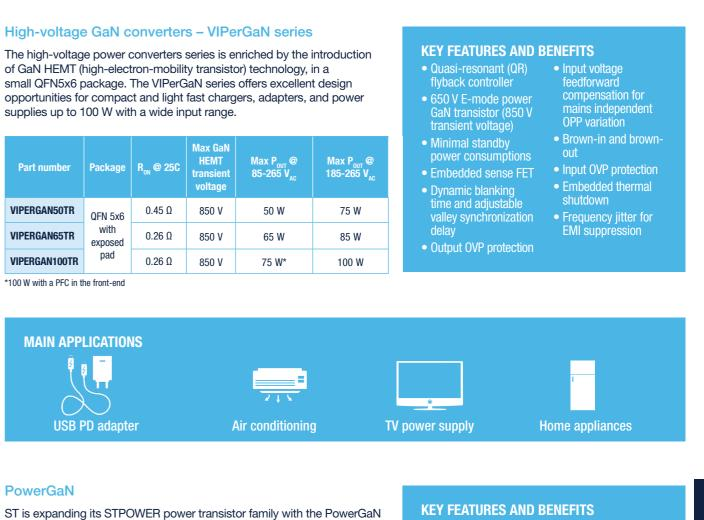
SMPS

The GaN driver devices are 600 V half-bridge gate drivers for enhancement mode GaN FETs or N-channel power MOSFETs. This single chip with integrated bootstrap diode allows designers to implement GaN performance advantages and simplify design and bill-of-material requirements at the same time.



of GaN HEMT (high-electron-mobility transistor) technology, in a small QFN5x6 package. The VIPerGaN series offers excellent design supplies up to 100 W with a wide input range.

Part number	Package	R _{on} @ 25C	Max GaN HEMT transient voltage	Max P _{our} @ 85-265 V _{ac}	Max P _o 185-26	
VIPERGAN50TR	QFN 5x6	0.45 Ω	850 V	50 W	75 V	
VIPERGAN65TR	with exposed	0.26 Ω	850 V	65 W	85 V	
VIPERGAN100TR	pad	0.26 Ω	850 V	75 W*	100	



PowerGaN

G-HEMT (intrinsically normally-off devices). gallium nitride (GaN) is a wide-bandgap semiconductor material capable of supporting higher voltages than traditional silicon without compromising on-resistance and thus reducing conduction losses. Products developed in gallium nitride technology can be switched much more efficiently, resulting in significant switching loss reduction. These devices feature higher frequency operation with improved power density to allow the reduction of the size of passive components in power conversion applications.

Part number	VDS	RDS(on) max	ID	Series
SGT65R65AL	650 V	65 mΩ	25 A	G-HEMT
SGT120R65AL	650 V	120 mΩ	15 A	G-HEMT

MAIN APPLICATIONS Smart chargers and adapters



Server and telecom

USB PD Adapter

UPS

LED lighting

Solar

58

- Better figure-of-merit (RDS xQG) vs silicon
- Low capacitances
- Unbeatable recovery charge Qrr
- Vey low parasitic inductance package technology
- Reduced conduction losses
- Excellent efficiency in hard switching--high frequency topologies
- Reduced power losses and passive device size



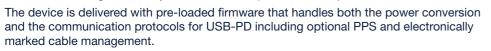



Led lighting

AC-DC CONVERSION ICs

ST-ONE all-in-one digital controller for USB-PD adapters

ST-ONE (single USB port) and ST-ONEMP (multiple USB port) are the world's first digital controllers embedding ARM Cortex M0+ core, an offline programmable controller with synchronous rectification, and USB PD PHY in a single package. Such a system is specifically designed to control ZVS non-complementary active clamp flyback converters to create high-power-density chargers and adapters with USB-PD interface. The device includes an active clamp flyback controller and its HV startup on the primary side, a microcontroller, and all the peripherals required to control the conversion and the USB-PD communication on the secondary side. The two sides are connected through an embedded galvanically isolated dual communication channel. By using a novel non-complementary control technique and specifically designed power modes, the device enables high efficiency and low no load power consumption.







KEY FEATURES AND BENEFITS

- All-in-one digital controller for USB-PD chargers up to 100 W
- ZVS active clamp flyback + synchronous rectification • USB-PD 3.1 PPS interface and
- integrated 24 V USB-PD PHY
- >94 % peak efficiency soft switching topology
- >1 Mhz operation with MasterGaN and planar transformers
- Small weight and size solution with >30 W/inch3 power density
- 32bit Cortex M0+ core with 64 kB
- embedded flash memory
- >6.4 kV reinforced galvanically isolated dual communication channel



ST high-voltage AC-DC converters combine an advanced pulse width modulation (PWM) controller with a high-voltage power MOSFET in a single package. This makes them ideally suited for offline switch mode power supplies (SMPS) with output power from a few watts to a few tens of watts.

The VIPerPlus series (VIPer0P, VIPer122, VIPer222, and VIPer*1, VIPer*5, VIPer*6, VIPer*7, VIPer*8 families) features an 800 V avalanche-rugged power MOSFET and leading-edge PWM controller and consumes less than 4 mW for VIPer0P, 10 mW for VIPer*1 and 30 mW in standby for the others. It also comes with the largest choice of protection schemes and supports different topologies. The VIPer26K belongs to VIPer*6 family and integrates a 1050 V avalanche-rugged power MOSFET, suitable for cost effective 1-phase/3-phases smart meters, industrial systems, and lighting power supplies.

The Altair series has a built-in 800/900 V avalanche-rugged power MOSFET and a PWM controller specifically designed to work in constant-current/constant-voltage primary-side regulation (PSR-CC/CV). It offers opto-less implementation, thus significantly reducing component count.

1050 V	10 W	VIPer26K		
900 V	7 W	Altair04		
	Up to 18 W	VIPer01-11-31		
	6 W	VIPerOP		
800 V		VIPer06-16-26		
000 V	Up to 15 W	VIPer17-27-37		
	Up to 15 W	VIPer28-38		
		VIPer25-35		
730 V	Up to 8 W	VIPer122-222		

Flyback Primary side regi	ulation	Flyback Secondary side r	egulation
VIPer01-11-31	VIPer122-222	VIPer01-11-31	VIPer122
VIPer26K	VIPer06-16-26	VIPer26K	VIPer06-1
Altair04-05	VIPer0P	VIPer27-37	VIPerC

MAIN APPLICATIONS









Smartphone AC chargers

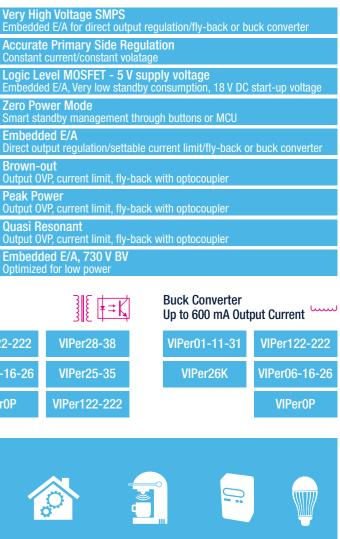


and desktops

Power adapter for laptops Wall plug USB-C chargers

www.st.com/ac-dc-converters www.st.com/pfc-controllers

Note: * is used as a wildcard character for related part number

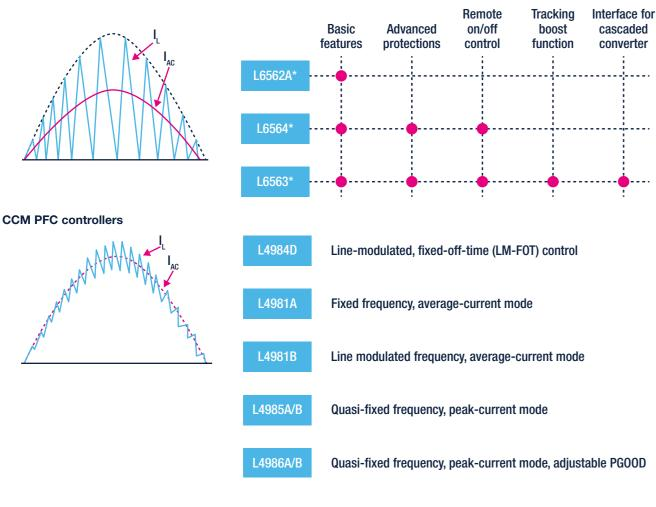


PFC controllers

ST power factor correction (PFC) controllers operate in transition mode (TM, suitable for P ≤250 W) and continuous current mode (CCM, suitable for P >250 W), and are suitable for wide-range-mains operation.

These devices embed advanced protection features, which make the SMPS more robust and compact, requiring fewer external components. These features include output overvoltage, brown-out, feedback disconnection, and boost inductor saturation protection. The high-voltage start-up capability present in the L6564H and L6563H helps improve the SMPS standby efficiency in systems that do not include an auxiliary power supply.

TM PFC controllers



MAIN APPLICATIONS



Adapters and TVs L6562A*, L6563*, L6564, L4985, L4986



Commercial and street lighting L6562A*, L6563*, L6564* L4985, L4986, L4981*, L4984D



Desktop PCs and Server L4985, L4986, L4981*. L4984D

www.st.com/ac-dc-converters www.st.com/pfc-controllers

PWM and resonant controllers

ST portfolio of advanced controllers includes a variety of primary controllers intended to fit high-performance applications. Very high efficiency is achieved with single-ended topologies at a fixed switching frequency or with quasi-resonant operation. The new STCH03 offline constant-current primary-side regulation controller (PSR-CC) guarantees very low power consumption at no load condition. For high-power, high-current applications, ST offers controllers for half-bridge resonant and asymmetrical half-bridge topologies. The STCMB1 and STNRG011 combo controllers with high-voltage start-up, Xcap discharge circuit, and PFC and resonant driving stages, guarantee high performance and high integration with a smaller pinout. The new STNRG012 is specifically designed to support LED lighting and industrial applications requiring DC source management, with additional THD optimizer function.

Flyback controllers

STCH03

- Offline quasi-resonant controller in SO-8 package
- Constant-current primary-side regulation mode (PSR-CC) or constant-voltage regulation with optocoupler
- Advanced burst mode operation (< 10 mW consumption @ no load)
- UVP, autorestart/latched OVP and internal OTP
- 650 V HV start up

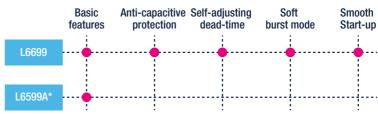
L6566*

- Offline fixed-frequency or quasi-resonant controllers
- Suited for SMPS with PFC front-end (A version)
- Suited for SMPS with 3-phase mains (BH version)
- 700 V start up (A/B version), 840 V start up (BH version)
- Brownout protection

L6565

- Offline guasi-resonant controller
- Constant power vs mains change
- Ultra-low start-up current

HB-LLC resonant controllers









Tablets and smartphones L6565, L6566*, STCH03

Laptops L6565, L6566*, STCH03, STCMB1

Note: * is used as a wildcard character for related part number

Analog combo controller (PFC+LLC/LCC)

STCMB1

- 800 V start-up voltage
- Embedded X-cap discharge circuit
- Transition Mode (TM) PFC control method
- Enhanced fixed on time TM PFC controller
- Self-adjusting dead-time and anticapacitive mode for LLC
- Time-shift control of resonant half-bridge

Asymmetrical half-bridge controller

- PFC interface
- Brown out
- 700 V start-up voltage





High-power adapters and TVs L6565, L6566*; L6599A*. L6699. STCMB1



Desktop PCs, commercial, and street lighting L6599A*. L6699. STCMB1


www.st.com/ac-dc-converters www.st.com/pwm-controllers www.st.com/resonant-controllers

Synchronous rectification controllers

Synchronous rectifiers are used to drive power MOSFETs that replace the rectification diodes in the secondary side of SMPS, thus providing high efficiency especially in low-output-voltage, high-current power supplies.

The product portfolio supports the most common flyback and LLC resonant topologies. The main benefits include high efficiency, space saving, cost reduction, and high reliability.

SR controllers for flyback



* A and B for logic level MOSFETs or GANs, C and D for standard level MOSFETs A and C with turn off delay of 25ms, B and D with turn off delay of 150 ms

SR controllers for LLC resonant

	Basic features	Matched turnoff threshold	Auto-compensation of parasitic inductance	Reduced adaptive turn-on delay	Reduced masking time "current inversion comparator"
SRK20	000A				
SRK2	001				
SBK20	010				
JIII					1

MAIN APPLICATIONS



High-power adapters and TVs SRK1000, SRK1001, SRK1004



www.st.com/ac-dc-converters www.st.com/synchronous-rectification-controllers

SYNCHRONOUS

RECTIFICATION

Better thermal

performance

• Improved efficiency

• High power density

Increased reliability

BENEFITS

Signal conditioning

Signal conditioning devices include operational amplifiers and current sense amplifiers. These devices enable accurate and fast current measurement in power supplies. Comparators are also very powerful allies of the power supply designer to implement protection features such as over-temperature, over-current, and over/under voltage.

Operational amplifiers

TSZ181, TSZ182

- Operating voltage 2.2 to 5.5 V
- 5 V zero-drift amplifier
- Input offset voltage 25 µV max
- Temperature up to 175 °C
- · Gain bandwidth 3 MHz

TSV772/TSV782

- Operating voltage 2.0 to 5.5 V
- Rail-to-rail input and output
- Vio max 200 µV
- Gain bandwidth 20/30 MHz

Current sense amplifiers

TSC103

- Operating voltage 2.9 to 70 V

Operating voltage 2.2 to 5.5 V

- 36 V amplifier
- Gain bandwidth 6 MHz (unity gain
- stable) or 22 MHz

TSV791/2

- - · Rail-to-rail input and output
 - Vio max 200 µV
 - Gain bandwidth 50 MHz

TSC200

TSC21*

Bi-directional

x500 x1000

• Gain error 1% max

- Surviving voltage on shunt -16 to 75 V
- Amplification gain x50 x100
- Package TSSOP8, SO8

TSC2010/1/2

- Bi-directional
- Operating voltage 20 to 70 V
- Amplification gain x20 x60 x100
- Offset voltage ± 200 µV max
- 2.7 to 5.5 V supply voltage
- Gain error 0.3% max
- Packages MiniSO8 SO8

Comparators

TS3021, TS3022

- Propagation delay 38 ns
- Low current consumption: 73 μA
- Rail-to-rail inputs
- Push-pull outputs
- Supply operation from 1.8 to 5 V

MAIN APPLICATIONS



charger transmitters

- Rail-to-rail inputs
- Push-pull outputs

TS3011



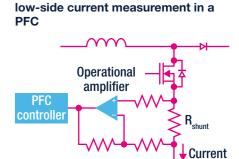


(TSB71) and 2.7 to 36 V (TSB719)

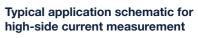
• Input offset voltage 300 µV max

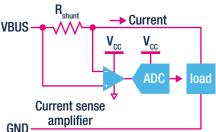
• Operating voltage 1.8 to 5.5 V

• Operating voltage -16 to 80 V Amplification gain x20 • Comparator +Vref embedded • Package SO8, MiniSO8



Typical application schematic for





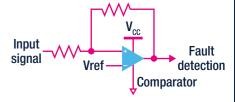
 Operating voltage -0.3 to 26 V Amplification gain x50 x75 x100 x200

• Offset voltage ±35 µV max

• Packages QFN10, SC70-6

Typical application schematic for fault detection using a non-inverting comparator, with hysteresis

 Propagation delay 8 ns Low current consumption 470 µA







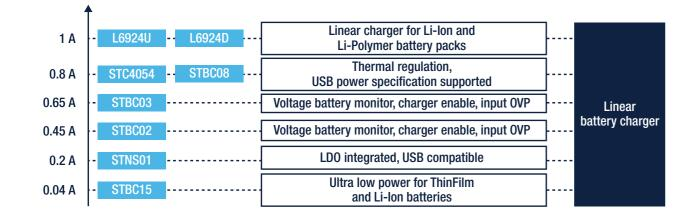
www.st.com/opamps www.st.com/current-sense-amplifiers www.st.com/comparators

BATTERY MANAGEMENT ICs

Battery chargers and battery monitoring ICs

ST battery chargers are specifically designed for the portable and mobile markets and add value to new designs by minimizing power consumption and reducing the space on the PCB. These products offer charge currents from as little as 10 mA up to 1.0 A and can be used for any rechargeable lithium-ion and Li-Polymer battery. Using very simple topologies, some of these devices also feature a power-path function, offering instant-on operation and thermal regulation according to the JEITA international standard.

Battery chargers



- STBC02/ STBC03
- Embed a linear battery charger, a 150 mA LDO, 2 SPDT load switches and a protection circuit module
- STBC02 embeds a smart reset/watchdog and a single wire interface for IC control
- Use a CC/CV algorithm with programmable (only STBC02) fast charge, precharge, and termination current
- STBC15
- Microbatteries charging and peak of load control
 - Charging current up to 40 mA (set by dedicated pins)
 - 250 nA quiescent current

• Multiple floating voltages management (4.0 to 4.4 V) set by digital pins.

FUEL GAUGE ICS MAIN BENEFITS

charge no need for shunt resistor

• 3% accuracy of battery state of

Accurate estimation of battery

state of charge at power-up

Reliable battery swap detection

• SoH and impedance tracking with

OptimGauge+ algorithm (ST IP)

• Charger enable and system reset

control for accurate OCV reading

• Shelf mode 4 nA

ST battery fuel gauge ICs can be located in the battery pack or in the handheld device and integrate functions to monitor the battery voltage, current, and temperature. Using a built-in Coulomb counter, these fuel gauge ICs calculate battery charge and store the data in 16-bit register resolution for retrieval by the system controller. Access is via an industry-standard I2C interface, enabling the controller to create an accurate graphical representation of the remaining batteryoperating time.

- STC3115
- OptimGauge algorithm for STC3115
- OptimGauge+ algorithm for SCT3117

Programmable low battery alarm

- Coulomb counter and voltage gas gauge operations
- STC3117
- Internal temperature sensor

MAIN APPLICATIONS





L6924U, STC4054, STBCFG01

Fitness



STNS01, STBC02, STBC03 STBCFG01, STC3115, SCT3117

Wireless charging ICs

ST fully covers wireless charging applications with dedicated ICs for both transmitter and receiver. The STWBC, compatible with Qi standard, and the STWBC86 dedicated to wearable applications, make up the ST wireless power transmitters (Tx) family. The receiver family (Rx) consists of the STWLC38 dedicated to Qi compliant consumer applications, the STWLC86, and the STWLC98 for higher power applications.

Wireless charger transmitter ICs

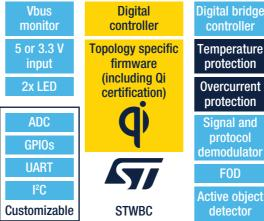
STWBC2-H STWBC86

STWBC2-HP

- Supports applications up to 70 W
- Qi 1.3 compatible
- Qi certified reference design with MP-A2 topology and supports MP-A22

STWBC86

- Optimized for standard Qi baseline power profile (BPP) applications for up to 5 W
- Monolithic solution with integrated full-bridge inverter
- Popular applications are not only Tx for public spaces like restaurants, offices, and airports, but also chargers for wearable and hearable devices



standby

MAIN APPLICATIONS



transmitters

STWBC2-HP, STWBC86



Smartphones, tablets. and laptops STWLC38, STWLC98, STWLC99, STWBC86, STWBC2-HP



- Overcurrent



Wireless charger receiver ICs

CТ	\ A / I	.C3	0
	vvi		η.
U 1		-00	•

STWLC98

STWLC99

STWLC38

- Qi 1.3 compatible
- Supports up to 15 W Rx for Qi extended power profile
- Supports up to 5 W Rx for Qi baseline power profile
- STWLC98/99
- Qi 1.3 compatible
- Supports up to 70 W (STWLC98) /100 W (STWLC98) Rx
- Supports up to 15 W (STWLC98) /25 W (STWLC99) in Tx mode (coil dependent)
- Embedded OS for Qi 1.3 standalone certification (STWLC98)
- Common features
- Industry leading efficiency
- Accurate foreign object detection (FOD)
- Best-in-class power consumption with smart

- Supports up to 5 W in Tx mode (coil dependent)
- ARC (adaptive rectifier configuration) mode for enhanced spatial freedom
- ARC (adaptive rectifier configuration) mode for enhanced spatial freedom
- ARM 32-bit Cortex[™]-M3 core up to 64 MHz (STWLC98)
- ARM 32-bit Cortex[™]-M0+ core up to 64 MHz (STWLC99)
- Optimized device size (STWLC98)
- GUI for run-time analysis, tuning and basic customization
- Firmware customization via API
- Robust device protection from over-voltage, over-current, and over-temperature events



Wireless applications STWLC98. STWLC99. STWBC2-HP

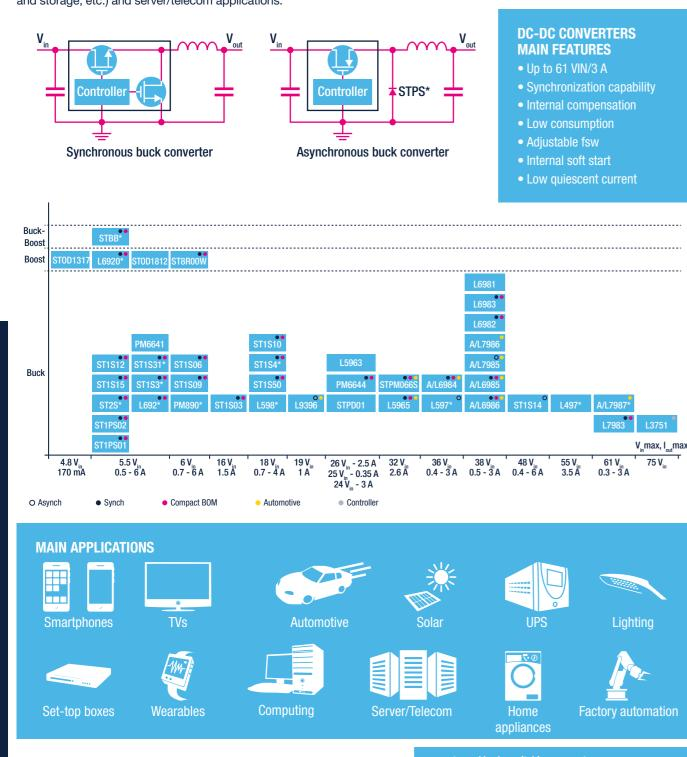


DC-DC SWITCHING CONVERSION ICs

DC-DC converters

ST offers a wide portfolio of monolithic DC-DC switching converters (i.e., controller and MOSFET in the same package). This broad portfolio of ICs consists of highly specialized products to meet every market requirement. High reliability and robustness for industrial (factory automation, UPS, solar, home appliances, lighting, etc.) and other high-voltage applications. High efficiency at any load and a high level of performance for consumer (smartphones, digital cameras, portable fitness devices, LED TVs, set top boxes, Blue-ray players, computer, and storage, etc.) and server/telecom applications.





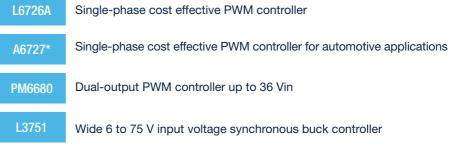
Note: * is used as a wildcard character for related part number

www.st.com/dc-dc-switching-converters

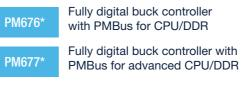
DC-DC controllers

ST offers a wide portfolio of DC-DC switching controllers for server and telecom applications according to market requirements: single-phase controllers with embedded drivers, advanced single-phase controllers with embedded non-volatile memory (NVM), and our newest controllers with or without SPS (Smart power stage) compatibility, as well as multiphase digital controllers for CPU and DDR memory power supplies. The newest L3751 controller ensures high reliability in industrial applications with high Vdrop and robotics with potential high voltage spikes due to inductive loads

Single-phase Buck controllers



Multi-phase Buck controllers

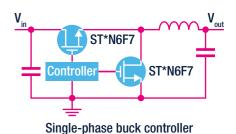


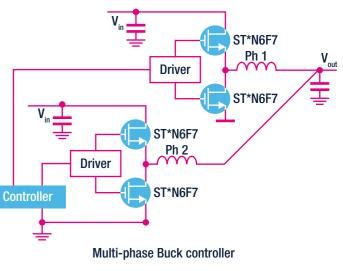
Single-phase buck-boost controller

STPM802

Single-phase synchronous buck-boost controller









www.st.com/dc-dc-switching-converters www.st.com/single-phase-controllers www.st.com/multi-phase-controllers

Highly integrated power management IC for micro-processor units

STPMIC1, a high performance fully integrated power management IC, is the ideal companion chip of the **STM32MP1 microprocessor** series, being also optimized for power applications requiring low power and high efficiency. The STPMIC1 integrates buck and boost converters, linear regulators with sink/source capability, power switches specifically designed to supply all required power rails for the STM32MP1 and for other components on the board such as DDR, flash memory, Wi-Fi, and Bluetooth connectivity ICs, providing a total system solution.

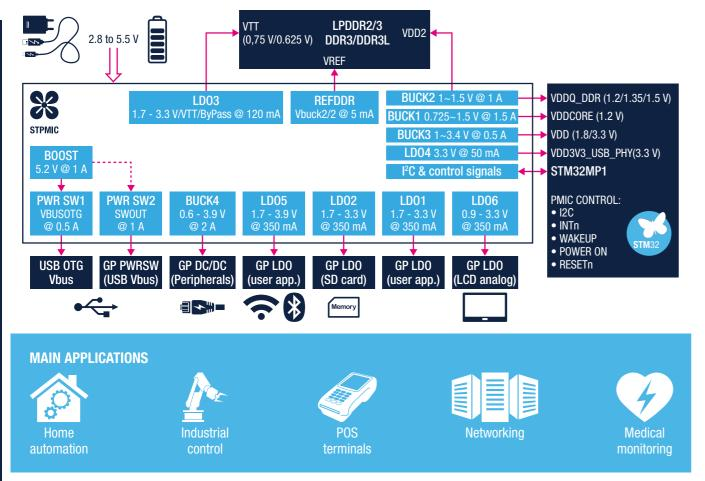


STPMIC1 versions

	5 V power supply application		Battery power supply application		Custom application, no output turned ON		5 V power supply application		Battery power supply application	
	STPMIC1A		STPMIC1B		STPMIC1C		STPMIC1D		STPMIC1E	
	Default output voltage (V)	Rank	Default output voltage (V)	Rank	Default output voltage (V)	Rank	Default output voltage (V)	Rank	Default output voltage (V)	Rank
LD01	1.8	0	1.8	0	1.8	0	1.8	0	1.8	0
LD02	1.8	0	2.9	2	1.8	0	1.8	0	1.8	0
LD03	1.8	0	1.8	0	1.8	0	1.8	0	1.8	0
LD04	3.3	3	3.3	3	3.3	0	3.3	3	3.3	3
LD05	2.9	2	2.9	2	1.8	0	3.3	2	2.9	2
LD06	1.0	0	1.0	0	1.0	0	1.0	0	1.0	0
REFDDR	0.55	0	0.55	0	0.55	0	0.55	0	0.55	0
BOOST	5.2	N/A	5.2	N/A	5.2	N/A	5.2	N/A	5.2	N/A
BUCK1	1.2	2	1.2	2	1.1	0	1.2	3	1.2	3
BUCK2	1.1	0	1.1	0	1.1	0	1.1	0	1.1	0
BUCK3	3.3	1	1.8	1	1.2	0	3.3	1	1.8	1
BUCK4	3.3	2	3.3	2	1.15	0	1.2	2	1.2	2

Rank = 0: rail not autom. turned ON Rank = 2: rail autom. turned ON after further 3 ms Rank = 1: rail autom. turned ON after 7 ms Rank = 3: rail autom. turned ON after further 3 ms

STPMIC1 and STM32MP1



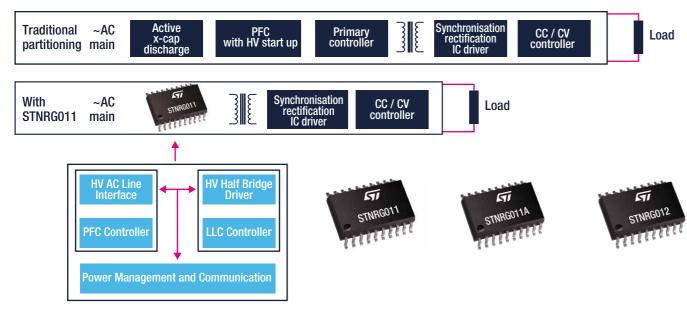


DIGITAL POWER CONTROLLERS AND MICROCONTROLLERS

STNRG digital power controllers

The high level of integration of today's latest features and functions make STNRG011, STNRG11A, and STNRG012 ideal for SMPS and lighting applications required to comply with the most stringent energy-saving regulations and guarantees high reliability, safety, and BOM optimization. Configurable through an intuitive GUI, ST STNRG digital controllers provide high-end performance and flexibility and do not require any firmware implementation. All the key application parameters of the device are stored in an internal NVM, allowing wide configurability and calibration.

Simplified 2-stage digital SMPS design with high performance and low component count



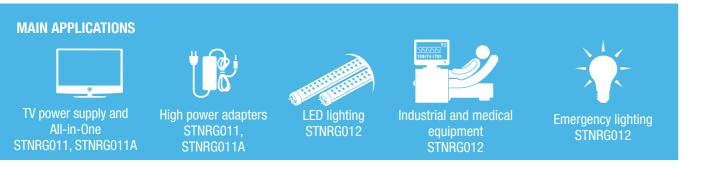
Multi-mode digital combo controller (PFC+LLC/LCC)

STNRG011 STNRG011A STNRG012

- Onboard 800 V startup circuit, line sense and X-cap discharge compliant with IEC 62368-1, for reduced standby power (STNRG011 only)
- DC source management with no X-cap discharge (STNRG012 only)
- THD optimizer for LED lighting applications (STNRG012 only)
- Enhanced fixed on time multi-mode TM PFC controller

- Time-shift control of resonant half-bridge
- ROM memory for SW digital algorithms
- NVM memory for programmable key application parameters
- Advanced OLP over load management (STNRG011A only)





Microcontrollers for digital power

The 32-bit microcontrollers most suitable for power management applications are the STM32F334 and the STM32G474 MCU from the mixed-signal STM32F3 series and STM32G4 series, the STM32H743 MCU from the high performance STM32H7 series, and those of the entry-level STM32G0 series.

The STM32G0 series has a 32-bit ARM[®] Cortex[®]-M0+ core (with MPU) running at 64 MHz, and is well suited for cost-sensitive applications. STM32G0 MCUs combine real-time performance, low-power operation, and the advanced architecture and peripherals of the STM32 platform.

The STM32F3 series MCU combines a 32-bit ARM[®] Cortex[®]-M4 core (with FPU and DSP instructions) running at 72 MHz with a high-resolution timer and complex waveform builder plus event handler.

The STM32G4 series with 32-bit ARM[®] Cortex[®]-M4 core running at 170 MHz continues the STM32F3 series, keeping leadership in analog, leading to cost reduction at the application level and a simplification of the application design.

Finally, the STM32H7 series has a 32-bit ARM[®] dual core Cortex[®]-M7 + Cortex[®]-M4 (480 MHz + 240 MHz) or single-core Cortex®-M7 (480 MHz) with precision FPU, DSP, and advanced MPU.

STM32 F3, G4, and H7 series contain a flexible high-resolution timer to generate highly accurate pulse-width modulated (PWM) signals for stable control of switched-mode power circuits.

These MCUs specifically address digital power conversion applications, such as digital switched-mode power supplies, lighting, welding, solar, wireless charging, motor control, and much more.

STM32G0

- Cortex[®]-M0 core
- Very low power consumption
- Timer frequency up to 128 Mhz resolution (8 ns)
- High-speed ADCs for precise and accurate control
- . More RAM for flash: up to 36 KB SRAM for 128 KB and 64 KB flash memory

STM32F334

- Cortex[®]-M4 core
- High resolution timer V1 (217 ps resolution) with waveform builder and event handler
- 12-bit ADCs up 2.5 Msps conversion time
- Built-in analog peripherals for signal conditioning and protection (25 ns from fault input to PWM stop)

STM32G474

- Cortex[®]-M4 core
- High resolution timer V2 (184 ps resolution) with waveform builder and event handler

STM32H743

- 480 MHz
- High resolution timer V1 (2.1 ns) resolution) for real time control
- High-speed ADCs for precise and accurate control (3.6 Msps)

- Mathematical accelerator, digital SMPS power factor correction
- High-speed ADCs for precise and accurate control (4 Msps)

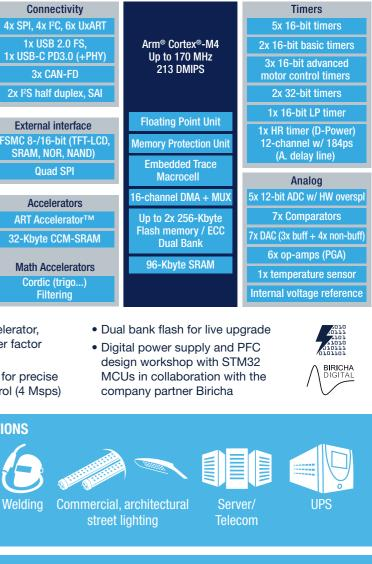
MAIN APPLICATIONS



distribution

• Cortex[®]-M7 core • High performance up to

STM32G474 block diagram



www.st.com/stm32

Automotive microcontrollers for in-car digital power

SPC5 automotive microcontrollers are suited for in-car digital power applications, such as traction inverters, on-board chargers, bidirectional DC-DC, and battery management systems.

SPC58 E-line combines real-time behavior with ISO26262 ASIL-D safety.

The embedded hardware security module (HSM) ensures protection against cyber security attacks. The generic time module (GTM) completes the peripheral set by delivering a high-performance timer, synchronization units, embedded hardware DPLL, and micro-cores.

SPC58 chorus family provides a connected, secure, and scalable platform delivering a wide range of communication interfaces and low-power capabilities to complete the in-car connectivity needs.

SPC5	SPC58 E Line
Core	Triple 3x e200z4d @ 180 MHz
eFlash Code	4 MB to 6 MB
Timers	GTM3
Safety	ASIL-D
Advanced networking	8x CAN-FD FlexRay 2x Ethernet
Security	HSM medium
ADC	5x 12 bit (SAR) 3x 10 bit (SAR) 6x 16 bit (SigmaDelta)
High temperature support (165 Tj)	Qualified



AUTODEVKIT AUTOMOTIVE DEVELOPMENT KIT ENABLES FASTER ECU PROTOTYPING

AutoDevKit is a fast-growing toolset for automotive and transportation application development. It allows design engineers to quickly and easily prototype with hardware, firmware, and software, and includes extensive community support.

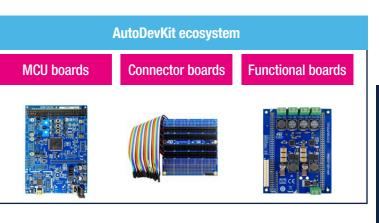
Our ecosystem offers a wide selection of automotive MCUs and devices covering several automotive applications:

- BMS
- Delivery/logistic robots
- Al on standard MCUs
- Internal and external lighting
- Power distribution
- Audio generation and AVAS
- Motor control: door control, side mirror, tailgate, seat adjustment
- HVAC, ventilation, air quality
- USB Type-C power delivery

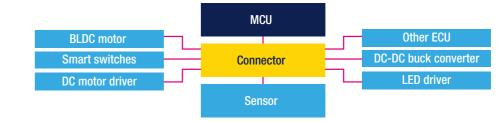
Once the MCU platform and the functions needed for the application have been selected, the developer can customize existing demo codes using high-level programming, without needing to deal with complex technical details. Automatic pin configuration and a visual procedure enable easy board assembly with the correct wiring, and the embedded debug allows quick prototyping.

The AutoDevKit ecosystem includes:

- MCU discovery and functional boards
- System solution and demonstrators
- STSW software



Solution/demonstrator KIT



MCU + connector + functional boards

Find out more at www.st.com/autodevkit Software download www.st.com/autodevkitsw





Community







DIODES AND RECTIFIERS

ST Schottky and Ultrafast diode portfolio includes 650 to 1200 V SiC and 45 to 100 V field-effect rectifier diodes (FERD), ensuring that designers can take advantage of the very latest technologies to develop cost-efficient, high-efficiency converter/inverter solutions. Depending on the targeted application and its voltage, developers can choose from a wide range of devices to ensure the best compromise in terms of forward voltage drop (VF) and leakage current (IR) as well as other characteristics.

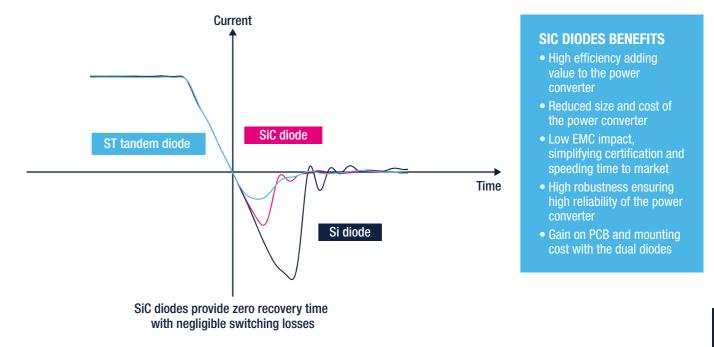


SiC diodes

In addition to ensuring compliance with today's most stringent energy efficiency regulations (energy Star, 80Plus, and European efficiency), ST silicon carbide diodes feature four times better dynamic characteristics with 15% less forward voltage (VF) than standard silicon diodes. Silicon carbide diodes belong to the STPOWER family.

The efficiency and robustness of solar inverters, motor drives, uninterruptible power supplies, and circuits in electrical vehicles are therefore greatly improved by the use of silicon carbide (SiC) diodes.

ST proposes a 600 to 1200 V range with single and dual diodes in packages ranging from DPAK to TO-247, including the ceramic insulated TO-220 and the slim and compact PowerFLAT 8x8 featuring excellent thermal performance and representing, the new standard for high-voltage (HV) surface-mount (SMD) packages and available for 650 V SiC diodes from 4 to 10 A.



650 V SiC diodes in insulated TO-220 packages: the solution to speed production

STPSC*065	STPSC*H12

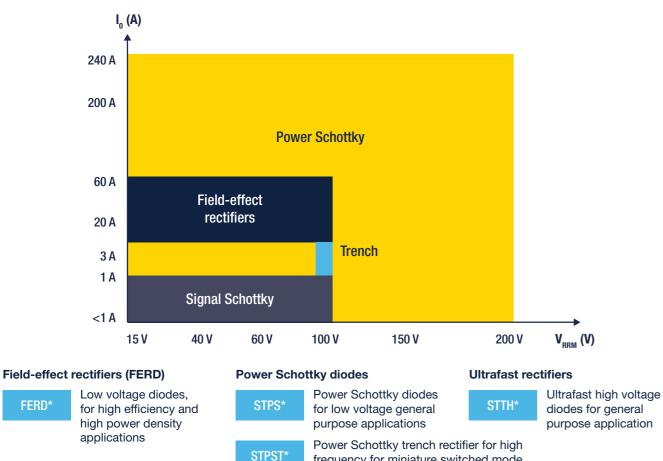
- 650 V (STPSCx065)
- 1200 V (STPSC*H12)
- 2 available trade-offs, low VF and high surge

STPST Trench diodes

The trench diode design perpetuates the ST move towards ever increasing compactness in power systems. It covers applications from tiny appliance adaptors (STPST8H100SF takes a mere 30 mm² footprint) to automotive power actuators (-SFY suffix for this 8 Amps). Together with the D2PAK and PSMC surface mount power housing, the slimmer 1 mm SOD123Flat, SOF128Flat, and SMB Flat packages give access to the newer, leaner circuit modules.



Note: * is used as a wildcard character for related part number

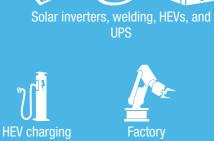




FERD*







power supplies



frequency for miniature switched mode



Residential, commercial,

architectural, and street lighting

www.st.com/schottky www.st.com/ultrafast-rectifiers www.st.com/field-effect-rectifier-diodes

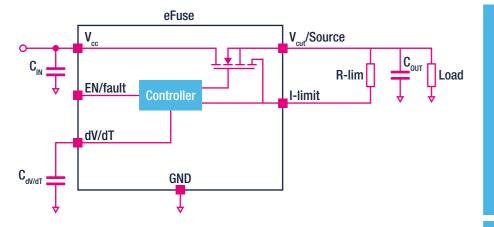
Note: * is used as a wildcard character for related part number

eFuses AND HOT-SWAP ICs

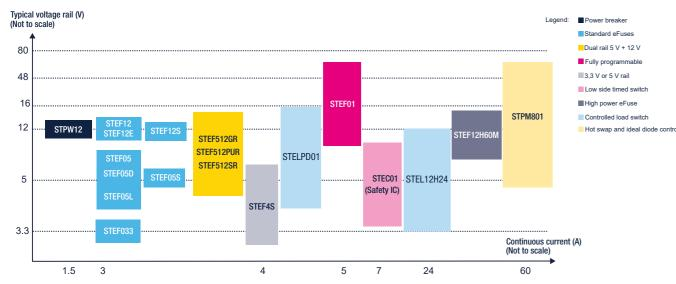
eFuses

eFuses are electronic fuses that can replace larger conventional fuses or other protections, reducing ownership costs in production and in the field.

Unlike fuses, they offer complete and flexible management of the fault (overcurrent/overvoltage) without requiring replacement after actuation. They thus help improve equipment uptime and availability, and also reduce maintenance costs and false returns. Compared to traditional protection devices, these new electronic fuses enable versatile and simple programming of protection parameters such as overcurrent threshold and start-up time.



eFuses, a smart offer for a lots applications



MAIN APPLICATIONS



Home appliances STEF05, STEF01, STEF12, STEF12S



Server and data storage STEF033, STEF05, STEF05L STEF4S, STEF12, STEF05S, STEF12S, STEF512, STEF512SR, STEL12H24



USB connections STEF05, STEF05L STEF05S, STELPD01



Factory automation STEF12, STEF12S STELPD01



STEF12S

eFuse

eFuse MAIN FEATURES

• Do not degrade or require

replacement after a trip event

Programmable over-current

protection and turn-on time

Latched or autoretry function

• Over-temperature protection

• Internal undervoltage lockout

• Integrated power device

Overvoltage clamp

www.st.com/efuse

MAIN APPLICATIONS





Power breakers

Connected in series to the power rail, ST power breakers are able to disconnect the electronic circuitry when power consumption exceeds the programmed limit. When this happens, the device automatically opens the integrated power switch, disconnecting the load, and notifies the remote monitoring feature.

The STPW programmable electronic power breaker family provides a convenient and integrated solution for quickly and safely disconnecting a faulty load from a 12 V bus.

Inserted between the power rail and the load, STPW power breakers contain a low-resistance (50 mΩ) power switch and precision circuitry for sensing the load power. If the user-programmed limit is exceeded, the switch turns off and a signal on the dedicated monitor/fault pin informs the host system. In normal operation, this output presents an analog voltage proportional to the load power to permit continuous monitoring.

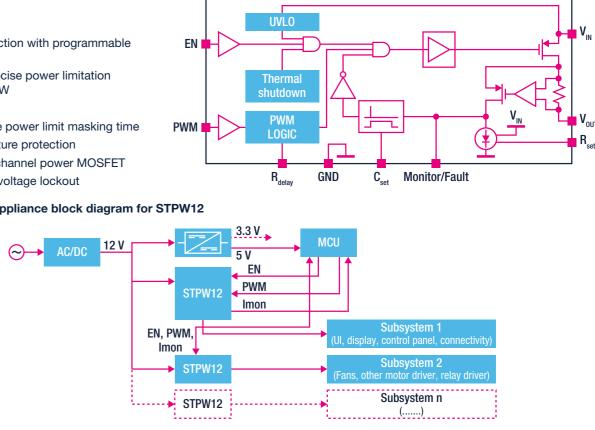
Also featuring built-in auto-restart after a user-adjustable delay and programmable PWM masking time to prevent protection triggering by inrush current, the STPW family simplifies design for safety and eases certification for standards such as the UL 60730 specifications for abnormal operation. This integrated solution effectively replaces discrete circuitry or a combination of ICs such as a current-sense amplifier or a hot-swap controller plus MOSFET switches, by offering improved accuracy and saving board space and bill of materials for each load protected.

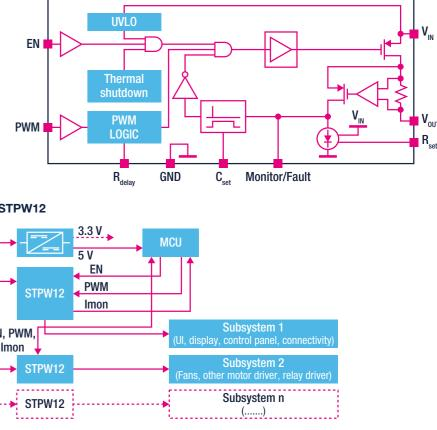
Power breakers

STPW12

- Auto-retry function with programmable delay
- Adjustable precise power limitation from 11 to 16 W
- 12 V rails
- Programmable power limit masking time
- Over-temperature protection
- Integrated N-channel power MOSFET
- Internal undervoltage lockout

Typical home appliance block diagram for STPW12





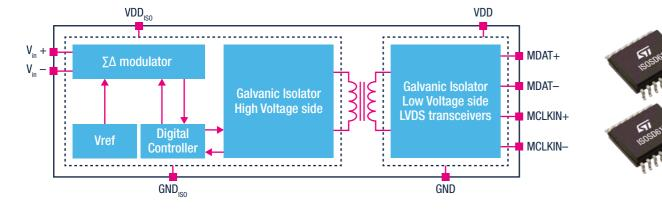




GALVANIC ISOLATED SIGMA-DELTA ADC

The galvanically isolated **ISOSD61/ISOSD61L** second order Sigma-Delta modulator, based on the highly successful ST transformer coupling technology, is available in the single-ended (**ISOSD61**) and differential (**ISOSD61L**) signaling versions. It converts analog input signals into high-speed single-bit digital data streams, from which analog information can be recovered by a low-pass filter and further processed by a host controller. The modulator protects the output peripheral interface with a galvanic isolation barrier that separates low and high voltage domains and blocks stray currents between different grounds. The silicon-based isolation technology offers a number of advantages over traditional opto-coupling, including significantly lower power consumption, higher data transfer rates, and greater reliability for longer device lifetime, and over hall-effect sensors in terms of accuracy, noise rejection, latency, form factor, and cost.





KEY FEATURES

- 2nd order 16-bit Sigma-Delta modulator
- ±320 mV full scale differential input signal Range
- Up to 25 MHz external clock input for easier synchronization
- Up to 50 kHz bandwidth
- 86 dB typical SNR

Product table

- - 83 dB typical THD
 - 30 kV/µs typical common-mode transient immunity
 - 6 kV VPEAK highest allowable overvoltage (V_{IOTM})
 - 6 kV VPEAK maximum surge insulation voltage (V_{IDSM})
- temperature rangeSO-16 wide package

• 1.2 kV V_{PEAK} maximum working

• Flexible interface options: Low voltage differential signaling (LVDS) and single ended (TTL/CMOS) options

insulation voltage (V

Part number	Version	Input Range	Max. clock frequency	Resolution	SNR	Isolation	СМТІ	Package and packing
ISOSD61	TTL/CMOS	±320 mV		16-bit	86 dB	1.2 kV Viorm	30 kV/us	S016W tray
ISOSD61TR	TTL/CMOS							S016W tape and reel
ISOSD61L	LVDS		25 MHz		00 UD			S016W tray
ISOSD61LTR	LVDS							S016W tape and reel

MAIN APPLICATIONS











power

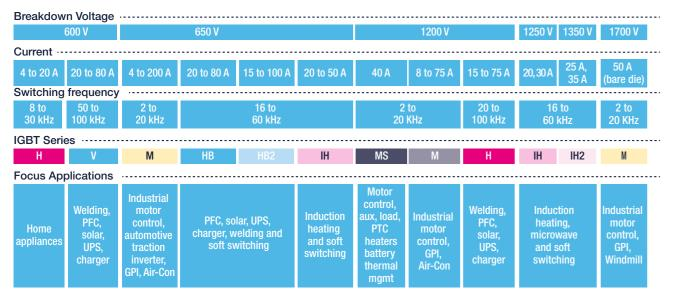


IGBTs

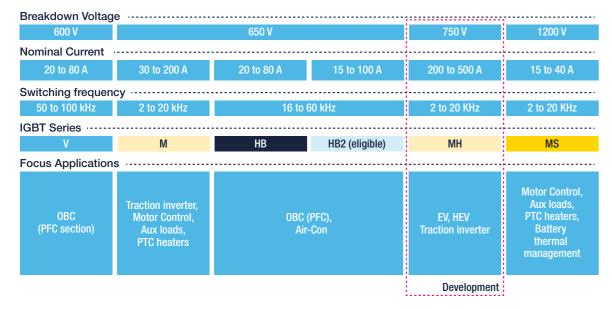
ST offers a comprehensive portfolio of IGBTs (insulated gate bipolar transistors) ranging from 600 to 1700 V in trench gate field-stop (TGFS) technologies.

Featuring an optimal trade-off between switching performance and on-state behavior (variant), ST IGBTs are suitable for industrial and automotive segments in applications such as general-purpose inverters, motor control, home appliances, HVAC, UPS/SMPS, welding equipment, induction heating, solar inverters, traction inverters, on-board chargers, and fast chargers.

Industrial



Automotive



H series

STG*H*

H* - 600 V family

- 3 µs of short-circuit capability
- Low saturation voltage
- Minimal collector turn-off
- Series optimized for home appliance applications

H - 1200 V family

- 5 µs of short-circuit capability @ starting
- T₁ = 150 °C
- Low turn-off losses
- Up to 100 kHz as switching frequency

HB series

STG*H*B

Low saturation voltage

- Minimal tail current turn-off
- Different diode option
- Optimum trade-off between conduction and switching losses
- · Low thermal resistance
- 4 leads package available · Very high robustness in final
- application
- Automotive eligible

MH series

STG*MH*

- Increased BV robustness and current density
- Low V_{CE(sat)} = 1.3 V (typ.) @ IC = 300A
- Integrated Kelvin and current sensing option
- Enhanced switching performances
- Dice top and back metallization suitable for high performance linking
- · High current and temperature fully tested
- · Rebuilt wafers for customized modules



M series

STG*M*

650 V family

T, = 150 °C

switching frequencies • Negligible current tail at

V series

STG*V60*F

turn-off

diode

device

HB2 series

STG*H*FB2

Automotive eligible

Optimized for high

Very low turn-off

switching losses

Soft and very fast

• AEC-Q101 gualified

- recovery antiparallel
- Up to 100 kHz in hard switching topologies

1200 V family

 10 µs of min short-circuit capability @ starting T, = 150 °C

• 6 µs of min short-circuit capability @ starting

• Very soft and fast recovery antiparallel diode

• Suitable for any inverter system up to 20 kHz

• Wide safe operating area (SOA)

AEC-Q101 gualified devices

- Freewheeling diode tailored for target application
- Suitable for any inverter system up to 20 kHz

IH/IH2 series

STG*IH*

· Very low saturation voltage

- Reduced gate charge
- Different diode option
- Optimum trade-off between
- conduction and switching losses
- Low thermal resistance
- 4 leads package available
- · High efficiency in final application

- 650 V IH family
- Very low V_{CE(sat)}: 1.5 V @ ICN
- Very low Eoff
- · Low drop forward voltage diode
- Designed for soft commutation application only
- 1250 V IH family 1350 V IH2 family
- Minimized tail current
- Very low drop freewheeling diode
- Tailored for single-switch topology

MS series

STG*MS*

- Designed for automotive application
- 8 µs of short-circuit withstanding time @ V_{CC}=800 V, V_{GE}=15 V,T_J-start=150 °C
- Maximum continuous operating junction temperature: T₁=175 °C

• Low V_{CE(sat)} = 1.95 V (typ.) @ IC = 40A







Induction heating

www.st.com/igbt

INTELLIGENT POWER MODULE - SLLIMM

The SLLIMM, small low-loss intelligent molded module, is the ST family of compact, high efficiency, dual-in-line intelligent power modules (IPM) with extra optional features. This family includes different solutions in terms of package (SMD, through hole, full molded, and DBC) and silicon technology (IGBT, MOSFET, and superjunction MOSFET). Optimally balancing conduction and switching energy with an outstanding robustness and EMI behavior makes the new products ideal to enhance the efficiency of compressors, pumps, fans, and any motor drives working up to 20 kHz in hard switching circuitries and for an application power range from 10 W to 7 KW.

KEY FEATURES

- Optimize driver and silicon for low EMI
- Lowest Rth value on the market for the DBC package versions
- Internal bootstrap diode
- Maximum junction temperature: 175 °C for IGBT and 150 °C for SJ-MOSFET
- Separate open emitter outputs
- NTC on board
- Integrated temperature sensor
- Comparator for fault protection
- Shutdown input/fault output

KEY BENEFITS

- Integrated and efficient
- Easy to drive through
- Higher robustness and reliability
- Plug'n play solution



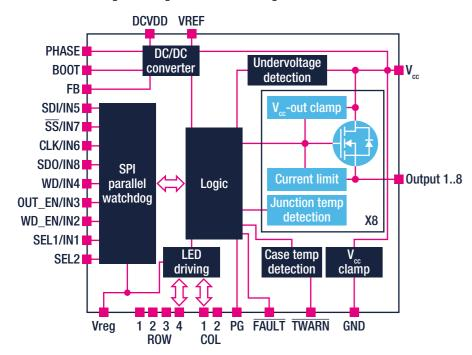
www.st.com/igbt



INTELLIGENT POWER SWITCHES

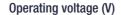
STMicroelectronics offers **intelligent power switches (IPS)** for low- and high-side configurations. ST IPS feature a supply voltage range from 6 to 60 V, overload and short-circuit protection, current limitation set for industrial applications, different diagnostic types, high-burst, surge and ESD immunity, very low power dissipation, and fast demagnetization of inductive loads.

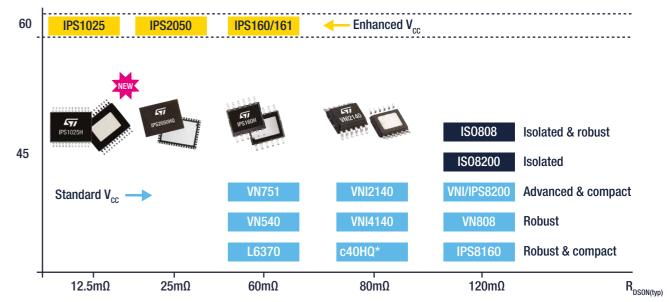
The devices are designed using ST latest technologies for state-of-the-art solutions in any application field.



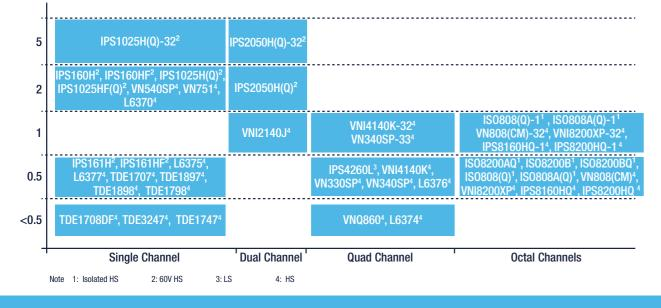


Industrial power switches-high-side Positioning by operating voltage and on-resistance





Output Current/Channel (A)



MAIN APPLICATIONS











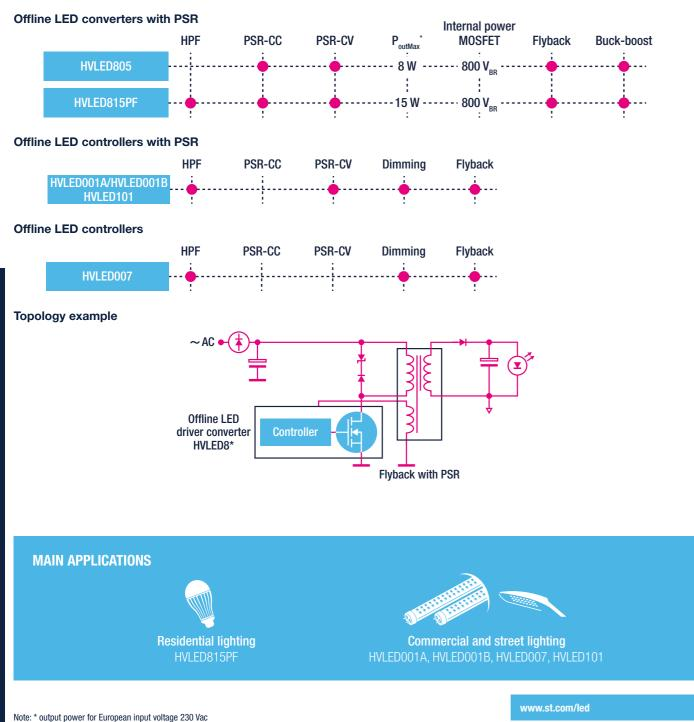
Lighting for building automation



LED DRIVERS

Offline LED drivers

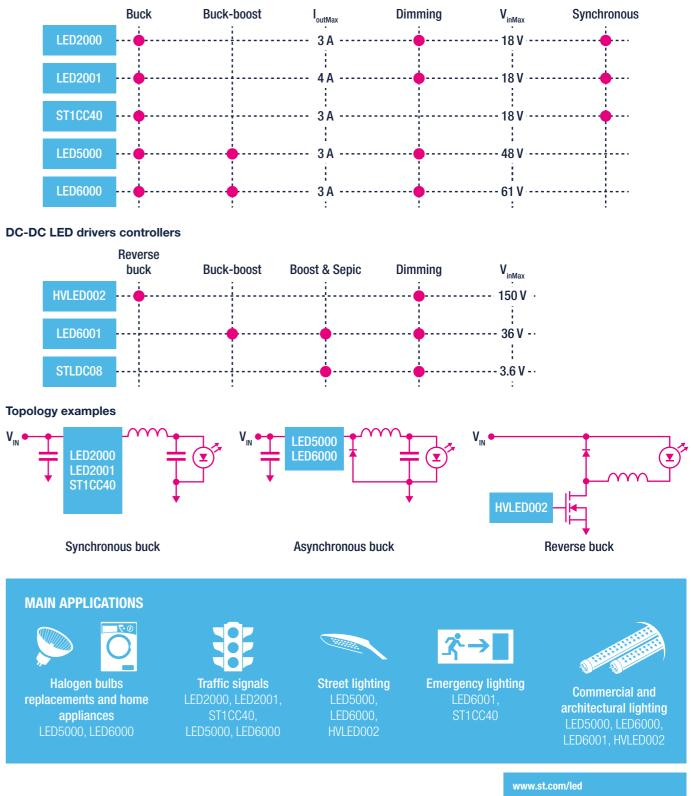
Dedicated LED drivers operating from the AC mains ensure highly accurate LED control to provide a high level of light quality and avoid flickering. By combining state-of-the-art low-voltage technology for the controller and extremely robust 800 V technology for the power MOSFET in the same package, HVLED8* converters (i.e., controller + MOSFET in the same package) feature an efficient, compact, and cost-effective solution to drive LEDs directly from the rectified mains. This family of converters works in constant-current/constant-voltage primary-side regulation (PSR-CC/CV). HVLED001A, HVLED001B, and HVLED101 controllers are also available for high power needs working in constant-voltage (PSR-CV) primary-side regulation; a dimming function is also available. For both families (HVLED converters and controllers), the primary-side regulation cuts billof-material costs, while also simplifying design and reducing the space occupied by LED control circuitry.

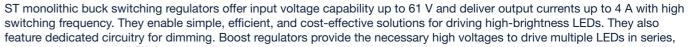


DC-DC LED drivers

switching frequency. They enable simple, efficient, and cost-effective solutions for driving high-brightness LEDs. They also feature dedicated circuitry for dimming. Boost regulators provide the necessary high voltages to drive multiple LEDs in series, guaranteeing accurate LED current matching.

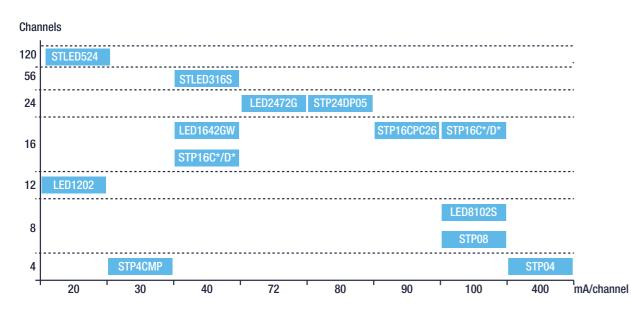
DC-DC LED drivers converters





LED array drivers

ST LED array drivers fully integrate all functions required to drive high-brightness LEDs. These devices allow constant-current control in a single-chip solution. The external parts are reduced to only one resistor that sets the preferred maximum current for all outputs. Devices also come with additional features such as high current, high precision, local and global LED brightness adjustment, thermal shutdown, error detection, and auto power-saving functionalities.



24 channel RGB (8x3) drivers

- Current gain control (LED2472G), constant current (STP24DP05)
- Error detection
- Autopower saving (LED2472G)

5x24 matrix drivers

- 20 mA/dot
- Adjustable luminance for each LED (dot)

MAIN APPLICATIONS

Traffic signals

STP24DP05, STP04

12/16 channel drivers

- Current gain control (LED1642GW), constant current (STP16C*/D*)
- Error detection (STP16C*/D*)
- Dot correction (LED1202)
- Autopower saving

Local dimming (LED1642GW, LED1202), global dimming (STP16C*/D*)

4/8 channel drivers Constant current

- Direct I/O (LED8102S)
- Error detection (STP08)
- Global dimming

Home appliances

LED8102S. STP16

STP08, LED1642GW,

16 digit, 56 LED matrix

- 40 mA current capability
- 16 key-scanning
- (8 x 2 matrix)
- · 3-wire serial bus interface

Smartphones /

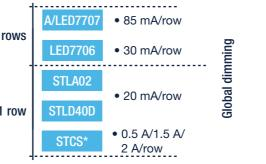
wearable

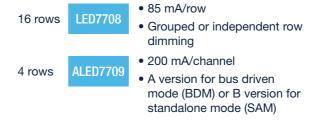


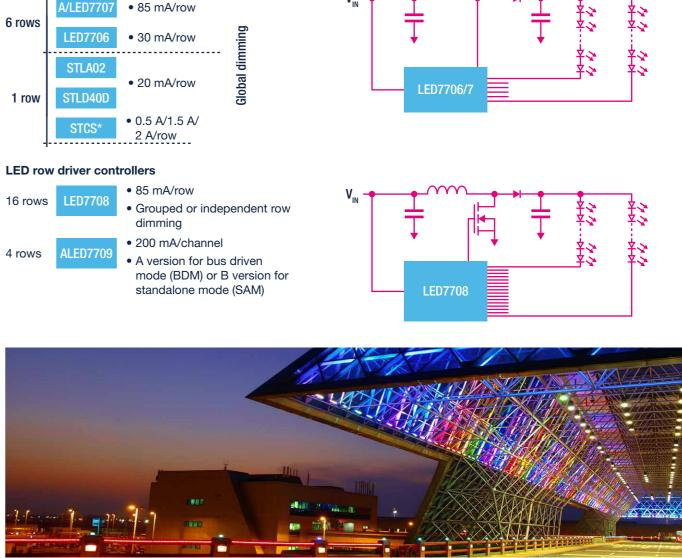
LED row drivers are essentially boost regulators that provide the necessary high voltages to drive multiple LEDs in series, guaranteeing accurate LED current matching.

ST offers both single- and multi-channel high-efficiency boost LED drivers featuring a wide dimming range, low noise, and small footprint. They also embed protection functions such as overvoltage and overcurrent protection, thermal shutdown, and LED-array protection.











Keyboard and accessories

Note: * is used as a wildcard character for related part number

Large panel signs

LED1642GW, LED2472G

STP24DP05, STP16,

STP08

www.st.com/led

Special lighting

STP04. LED1642GW

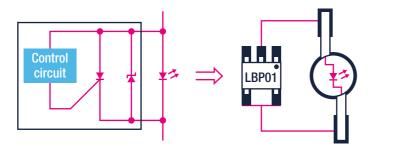
Note: * is used as a wildcard character for related part number



www.st.com/led

LED bypass protection

The LBP01 series of LED bypass protection devices are bypass switches that can be connected in parallel with 1 or 2 LEDs. In the event of an LED failure, this device shunts the current through other LEDs. It also provides overvoltage protection against surges as defined in IEC 61000-4-2 and IEC 61000-4-5



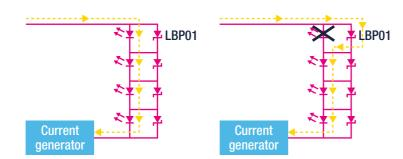
LBP01 get reliable your led application



- Keep LED strings on in case of LED open mode failure
- Reduced maintenance cost

MAIN APPLICATIONS

· Increase lifetime of the lighting system



LINEAR VOLTAGE REGULATORS

ST offers a complete portfolio of industry-standard high-performance regulators for both positive and negative outputs. Among our products, you can find the optimal combination of ultralow dropout voltage (from 50 to 220 mV for 100 mA to 3 A load current) and low quiescent current - for the highest efficiency design-(from 0.3 to 20 µA for 50 mA to 2 A) or dynamic performance for the best transient response, power supply ripple rejection (up to 92 dB at 1 kHz), and low noise (as low as 6.3 µVrms). This is coupled with a range of the smallest form factor packages for size-conscious applications, such as a 0.47 x 0.47 mm STSTAMP package.

5	STLQ015	LDK120/130	LD39015
	STLQ50	LD040L	LD59030
	ST/LDK715	LDK220/320	LD39020/30
	ST1L08	LDH40	ST730/2
	LD56100	LD56050	LD39050/ 100/49100
	LD56020	LDCL015	LD57100
	LDFM/LDF	LDLN015	LDQ40/LDL40
	LD59100	LDL112	LD39130S
	STLQ020	LDL212	LD39200
	LDLN025/30/50	LD59015	LD59150
	L5050	L5150	L5300
	L99VR01	L99VR02J	L4995

Ultra-low dropout

LD0

- · High efficiency in low-/medium-power applications
- · Best cost/performance trade-off
- Large offer for lout capability and
- packaging

Low quiescent current lq

- Extending battery life
- Suitable for space-constrained

MAIN APPLICATIONS





Tablets, smartphones, and wearables

Healthcare

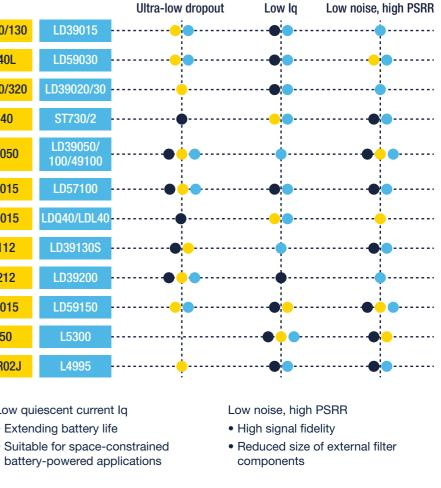




Emergency lighting



www.st.com/lbp01







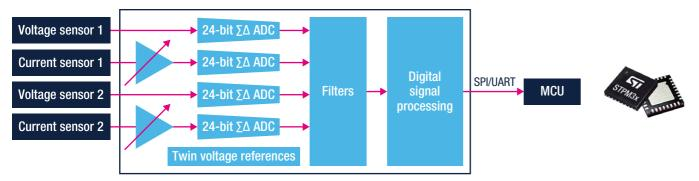
Automotive ADAS, ECU LD59150, LD040L, L5300, LD49100

www.st.com/linear-regulators

METERING ICs

STPM32, STPM33, and STPM34 are high accuracy AFE (analog front-end) for DC and AC energy measurement, offering high accuracy down to extremely low current typical of home appliances in standby. A full set of on-board features provides high system integration and enables on-chip power quality monitoring, reducing smart-meter cost of ownership, and contributing to a fast and easy design to dramatically reduce manufacturing time and cost.

STPM34: 4 independent channels block diagram

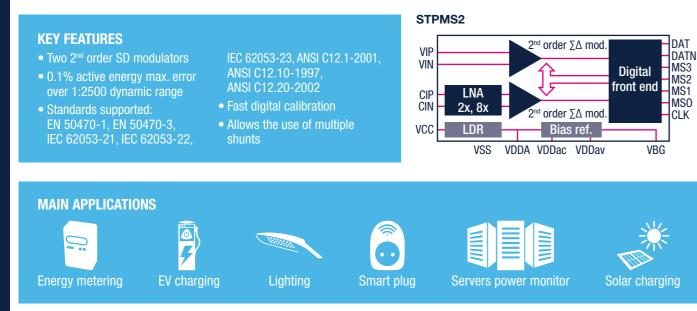


KEY FEATURES

- Up to 4 independent 24 bits 2^{nd} order $\sum \Delta$ Applicable to class 0.2 meters ADC with PGA integrated DSP for "turnkey energy parameters calculations
- Built-in twin independently temperature compensated voltage references
- Double LED output programmable for active and reactive energy pulses
- < 0.1% active power accuracy over a
- dynamic range of 5000:1 • 3.6 kHz bandwidth
- Very fast single point calibration • AC and DC measurement
- Multiple sensors support: Shunt. current transformer, Rogowsky coils
- Multiple host interfaces 5 and 3 wires SPI. UART
- I, V bit stream available to host controller for customer own processing
- Case removal and neutral Anti-tamper
- Exceeds 50-60 Hz EN 50470-x. IEC 62053-2x. ANSI12.2x

STPMS2

The STPMS2, also called smart-sensor, is a dual SD modulator with embedded PGA. In combination with a microcontroller that embeds DFSDM filters, it allows you to position the A/D conversion (STPMS2) very close to the current transducers, therefore minimizing noise capture from the analog tracks. Once converted, the SD streaming of voltage and current are multiplexed and transferred through a single-wire data line to the MCU.



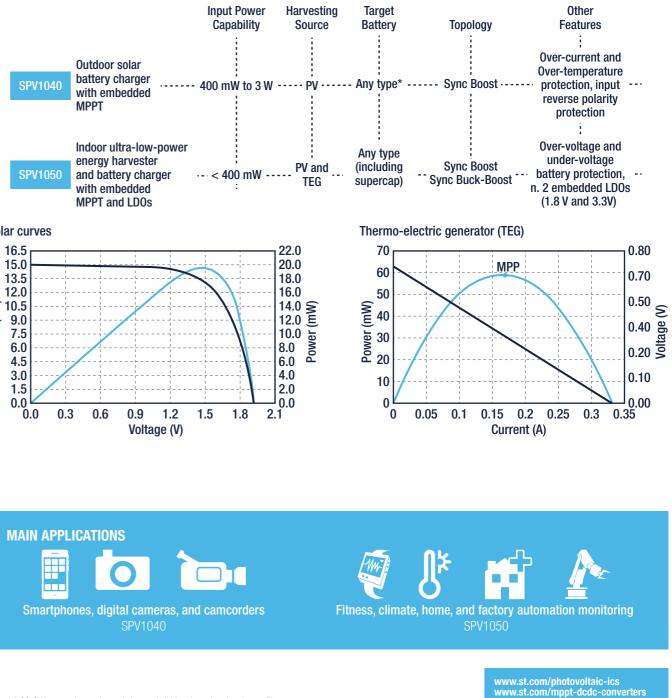
PHOTOVOLTAIC ICs

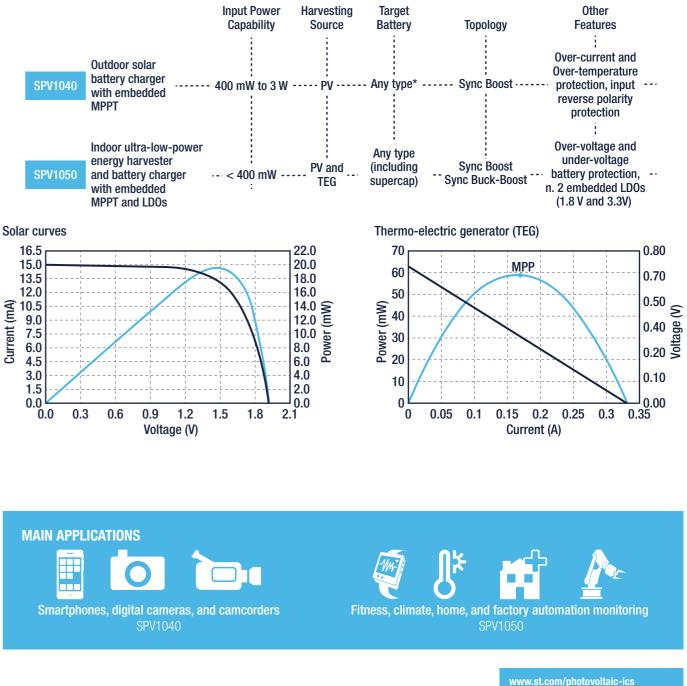
DC-DC converters with embedded MPPT algorithm

The maximum power point tracking (MPPT) algorithm maximizes the power output by photovoltaic panels according to temperature and solar irradiation conditions.

The SPV1040 is a monolithic DC-DC synchronous boost converter able to harvest the energy generated by even a single solar cell characterized by a very low output voltage. It is especially designed to work in outdoor environments with loads up to about 3 W.

The SPV1050 is an ultra-low-power battery charger and energy harvester (from photovoltaic cells or thermo-electric generators) that guarantees a very fast charge of supercapacitors and any type of battery, including thin-film solid-state batteries. It is specifically designed to work in indoor environments or with very small thermal gradients with loads up to about 350 mW.





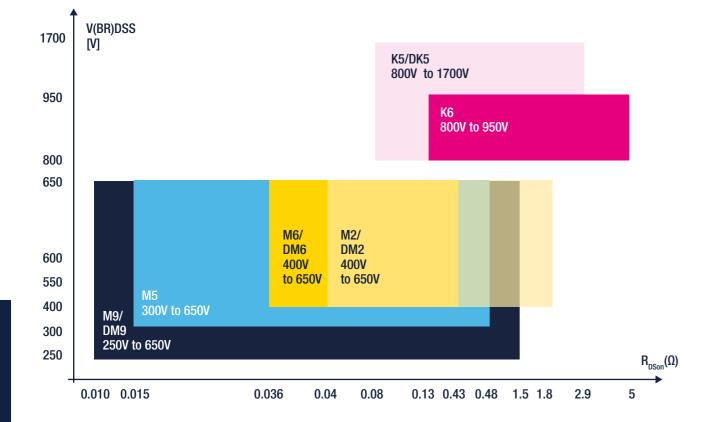
Note: * A CC-CV battery charger is needed to apply lithium batteries charging profile

POWER MOSFETs

High-voltage power MOSFETs

The ST HV power MOSFETs portfolio offers a broad range of breakdown voltages from 250 to 1700 V with low gate charge and low on-resistance, combined with state-of-the-art packaging. The **MDmesh** high-voltage MOSFET technology has enhanced power-handling capability, resulting in high-efficiency solutions. Supporting applications for a wide voltage range, such as switch mode power supplies, lighting, DC-DC converters, motor control, and automotive applications, ST has the right power MOSFET for your design.







M9 series

ST*N*M9

- Best figure of Merit
- (R_{DS(on)} x Qg) on the market Industry's best
- $\rm R_{\rm DS(on)}$ for 650 V voltage range
- Lowest Qq
- Higher reverse diode dv/dt and MOSFET dv/dt ruggedness

M2/M2-EP series

ST*N*M2-EP ST*N*M2

- Extremely low Qg
- Optimized for light load conditions
- Tailored for high-frequency applications (M2-EP)
- Suited for hard switching and ZVS/LLC topologies

K5 and K6 series

ST*N*K5/6

- Very low R_{DS(on)}
- Small Qg and capacitance
- Small packages
- Suited for hard switching topologies

M5 series

ST*N*M5

- Very low R_{DS(on)}
- High switching speed
- · Suited for hard switching topologies

DM9 series

ST*N*DM9

- Best figure of Merit (R_{DS(on)} x Qg) on the market
- Improved intrinsic diode reverse recovery time (trr)
- Higher dv/dt and di/dt capability
- Optimized body diode recovery phase and softness

DK5 series

ST*N*DK5

- Lowest trr @ very high voltage BVDSS
- High dV/dt capability
- Targeting high power 3-phases industrial equipment

MAIN APPLICATIONS







Solar inverters, EV charging stations, energy storage systems and UPS K5, M5, DM2, DM6, DK5

Note: * is used as a wildcard character for related part number

96

M6 series

ST*N*M6

- Lower R_{DS(on)} x area vs previous generation
- Extremely low gate charge (Qg)
- Optimized capacitances profile for better efficiency @ light load
- Optimized threshold voltage (VTH) and gate resistance (RG) values for soft switching

DM6/DM2 series

ST*N*DM6



- Improved trr of intrinsic diode
- High dV/dt capability
- Suited for ZVS/LLC topologies



Welding, residential, commercial, and street lighting



Server/Telecoms M9. M5. M6. M2. DM9 DM6, DM2

www.st.com/mosfet

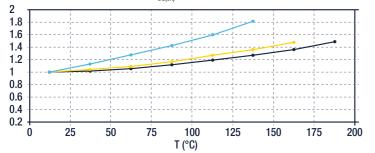
SiC MOSFETs

Based on the advanced and innovative properties of wide-bandgap materials, ST silicon carbide (SiC) MOSFETs feature very low R_{DS(on)} per area for the 650 V/1200 V Gen2 and the new Gen3 product families, combined with excellent switching performance, translating into more efficient and compact designs.

ST is among the first companies to produce high-voltage SiC MOSFETs. These new families feature the industry's highest temperature rating of 200 °C for improved thermal design of power electronics systems.

Compared to silicon MOSFETs, SiC MOSFETs also feature significantly reduced switching losses and minimal variation with the temperature. These features render the device perfectly suitable for high-efficiency and high-power-density applications.

ST's SiC Mosfet 650 V - Normalized R_{DS(on)} vs Temperature





Si

Sic MOSFETS, the real break	through in high voltage swi	tching			
SCT*N120G3AG SCT*N120G2	SCT*N65G2 SCT*N170 SC	T**65G3AG	SCTWTON128		
 VBR = 1700 V (SCT*N170), 1200 V (SCT*N1203AG), 1200 V (SCT*N120G2), 650 V (SCT*N65G2), 650 V (SCT**65G3AG) Low power losses at high temperature High operating temperature capability (200 °C) 	 Body diode with no rootses Low power losses at temperatures Easy to drive Low gate charge (SO 	t high	HiP247 L SURFACE MO RANGE ACEPACK ^M SMIT		3x8
MAIN APPLICATIONS	HEVs / EVs raction inverter, OBC, DC-DC)	Charging stati		data center r supply	So
Noto: * is used as a wildcard character for relat	ad part number			www.st.com/sic	mos

SIC MOSFETS MAIN BENEFITS

- Smaller form factor and higher power density
- Reduced size/cost of passive components
- Higher system efficiency
- Reduced cooling requirements and heatsink

THROUGH-HOLE EXTENDED PACKAGE RANGE



HiP247-4L

IDED PACKAGE



8x8

available upon customer request











Small motor control and USB battery chargers

MAIN APPLICATIONS





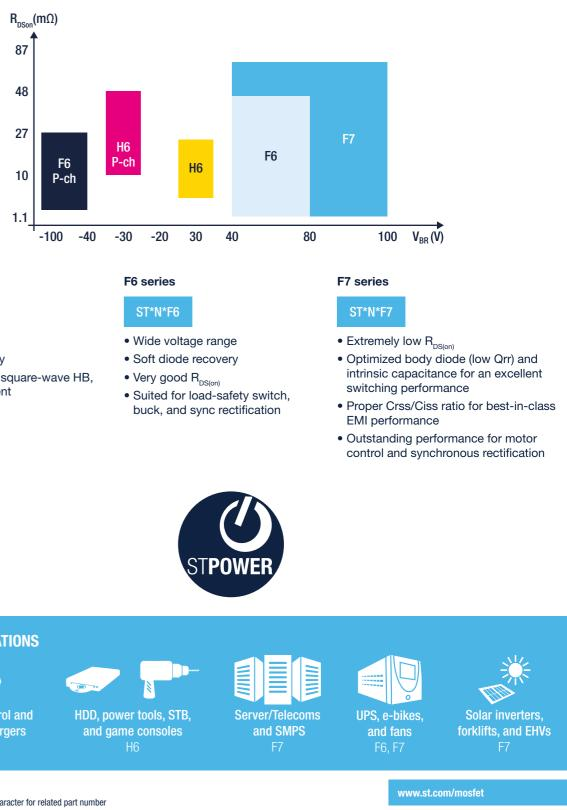
Note: * is used as a wildcard character for related part number

Note: * is used as a wildcard character for related part number



ST LV power MOSFET portfolio offers a broad range of breakdown voltages from -100 V to 100 V, with low gate charge and low on-resistance, combined with state-of-the-art packaging.

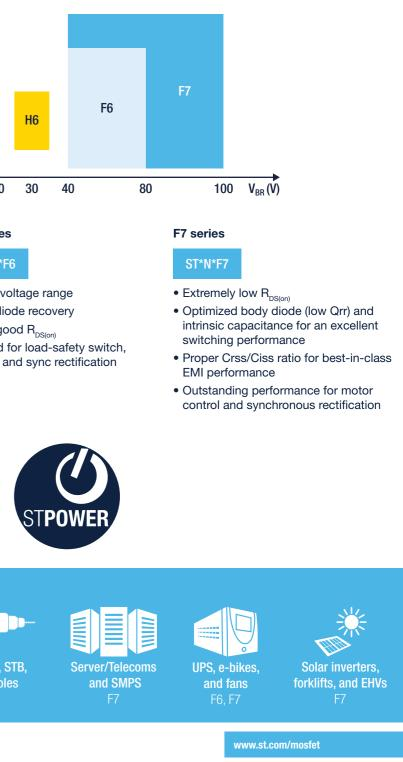
ST STripFET low-voltage MOSFETs support a wide voltage range for synchronous rectification, UPS, motor control, SMPS, power-over-Ethernet (PoE), inverter, automotive, and other applications in a wide range of miniature and high-power packages: DPAK, D2PAK, SOT-223, TO-220, TO-220FP, TO-247, PowerFLAT (5 x 6)/(3.3 x 3.3)/(2 x 2), SO-8 and SOT23-6L.



H6 series

ST*N*H6

- Very good R_{DS(op)}
- Soft diode recovery
- Suited for OR-ing, square-wave HB, battery management



POWER MODULE – ACEPACK PACKAGES OPTIONS

ST ACEPACK power modules come with several topologies that address industrial applications such as motor drives, solar inverters, charging stations, UPS, welding tools, and power converter solutions, while they are also suitable for electric vehicle power applications like on-board chargers (OBC), electric traction drives, and power converter solutions.


These highly reliable and compact power modules feature an embedded NTC thermistor and offer the best compromise between conduction and switching losses, maximizing the efficiency of any converter system in hard-switching circuitries for an application range from few kW to hundreds of kW. For flexible and stable mounting. PressFIT and additional soldered pin options are provided. These power modules implement power semiconductor switches based on ST state-of-the-art SiC MOSFET and IGBT technologies.

ACEPACK 1	ACEPACK 2
Up to 15 kW	Up to 30 kW

ACEPACK DRIVE 120 kW to 300 kW



ACEPACK DMT-32 up to 22 kW



KEY FEATURES

- Very low stray inductance
- 2.5 KVrms electrical isolation
- Pin out flexibility • Custom configurations
- Optimized thermal behavior • Different DBC options
- (AI203-AIN)
- Press-fit and solder pin options

KEY FEATURES

- AMB substrate for enhanced thermal dissipation • 3 different bus bar
- configuration options
- Extremely low energies
- Direct cooled Cu base plate with pin fins

KEY FEATURES

- Designed for automotive
- applications Different DBC options (AI203-AIN)

• 2.5 kV insulation voltage

• Integrated NTC temperature

• SiC MOSFET, rectifiers

CONFIGURATIONS

CONFIGURATIONS

• Three level t-type

CONFIGURATIONS

• Six-pack

• Customized configurations

• CIB

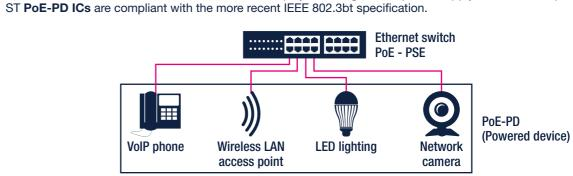
• Six-pack

• Four Pack

• Half brige

Boost

- Customized configurations



PoE-PD devices

PM8803

- IEEE 802.3at PD interface
- PWM current mode controller with double gate driver

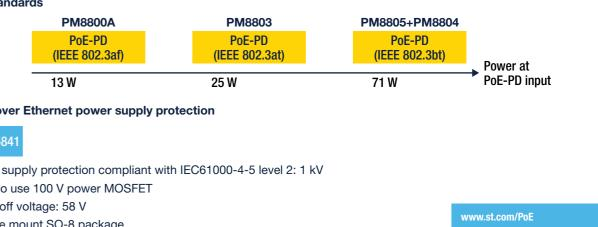
POWER OVER ETHERNET ICs

- Integrated 100 V, 0.45 W, 1 A hot-swap MOSFET
- Supports flyback, forward active clamp, and flyback with synchronous rectification topologies

PM8804

- PWM current mode controller
- Double gate driver
- Support isolated active Forward converter
- Input voltage up to 75 VDC
- Embedded start-up (20 mA)
- Slope compensation
- Programmable fixed frequency (up to 1 MHz)

Main standards



Power over Ethernet power supply protection

PEP01-5841

- Power supply protection compliant with IEC61000-4-5 level 2: 1 kV
- Allow to use 100 V power MOSFET
- Stand off voltage: 58 V
- Surface mount SO-8 package

- PM8800A • IEEE 802.3af PD interface
 - Integrated 100 V, 0.5 W, 800 mA hot-swap MOSFET
 - · Supports both isolated and non-isolated topologies
 - PM8805
 - IEEE 802.3bt PoE-PD interface
 - System in Package
 - · Dual active bridges HotSwap MOSFET

 - performances
 - 100 W capability

- Four Pack
- Six-pack

Power over Ethernet (PoE) is a widely adopted technology used to transfer both data and electrical power over an RJ-45 cable. ST offers solutions for PoE applications on the powered devices (PD) side that integrate a standard power over Ethernet (PoE) interface and a current mode PWM controller to simplify the design of the power supply sections of all powered devices.

PWM current mode controller

• Compact package (10 times smaller than discrete BOM) with high thermal

PROTECTION DEVICES

Package

TVS

D2PAK 10.2 x 15.4

R6 8.85 x 8.85

SMC 5.9 x 8.0

SMB 3.6 x 5.4

D0-15 6.4 x 3.2

SMA 2.6 x 5.2

2.0 x 2.0

1.8 x 2.0

1.6 x 1.0

1.0 x 0.6

OFN

S0T882T

DO-201 9.5 x 5.3

The **TVS transient voltage suppressor** is an avalanche diode designed to clamp over-voltages and dissipate high transient energy. TVS are power devices to protect applications against electrical over-stress (EOS), specifically against surge events as defined by IEC 61000-4-5.

SM6T(Y)

SMBJ

BZW06

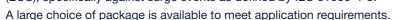
P6KE

SMA6.

600 W

ESDA20P50

1200 W



.

SMAJ

400 W

ESDA7P60 ESDA8P80 ESDA15P60

ESDA17P20

1100 W

Discrete

200 W

ESDA9P25

ESDA8P30

300 W 700 W

• 500A 8/20µs (IEC61000-4-5)

BZW04



LDP01Y

BZW50

SM50T(Y)

SMC50J

5 kW

ESDA17P100

.

.

ESD protection

Driven by market needs, ST ESD protection devices are available as single line devices for flexibility and multi-line arrays for integration in compact applications. All these devices are rated according to IEC 61000-4-2 and specific requirements, such as low capacitance and bandwidth for high speed lines.

A large choice of packages is available to meet application requirements.

Power delivery protections

Ultimate TVS protection for USB fast-charging ports

ESDAxxP

Strong and thin protection, the ESDAxxP series helps to stop damages due to the surge events

KEY FEATURES AND BENEFITS

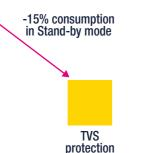
- 5 to 22 V
- High 8/20 µs surge 25 to 160 A peak pulse
- 4 small, thin packages:
- QFN (2.0 x 1.8 mm)
- QFN (2.0 x 2.0 mm)

- Saves PCB real-estate
- MAIN APPLICATIONS





- protection capability from
- ST1610x (1.6 x 1.0 mm)
- S0D882T (1.0 x 0.6 mm)
- High-power, miniature



1.5KE

SM15T(Y)

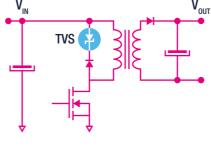
SMCĴ

1.5 kW

ESDA17P50 ESDA13P70 ESDA7P120

1300 W

ESDA25P35





metering





www.st.com/eos8-20-protection

102

TVS Transil series against repetitive overvoltage in high temperature conditions TVS

- Clamping voltage characteristics defined at 25 °C, 85 °C and 125 °C
- Stand-off voltage range: from 85 to 188 V
- Low leakage current: 0.2 µA at 25 °C
- Maximum operating junction temperatures:
- SMB and SMC: 150 °C
- DO-15 and DO-201: 175^°C





STIEC

SM30T(Y)

SMC30J

3 kW

ESDA22P150

ESDA24P140


1400 W



Α 140

120

100







4500 W 4800 W Power

10/1000 µs

Power

MOSFET protection with TVS

• Highest peak pulse current in the market

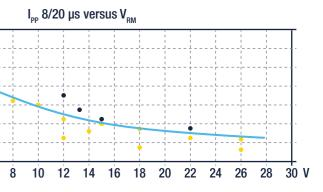
Line capacitance



Peak pulse current performance

ES

E

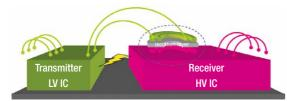


9 - 27 W	15 - 45 W	20 V - 100 W				
ESDAXLC5-1U2	ESDAXLC5-1U2	ESDAXLC5-1U2				
ESDARF02-1BU2CK	ESDARF02-1BU2CK	ESDARF02-1BU2CK				
ESDALC14-1BF4	ESDZV18-1BF4	ESDZV201-1BF4 ESDL20-1BF4				
ESDA14V2L	ESDA25L	ESDA25L				
ESDA13P70-1U1M ESDA15P60-1U1M SMAJ10A	ESDA17P20-1F2 ESDA17P50-1U1M ESDA17P100-1U2M SMAJ18A	ESDA22P150-1U3M ESDA24P140-1U3M ESDA25P35-1U1M SMAJ22A				
TCPP01-M12						
TCPP02-M18						
TCPP03-M20						
	ESDAXLC5-1U2 ESDARF02-1BU2CK ESDALC14-1BF4 ESDA14V2L ESDA13P70-1U1M ESDA15P60-1U1M SMAJ10A TCPP01-M12 TCPP02-M18	ESDAXLC5-1U2ESDAXLC5-1U2ESDARF02-1BU2CKESDARF02-1BU2CKESDALC14-1BF4ESDZV18-1BF4ESDA14V2LESDA25LESDA13P70-1U1M ESDA15P60-1U1M SMAJ10AESDA17P20-1F2 ESDA17P50-1U1M ESDA17P100-1U2M SMAJ18ATCPP01-M12 TCPP02-M18TCPP02-M18				

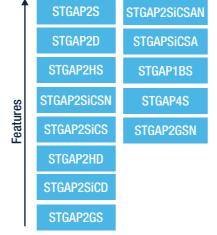
www.st.com/esd-protection

STDRIVE AND STGAP GATE DRIVERS

ST **power MOSFETs and IGBTs gate drivers** include integrated high-voltage half-bridge, single and multiple low-voltage gate drivers. Robustness and reliability, system integration and flexibility. The STGAP series of isolated gate drivers provides galvanic isolation between the input section, which connects to the control part of the system and the MOSFET or IGBT being driven.







Galvanically-isolated single and dual gate drivers

- Up to 6 kV isolation
- High voltage rail up to 1.7 kV
- Up to 5 A source/sink driver current capability
- 2 Level turn-off (STGAP1B)
- Miller clamp, negative gate supply
- Optimized for SiC and for GaN HEMT (STGAP2GSN, STGAP2GS) MOSFET driving (STGAP2SiCS)

STDRIVEG600 - high voltage half-bridge gate driver for GaN transistors

- dV/dt immunity ±200 V/ns
- Driver current capability:
- 1.3/2.4 A source/sink typ @ 25 °C, 6 V
- 5.5/6 A source/sink typ @ 25 °C, 15 V
- Separated turn on and turn off gate driver pins
- 45 ns propagation delay with tight matching
- 3.3 V, 5 V TTL/CMOS inputs with hysteresis
- Interlocking function
- UVLO on low-side and high-side sections

www.st.com/stdrive



600 V gate drivers Half bridge

- 4 A source/sink driver high current capability (L6491)
- Integrated bootstrap diode
- Adjustable deadtime (L6494L)
- Comparator, op amp integrated, smart SD, interlocking, and program. DT (L6390)
- Extended temperature range (A version)

3-Phase

- Best In Class for propagation delay 85 ns
- 200 mA/350 mA sink / source driver current capability
- Integrated bootstrap diode



Low side gate drivers

• 2 level turn-off (TD35*)

• Pulse transf/opto input (TD35*)


• Dual independent low side driver

• 4 A source/sink driver high current

• Miller clamp (TD35*)

capability (PM8834)

(PM8834)



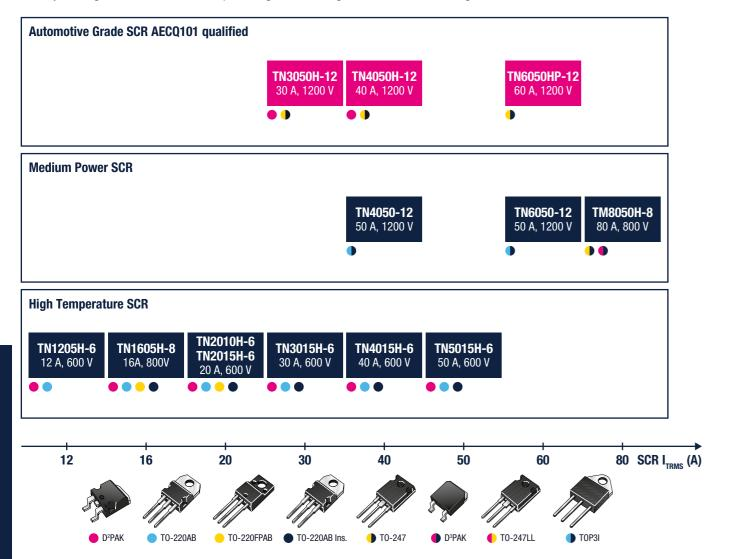


THYRISTORS

Available in through-hole and surface-mount packages, ST **high-temperature silicon controlled rectifiers SCR** provide designers with more headroom for heatsink reduction or more compactness. In addition, the voltage surge immunity is fully specified at 150 °C, ensuring designs are precise and secure. These 12 - 80 A SCRs are ideal for use in charging stations, solid-state relays, inrush current limiters, motor starters, SMPS, UPS, and renewable-energy junction boxes. The 1200 V automotive-grade thyristor makes AC-DC converters safe by limiting the inrush current and providing insulation against AC line over-voltages.



1200 V high temperature SCRs are now available in Surface Mount packages with top-cooled capability. In discrete package with HU3PAK or in module integration with ACEPACK SMIT package, these products are suitable in all bridge or bridgeless AC-DC converter topologies, where compactness and thermal performances are optimized. Thanks to 150 °C maximum junction temperature, the **1200 V high temperature SCRs** are suitable for industrial and automotive applications in harsh environments.







Optimized for industrial, building and residential appliances and based on ST new high temperature technology, our 800 V **8H Triacs** can work at 150 °C without compromise. Enabling designers to maximize current density or reduce the heatsink size by up to 50%, these triacs are the right choice to run in very hot, confined environments and improve the reliability of systems such as light control, compact heaters, starters, or solid-state relays.

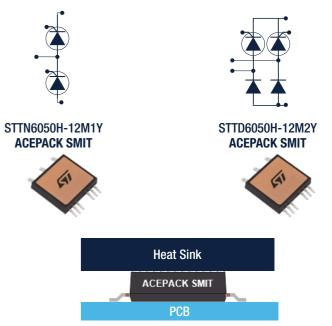
		Paci	kage											
Part number	T0-220AB	T0-220AB Ins.	D ² PAK	TOP3 Ins	I _T (RMS) A max	T _j °C max	V _{DRM} /V _{RRM} V max	I _{er} mA max	I _{тsm} A max	dV/dt V/µs @ 150 °C min	(dl/dt)c A/ms @ 10 V/μs, @ 150 °C min			
T835H-8	Т	I	G		8				80		8			
T1235H-8	Т	Т	G		12				120		12			
T1635H-8	Т	Т	G		16	150	150 8	150 800	150 800	000	300 35	160	- 2000	16
T2035H-8	Т		G		20					800		200		20
T3035H-8	Т	I	G		30					270		25		
T5035H-8				PI	50				500		40			

MAIN APPLICATIONS





106







USB TYPE-C® AND POWER DELIVERY CONTROLLERS

With an extensive technology and IPs portfolio, ST provide a range of **USB-IF certified solutions for USB Type-C and power delivery** to support implementations in a variety of sink, source, and dual role devices. From USB Type-C interfaces and PD controllers to authentication, ST complements the portfolio with power management ICs, full range of **protection** for data, and power line protection. ST solutions range from **Type-C port interface ICs** to **USB PD controllers** and offer wide flexibility with hard wired and MCUs to fit different use cases and all power ratings.



Standalone solutions

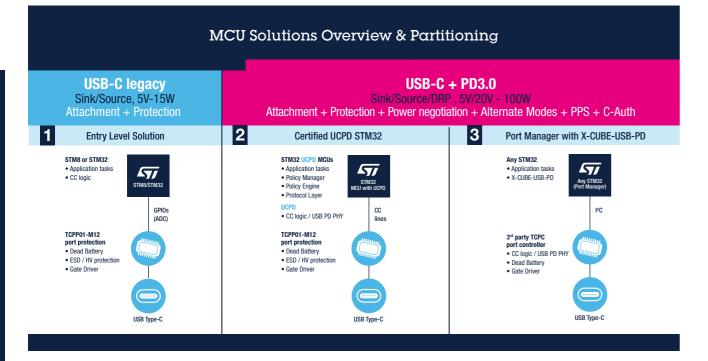
STUSB controllers cover power path applications with optimized partitioning from USB Type-C[®] interface for 15 W device to power delivery PHY and BMC driver IC companion chip of STM32-based solutions to standalone full hardware USB PD controller optimized for AC adapters up to 100 W.

MCU-based solutions

Our STM32 solutions help you manage the complexity of implementing USB Type-C[®] and power delivery technology to ensure that your embedded application supports the latest use cases. The ST ecosystem for USB Type-C reduces the acquisition cost of a technology that requires multiple areas of expertise, such as connectivity, power management, data communication, and authentication.

Combining middleware, configuration, and debugging tools, as well as hardware development platforms, our MCU-based solutions are specifically designed to address this challenge and offer high flexibility to implement USB Type-C and power delivery (PD).

A companion Type-C Port Protection device **TCPP01-M12** is proposed for advanced protection of the USB-C connector line in sink applications, such as CC and Vbus line. For source applications like power adapters, **TCPP02-M18** is recommended (mass-production Q4-2020). For dual role Port applications (DRP), **TCPP03-M20** is recommended.



STM32 USB PD3.0 controllers

Introduced in December 2017, **STM32G0** is the world's 1st standard USB PD 3.0 microcontroller with a UCPD interface (UCPD stands for USB Type-C and power delivery).

This new IP, available in **STM32G0/G4/L5 series**, allows development of USB-C sink, source, and dual role devices in a wide range of embedded applications.

UCPD-enabled STM32G0/G4/L5 provides a high flexibility to migrate embedded applications to USB-C and power delivery technology, while managing other application environments thanks to the versatile feature set and peripherals available in a traditional MCU. UCPD is certified PD3.0 and supports all new features such as C-Authentication and programming power supply (PPS).

https://www.st.com/content/st_com/en/stm32-usb-c.html

STM32G081 block diagram

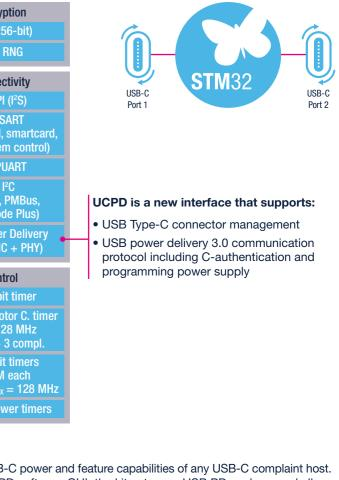
	Arm [®] Cortex [®] -M0+ CPU Up to 64 MHz	Encry	
System	Nested vector interrupt Controller (NVIC)	True	
Power supply	SW debug	Connec	
POR/PDR/PVD/BOR	Memory Protection Unit	2x SPI	
Xtal oscillator 2 kHz + 1 to 64 MHz	AHB-Lite bus matrix	4x US (2x with LIN,	
ternal RC oscillators	APB bus	IrDA, moder	
32 kHz (±5%) + 16 MHz (±1%)	Up to 128-Kbyte	1x LPL	
PLL + Prescaler	Flash memory	2x I (SMBus,	
Clock control	Up to 36-Kbyte SRAM	Fast Mo	
RTC/AWU	20-byte backup registers	USB Power (incl. BMC	
Systick timer	Boot ROM		
2x watchdogs ependent and window)	7-channel DMA	Cont 1x 32-bi	
60 I/Os on 64 pins	Analog	1x 16-bit Mo	
clic redundancy check	Temp. sensor	f _{MAX} = 12 4 PWM +	
(CRC)	1x 12-bit ADC SAR 16-channels/2.5 MSPS	5x 16-bit 2 PWM	
	1x 12-bit DAC 2ch	one with f _{MAX}	
	2x comparators	2x Low-pov	

STM32G0 USB-C ecosystem: for short time-to-market

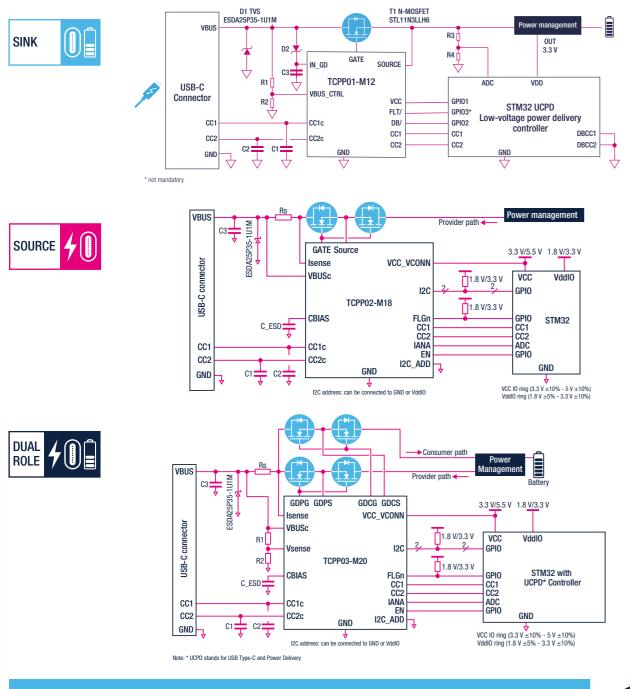
Our STM32G071B-DISCO kit enables discovery and display of USB-C power and feature capabilities of any USB-C complaint host. Associated with our professional-grade STM32CubeMonitor-UCPD software GUI, the kit acts as a USB PD analyzer and allows customers to debug, configure, and inject USB PD3.0 packets in a single click while monitoring Vbus voltage and Ibus current between two USB-C devices.

Our well-known STM32 configurator STM32CubeMx supports easy setting of UCPD. An STM32G081B-eval evaluation board is proposed with two USB-C ports offering 45 W of power with different profiles.





STM32 USB power delivery controller-based solutions



KEY FEATURES

- USB-C power delivery standard 3.1, standard power range (SPR) up to 100 W
- USB-IF certified on X-NUCLEO
- Embedded gate drivers for N-MOSFET on consumer and provider paths
- 24 V tolerant on VBUS and CC
- Integrated discharge on VBUS and

VCONN

- Overvoltage protection on CC lines against short-to-VBUS
- VBUS current sense analog output through amplifier
- 100 mW OCP and 6 V OVP on VCONN
- Integrated "dead battery"
- Over temperature protection (150 °C typ.)


- I2C communication with two I2C addresses available
- IEC 61000-4-2 level 4 on CC1 and CC2 pins:
- ±8 kV contact discharge
- ±15 kV air discharge ECOPACK2, and RoHS compliant UL94, V0 molding compound
- · Cost-effective solutions for driving USB-C PD when the application uses a microcontroller.





STUSB family of standalone (auto-run) USB-C and power delivery controllers

Being designed with ST 20 V process technology, the STUSB family is natively compliant with USB PD electrical requirements. STUSB controller ICs are certified and integrate the mandatory protection and application features for autonomous port management, without the need for external circuitry. STUSB controllers are optimized for power path applications ranging from 15 to 100 W, on both SINK and SOURCE sides. Being hardwired, STUSB controllers are fast and predictive to guarantee safety and interoperability, while increasing port robustness and minimizing power consumption. Implementation is fast and easy and requires no deep knowledge of the USB PD standard or advanced software skills. Standalone controllers are powered from VBUS to minimize BOM cost and can fully operate without external MCU support. For more flexibility, an MCU can optionally change main power parameters or read port status with a light software layer.



STUSB47xx

- USB PD SOURCE
- Up to 5 programmable PDOs
- Full hardware solution no software
- Internal and/or external VBUS
- Discharge path
- Very low power consumption · E-marked cable identification
- (for >3 A support)
- Over-temperature protection

STUSB1700

- USB-C 5 V SOURCE
- High voltage protections
- GPIO-controlled current profile (power sharing, thermal protection)
- VBUS powered (no LDO needed)
- AEC-Q100 available

STUSB1602

- USB PD SOURCE/SINK/DUAL ROLE
- Perfect MCU companion chip ensuring port protection, power path monitoring and management, role advertisement and detection, PD PHY communication
- Ready-to-use software frameworks for fast prototyping of most common application scenario such as: basic source, sink, DRP, dual port, but also more complex use cases, which include optional features of PD3.0, vendor defined, battery, or extended messages.
- MCU supported:

- - **STUSB1600**
 - USB-C 5 V SOURCE/SINK/DUAL ROLE
 - High voltage protections
 - Integrated VBUS discharge
 - · Dead battery support Optional interface to MCU (I²C + IRQ)

110

STUSB controllers: Main common functions

- Manage the type-C port connection
- Enable the power path (VBUS)
- Negotiate power capabilities
- Interact with the power management unit
- Monitor the power path
- Protect the port and manage re-start on fault
- Report majors events to the MCU (optional)

- STSW-STUSB010: STM32F072
- STSW-STUSB012: STM32F446
- STSW-STUSB014: STM32G474
- STSW-STUSB015: STM32L4R5

STUSB4500

- USB PD SINK
- Dead battery support
- VBUS powered (ZERO power on VBAT)
- Input over voltage protection
- QFN and CSP package available
- SOURCE power profile reporting
- STSW-STUSB002: GUI
- STSW-STUSB003: optional open source software drivers for dynamic power management
- Mini-dongle: EVAL-SCS001V1

STUSB4500L

- USB-C 5 V SINK
- · Dead battery support
- VBUS powered (ZERO power on VBAT)
- Input over voltage protection
- SOURCE power budget reporting
- QFN and CSP package available
- Mini-dongle: EVAL-SCS002V1

www.st.com/usb-type-C

At STMicroelectronics we create technology that starts with You



Order code: BR2309PMGUIDE

For more information on ST products and solutions, visit www.st.com

affiliates in the EU and/or elsewhere. In particular, ST and the ST logo are registered and/or unregistered trademarks of STMicroelectronics International NV or affiliates in the EU and/or elsewhere. In particular, ST and the ST logo are Registered in the US Patent and frademark Office. For additional information about ST trademarks, please refer to www.st.com/trademarks. All other product or service names are the property of their respective owners

